

Coronavirus disease (COVID-19)

Situation Report – 177

Data as received by WHO from national authorities by 10:00 CEST, 15 July 2020

Highlights

WHO is supporting ongoing vaccination efforts during the COVID-19 pandemic by providing knowledge and assistance to immunization programmes worldwide and helping countries as they balance the threat of COVID-19 with the threat of vaccine-preventable disease outbreaks and related-deaths.

Since the first confirmed case of COVID-19 in Somalia, WHO and key international partners have upgraded the country's diagnostic capacity. WHO continues to provide budgetary support for hiring staff and <u>strengthening the overall laboratory capacity in Somalia.</u>

WHO has chronicled the work of a doctor, cultural mediator and migrant, <u>Dr Aref Bandary, who has been leading the COVID-19 response in refugee centers in Serbia.</u>

The Director of the WHO Regional Office for the Americas, Dr Carissa F. Etienne, discusses how countries in the Americas are pooling their efforts to ensure access to treatments and vaccines for COVID-19. Under WHO's Access to COVID-19 Tools Accelerator, the COVAX facility will negotiate access with the producers of all COVID-19 candidate vaccines that show promising results.

Today's 'Subject in Focus' provides an update on the COVID-19 Supply Chain System. In the coming weeks, nearly 201 million pieces of equipment will be shipped to 138 countries.

Situation in numbers (by WHO Region)

Total (new cases in last 24 hours)


Globally	13 150 645 cases (185 836)	574 464 deaths (4 176)
Africa	506 124 cases (13 464)	8 650 deaths (220)
Americas	6 884 151 cases (103 723)	290 674 deaths (2 244)
Eastern Mediterranean	1 317 078 cases (14 781)	32 294 deaths (543)
Europe	2 964 046 cases (17 942)	204 449 deaths (492)
South-East Asia	1 231 014 cases (34 363)	30 570 deaths (670)
Western Pacific	247 491 cases (1 563)	7 814 deaths (7)

Subject in Focus: COVID-19 Supply Chain System – Progress Update

With the resumption of commercial flights and air travel, WHO, through the COVID-19 Supply Chain System, has reported increased deliveries of critical medical supplies for the COVID-19 response to countries facing the greatest need. These supplies include personal protective equipment (PPE), diagnostics and biomedical equipment.

Personal Protective Equipment

Working with the World Food Programme (WFP), which is running warehouse and transport operations for the COVID-19 Supply Chain System, WHO has increased deliveries of PPE – including medical masks, respirator masks, goggles, face shields, gowns and gloves - from 5.5 million to 50.4 million pieces over the past month.



Moving forward, nearly 201 million pieces of PPE will be shipped to 138 countries across all six WHO regions. These numbers include 100 million medical masks and 1 million respirator masks donated by the Jack Ma Foundation.

Nearly 20 million pieces of PPE have now been shipped to the Region of the Americas, currently the epicenter of the COVID-19 pandemic. A further 70 million pieces of PPE will be shipped over the coming weeks.

WHO is now prioritizing the shipment of 46.4 million pieces of PPE to 52 countries in Africa over the coming weeks.



Diagnostics

Through the diagnostics purchasing consortium, WHO, UNICEF and the Global Fund have procured close to 6 million polymerase chain reaction (PCR) tests and 5.2 million sample collection kits from a number of manufacturers to increase testing capacity in countries.

To date, 3.1 million PCR tests and 1.7 sample collection kits have been shipped to 137 countries across all WHO regions.

Bio-medical Equipment

Approximately US\$19 million of bio-medical equipment – comprising 14 000 oxygen concentrators, 9 700 pulse oximeters and 4 700 patient monitors – have been purchased through the Clinical Care Consortium.

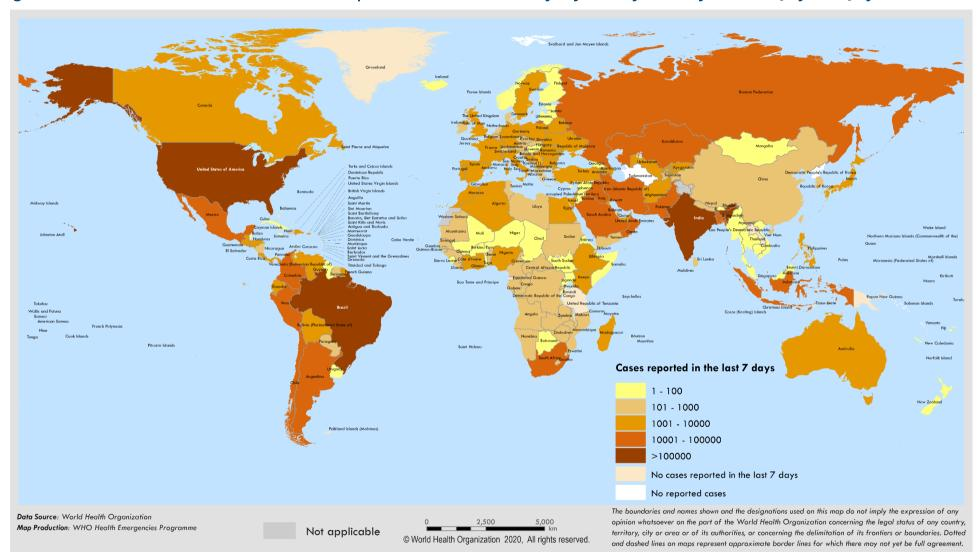
Of WHO's initial purchase of 4 000 oxygen concentrators, 3 950 concentrators have been shipped to 36 countries that have had the greatest difficulty accessing these life-saving supplies for COVID-19 patients in critical condition. An additional 10 000 oxygen concentrators were purchased in June and will be prepared for shipment upon arrival to the WFP warehouse in China.

COVID-19 Supply Portal

Since the launch of the COVID-19 Supply Portal, 81 countries have submitted 351 requests for supplies with a total estimated value of US\$ 174.6 million.

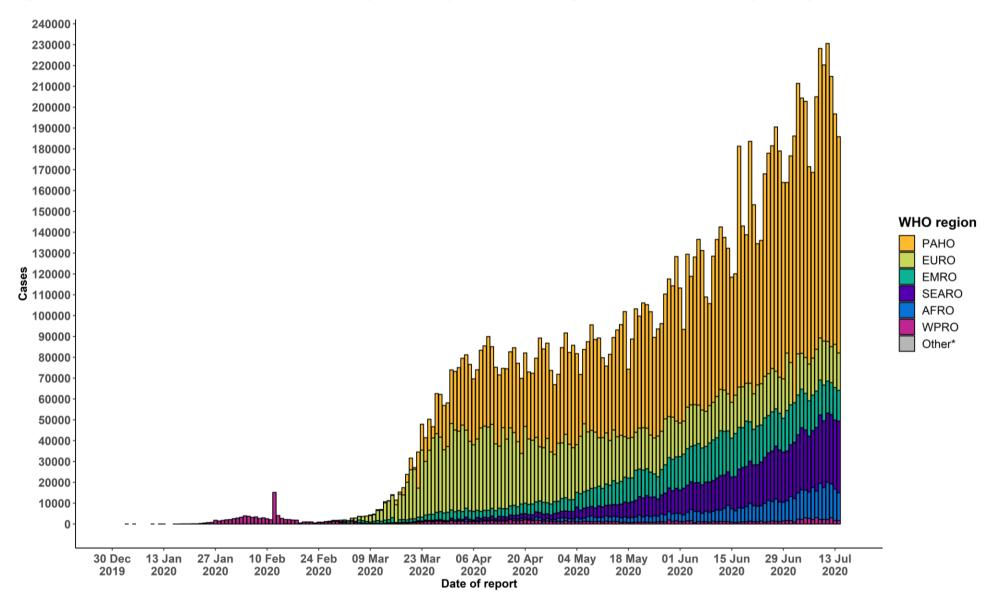
Surveillance

Figure 1. Number of confirmed COVID-19 cases reported in the last seven days by country, territory or area, 9 July to 15 July **



^{**}See <u>Annex 1</u> for data, table and figure notes.

Figure 2. Number of confirmed COVID-19 cases, by date of report and WHO region, 30 December through 15 July**



^{**}See <u>Annex 1</u> for data, table and figure notes.

Table 1. Countries, territories or areas with reported laboratory-confirmed COVID-19 cases and deaths, by WHO region. Data as of 10 AM CEST, 15 July 2020**

Reporting Country/Territory/Area	Total confirmed cases	Total confirmed new cases	Total deaths	Total new deaths	Transmission classification ⁱ	Days since last reported case
Africa						
South Africa	298 292	10 496	4 346	174	Community transmission	0
Nigeria	33 616	463	754	10	Community transmission	0
Ghana	24 988	0	139	0	Community transmission	1
Algeria	20 216	527	1 028	10	Community transmission	0
Cameroon	15 173	0	359	0	Community transmission	2
Côte d'Ivoire	13 037	165	87	3	Community transmission	0
Kenya	10 791	497	202	5	Community transmission	0
Senegal	8 243	45	150	0	Community transmission	0
Ethiopia	8 181	212	146	7	Community transmission	0
Democratic Republic of the Congo	8 134	60	189	0	Community transmission	0
Guinea	6 200	30	38	0	Community transmission	0
Gabon	5 942	0	46	0	Community transmission	4
Mauritania	5 446	91	149	2	Clusters of cases	0
Madagascar	5 343	263	39	2	Clusters of cases	0
Central African Republic	4 321	0	53	0	Community transmission	1
Malawi	2 497	67	40	1	Clusters of cases	0
Mali	2 423	11	121	0	Community transmission	0
Congo	2 358	136	48	1	Community transmission	0
Zambia	2 283	0	82	0	Community transmission	1
South Sudan	2 153	5	41	0	Clusters of cases	0
Guinea-Bissau	1 902	0	26	0	Community transmission	1

Reporting Country/Territory/Area	Total confirmed cases	Total confirmed new cases	Total deaths	Total new deaths	Transmission classification ⁱ	Days since last reported case
Cabo Verde	1 780	58	19	0	Clusters of cases	0
Sierra Leone	1 651	9	64	1	Community transmission	0
Benin	1 463	85	28	2	Community transmission	0
Eswatini	1 434	45	20	0	Clusters of cases	0
Rwanda	1 416	38	4	0	Sporadic cases	0
Mozambique	1 268	49	9	0	Clusters of cases	0
Niger	1 099	0	68	0	Community transmission	4
Zimbabwe	1 064	30	20	1	Sporadic cases	0
Equatorial Guinea	1 043	0	12	0	Community transmission	52
Uganda	1 040	11	0	0	Sporadic cases	0
Liberia	1 038	14	51	0	Community transmission	0
Burkina Faso	1 037	1	53	0	Community transmission	0
Chad	884	4	75	0	Community transmission	0
Namibia	864	3	2	1	Sporadic cases	0
Togo	731	11	15	0	Community transmission	0
Angola	541	16	26	0	Clusters of cases	0
United Republic of Tanzania	509	0	21	0	Community transmission	68
Sao Tome and Principe	416	4	12	0	Clusters of cases	0
Botswana	399	0	1	0	Clusters of cases	2
Mauritius	343	0	10	0	Clusters of cases	1
Comoros	321	4	7	0	Community transmission	0
Burundi	269	0	1	0	Clusters of cases	1
Lesotho	256	11	3	0	Sporadic cases	0

Reporting Country/Territory/Area	Total confirmed cases	Total confirmed new cases	Total deaths	Total new deaths	Transmission classification ⁱ	Days since last reported case
Eritrea	232	0	0	0	Sporadic cases	5
Seychelles	100	0	0	0	Clusters of cases	5
Gambia	64	0	3	0	Sporadic cases	5
Territories ⁱⁱ						
Mayotte	2 724	0	40	0	Clusters of cases	1
Réunion	599	3	3	0	Clusters of cases	0
Americas						
United States of America	3 344 783	58 720	135 053	349	Community transmission	0
Brazil	1 884 967	20 286	72 833	733	Community transmission	0
Peru	330 123	3 797	12 054	184	Community transmission	0
Chile	319 493	1 836	7 069	45	Community transmission	0
Mexico	304 435	4 685	35 491	485	Community transmission	0
Colombia	154 277	3 832	5 455	148	Community transmission	0
Canada	108 155	565	8 790	7	Community transmission	0
Argentina	103 265	3 099	1 926	67	Community transmission	0
Ecuador	69 570	1 111	5 130	67	Community transmission	0
Bolivia (Plurinational State of)	49 250	1 063	1 866	59	Community transmission	0
Panama	47 173	1 540	932	23	Community transmission	0
Dominican Republic	46 305	799	910	7	Community transmission	0
Guatemala	29 742	387	1 244	25	Community transmission	0
Honduras	28 579	489	789	15	Community transmission	0
El Salvador	10 303	325	278	11	Community transmission	0
Venezuela (Bolivarian Republic of)	9 707	242	93	4	Community transmission	0
Costa Rica	8 036	440	31	1	Community transmission	0

Reporting Country/Territory/Area	Total confirmed cases	Total confirmed new cases	Total deaths	Total new deaths	Transmission classification ⁱ	Days since last reported case
Haiti	6 727	0	141	2	Community transmission	1
Paraguay	2 980	0	25	0	Community transmission	1
Nicaragua	2 712	301	99	8	Community transmission	0
Cuba	2 432	4	87	0	Clusters of cases	0
Uruguay	989	2	31	0	Clusters of cases	0
Suriname	780	18	18	0	Clusters of cases	0
Jamaica	759	1	10	0	Clusters of cases	0
Guyana	300	3	17	0	Clusters of cases	0
Trinidad and Tobago	133	0	8	0	Sporadic cases	8
Bahamas	113	2	11	0	Clusters of cases	0
Barbados	103	0	7	0	Clusters of cases	2
Antigua and Barbuda	74	0	3	0	Clusters of cases	3
Belize	37	0	2	0	Sporadic cases	3
Saint Vincent and the Grenadines	35	0	0	0	Sporadic cases	1
Grenada	23	0	0	0	Clusters of cases	49
Saint Lucia	22	0	0	0	Sporadic cases	11
Dominica	18	0	0	0	Clusters of cases	32
Saint Kitts and Nevis	17	0	0	0	No cases	4
Territories ⁱⁱ						
Puerto Rico	10 123	113	169	2	Community transmission	0
French Guiana	6 229	59	31	2	Community transmission	0
Martinique	255	0	15	0	Clusters of cases	3
United States Virgin Islands	206	0	6	0	Clusters of cases	1
Cayman Islands	203	2	1	0	Clusters of cases	0

Reporting Country/Territory/Area	Total confirmed cases	Total confirmed new cases	Total deaths	Total new deaths	Transmission classification ⁱ	Days since last reported case
Guadeloupe	190	0	14	0	Clusters of cases	4
Bermuda	150	0	9	0	Sporadic cases	3
Aruba	105	0	3	0	Sporadic cases	8
Sint Maarten	78	0	15	0	No cases	11
Turks and Caicos Islands	72	0	2	0	Clusters of cases	1
Saint Martin	44	0	3	0	Sporadic cases	10
Curaçao	26	0	1	0	Sporadic cases	1
Falkland Islands (Malvinas)	13	0	0	0	No cases	80
Montserrat	12	0	1	0	No cases	4
Bonaire, Sint Eustatius and Saba	9	2	0	0	No cases	0
British Virgin Islands	8	0	1	0	No cases	60
Saint Barthélemy	6	0	0	0	No cases	106
Anguilla	3	0	0	0	No cases	102
Saint Pierre and Miquelon	2	0	0	0	No cases	5
Eastern Mediterranean						
Iran (Islamic Republic of)	262 173	2 521	13 211	179	Community transmission	0
Pakistan	255 769	2 165	5 386	66	Clusters of cases	0
Saudi Arabia	237 803	2 692	2 283	40	Clusters of cases	0
Qatar	104 533	517	150	1	Community transmission	0
Egypt	83 930	929	4 008	73	Clusters of cases	0
Iraq	81 757	2 022	3 345	95	Community transmission	0
Oman	59 568	1 389	273	14	Community transmission	0
Kuwait	56 174	666	396	3	Clusters of cases	0
United Arab Emirates	55 573	375	335	1	Community transmission	0

Bahrain 34 078 602 111 2 Clusters of cases 0 Morocco 16 097 161 257 2 Clusters of cases 0 Sudan 10 417 101 659 2 Community transmission 0 Dijbouti 4 979 2 56 0 Clusters of cases 0 Somalia 3 076 4 93 0 Sporadic cases 0 Lebanon 2 451 32 37 1 Clusters of cases 0 Vermen 1 563 51 42 2 Clusters of cases 0 Vermen 1 520 18 430 5 Community transmission 0 Tunisia 1 306 4 50 0 Sporadic cases 0 Tunisia 1 398 15 10 0 Clusters of cases 0 Turkinia 439 22 2 1 2 Community transmission 0 Euritriories<	Reporting Country/Territory/Area	Total confirmed cases	Total confirmed new cases	Total deaths	Total new deaths	Transmission classification ⁱ	Days since last reported case
Morocco 16 097 161 257 2 Clusters of cases 0 Sudan 10 417 101 659 2 Community transmission 0 Dijbouti 4 979 2 56 0 Clusters of cases 0 Somalia 3 076 4 93 0 Sporadic cases 0 Lebanon 2 451 32 37 1 Clusters of cases 0 Lebanon 1 563 51 42 2 Clusters of cases 0 Vemen 1 520 18 430 5 Community transmission 0 Tunisia 1 306 4 50 0 Sporadic cases 0 Vortana Prepublic 439 22 21 2 Community transmission 0 Eurotericus Eurotericus Eurotericus Eurotericus Eurotericus Eurotericus 7 734 293	Afghanistan	34 940	200	1 094	49	Clusters of cases	0
Studan 10 417 101 659 2 Community transmission 0 Dijbouti 4 979 2 56 0 Clusters of cases 0 Somalia 3 076 4 93 0 Sporadic cases 0 Lebanon 2 451 32 37 1 Clusters of cases 0 Libya 1 563 51 42 2 Clusters of cases 0 Vemen 1 520 18 430 5 Community transmission 0 Irunisia 1 306 4 50 0 Sporadic cases 0 Iordan 1 198 15 10 0 Clusters of cases 0 Styrian Arab Republic 439 22 21 2 Community transmission 0 Territories* Decoupled Palestinian territory 7 734 293 47 6 Clusters of cases 0 Eurospe 6 422 11 770 156 Clusters of ca	Bahrain	34 078	602	111	2	Clusters of cases	0
Dibouti 4979 2 566 0 Clusters of cases 0	Morocco	16 097	161	257	2	Clusters of cases	0
Somalia 3 076 4 93 0 Sporadic cases 0 Lebanon 2 451 32 37 1 Clusters of cases 0 Lebanon 1 563 51 42 2 Clusters of cases 0 Vermen 1 520 18 430 5 Community transmission 0 Tunisia 1 306 4 50 0 Sporadic cases 0 Lordan 1 198 15 10 0 Clusters of cases 0 Syrian Arab Republic 439 22 21 2 Community transmission 0 Territories' Letrope	Sudan	10 417	101	659	2	Community transmission	0
Lebanon 2 451 32 37 1 Clusters of cases 0 Libya 1 563 51 42 2 Clusters of cases 0 Yemen 1 520 18 430 5 Community transmission 0 Tunisia 1 306 4 50 0 Sporadic cases 0 Lordan 1 198 15 10 0 Clusters of cases 0 Lordan 4 499 22 21 2 Community transmission 0 Seyrian Arab Republic 439 22 21 2 Community transmission 0 Territories* Europe Europe 8 293 47 6 Clusters of cases 0 The United Kingdom 746 369 6 422 11 770 156 Clusters of cases 0 Spain 256 619 666 28 409 3 Clusters of cases 0 Spain 243 344 114 <	Djibouti	4 979	2	56	0	Clusters of cases	0
Libya 1 563 51 42 2 Clusters of cases 0 Yemen 1 520 18 430 5 Community transmission 0 Tunisia 1 306 4 50 0 Sporadic cases 0 Jordan 1 198 15 10 0 Clusters of cases 0 Syrian Arab Republic 439 22 21 2 Community transmission 0 Territories* Cocupied Palestinian territory 7 734 293 47 6 Clusters of cases 0 The United Kingdom 291 377 1 240 44 968 138 Community transmission 0 Spain 256 619 666 28 409 3 Clusters of cases 0 Spain 254 619 666 28 409 3 Clusters of cases 0 Spain 254 619 656 28 409 3 Clusters of cases 0 Spain 254 619 656 28 409 3 Clusters of cases 0 Spain 254 619 656 28 409 3 Clusters of cases 0 Spain 256 619 656 28 409 3 Clusters of cases 0 Spain 256 619 656 28 409 3 Clusters of cases 0 Spain 256 619 656 28 409 3 Clusters of cases 0 Spain 256 619 656 28 409 3 Clusters of cases 0 Spain 256 619 656 28 409 3 Clusters of cases 0 Spain 256 619 656 28 409 3 Clusters of cases 0 Spain 256 619 656 28 409 3 Clusters of cases 0 Spain 256 619 656 28 409 3 Clusters of cases 0 Spain 256 619 656 28 409 3 Clusters of cases 0 Spain 256 619 656 28 409 3 Clusters of cases 0 Spain 256 619 656 28 409 3 Clusters of cases 0 Spain 256 619 656 28 409 3 Clusters of cases 1 Spain 256 619 650 29 25 0 Clusters of cases 1 Spain 256 619 650 29 25 0 Clusters of cases 1 Spain 256 619 650 29 25 0 Community transmission 0	Somalia	3 076	4	93	0	Sporadic cases	0
Vermen 1 520 18 430 5 Community transmission 0 Tunisia 1 306 4 50 0 Sporadic cases 0 Jordan 1 198 15 10 0 Clusters of cases 0 Syrian Arab Republic 439 22 21 2 Community transmission 0 Territories* Europe Russian Federation 746 369 6 422 11 770 156 Clusters of cases 0 The United Kingdom 291 377 1 240 44 968 138 Community transmission 0 Spain 256 619 666 28 409 3 Clusters of cases 0 Italy 243 344 114 34 984 17 Community transmission 0 Turkey 214 993 992 5 402 20 Community transmission 0 Germany 199 726 763 9 071 7 Clusters of cases 0 Germany </td <td>Lebanon</td> <td>2 451</td> <td>32</td> <td>37</td> <td>1</td> <td>Clusters of cases</td> <td>0</td>	Lebanon	2 451	32	37	1	Clusters of cases	0
Tunisia 1 306 4 50 0 Sporadic cases 0 Jordan 1 198 15 10 0 Clusters of cases 0 Syrian Arab Republic 439 22 21 21 2 Community transmission 0 Territories* Coccupied Palestinian territory 7 734 293 47 6 Clusters of cases 0 Europe Russian Federation 746 369 6 422 11 770 156 Clusters of cases 0 The United Kingdom 291 377 1 240 44 968 138 Community transmission 0 Spain 256 619 666 28 409 3 Clusters of cases 0 Italy 243 344 114 34 984 17 Community transmission 0 Turkey 214 993 992 5 402 20 Community transmission 0 Germany 199 726 763 9 071 7 Clusters of cases 0 France 162 390 0 29 925 0 Clusters of cases 1 Sweden 76 001 175 5 545 9 Community transmission 0	Libya	1 563	51	42	2	Clusters of cases	0
Syrian Arab Republic 439 22 21 2 2 2 2 2 2 2	Yemen	1 520	18	430	5	Community transmission	0
Syrian Arab Republic 439 22 21 2 Community transmission 0 Territories ⁱⁱ Europe Russian Federation 746 369 6 422 11 770 156 Clusters of cases 0 The United Kingdom 291 377 1 240 44 968 138 Community transmission 0 Spain 256 619 666 28 409 3 Clusters of cases 0 Italy 243 344 114 34 984 17 Community transmission 0 Turkey 214 993 992 5 402 20 Community transmission 0 Germany 199 726 763 9 071 7 Clusters of cases 0 France 162 390 0 29 925 0 Clusters of cases 1 Sweden 76 001 175 5 545 9 Community transmission 0	Tunisia	1 306	4	50	0	Sporadic cases	0
Territories	Jordan	1 198	15	10	0	Clusters of cases	0
Europe France 1240 47 6 Clusters of cases 0 Russian Federation 746 369 6 422 11 770 156 Clusters of cases 0 The United Kingdom 291 377 1 240 44 968 138 Community transmission 0 Spain 256 619 666 28 409 3 Clusters of cases 0 Italy 243 344 114 34 984 17 Community transmission 0 Turkey 214 993 992 5 402 20 Community transmission 0 Germany 199 726 763 9 071 7 Clusters of cases 0 France 162 390 0 29 925 0 Community transmission 0 Sweden 76 001 175 5 545 9 Community transmission 0	Syrian Arab Republic	439	22	21	2	Community transmission	0
Europe Russian Federation 746 369 6 422 11 770 156 Clusters of cases 0 The United Kingdom 291 377 1 240 44 968 138 Community transmission 0 Spain 256 619 666 28 409 3 Clusters of cases 0 Italy 243 344 114 34 984 17 Community transmission 0 Turkey 214 993 992 5 402 20 Community transmission 0 Germany 199 726 763 9 071 7 Clusters of cases 0 France 162 390 0 29 925 0 Clusters of cases 1 Sweden 76 001 175 5 545 9 Community transmission 0	Territories ⁱⁱ						
Russian Federation 746 369 6 422 11 770 156 Clusters of cases 0 The United Kingdom 291 377 1 240 44 968 138 Community transmission 0 Spain 256 619 666 28 409 3 Clusters of cases 0 Italy 243 344 114 34 984 17 Community transmission 0 Turkey 214 993 992 5 402 20 Community transmission 0 Germany 199 726 763 9 071 7 Clusters of cases 0 France 162 390 0 29 925 0 Clusters of cases 1 Sweden 76 001 175 5 545 9 Community transmission 0	occupied Palestinian territory	7 734	293	47	6	Clusters of cases	0
The United Kingdom 291 377 1 240 44 968 138 Community transmission 0 Spain 256 619 666 28 409 3 Clusters of cases 0 Italy 243 344 114 34 984 17 Community transmission 0 Turkey 214 993 992 5 402 20 Community transmission 0 Germany 199 726 763 9 071 7 Clusters of cases 0 France 162 390 0 29 925 0 Clusters of cases 1 Sweden 76 001 175 5 545 9 Community transmission 0	Europe						
Spain 256 619 666 28 409 3 Clusters of cases 0 Italy 243 344 114 34 984 17 Community transmission 0 Turkey 214 993 992 5 402 20 Community transmission 0 Germany 199 726 763 9 071 7 Clusters of cases 0 France 162 390 0 29 925 0 Clusters of cases 1 Sweden 76 001 175 5 545 9 Community transmission 0	Russian Federation	746 369	6 422	11 770	156	Clusters of cases	0
Italy 243 344 114 34 984 17 Community transmission 0 Turkey 214 993 992 5 402 20 Community transmission 0 Germany 199 726 763 9 071 7 Clusters of cases 0 France 162 390 0 29 925 0 Clusters of cases 1 Sweden 76 001 175 5 545 9 Community transmission 0	The United Kingdom	291 377	1 240	44 968	138	Community transmission	0
Turkey 214 993 992 5 402 20 Community transmission 0 Germany 199 726 763 9 071 7 Clusters of cases 0 France 162 390 0 29 925 0 Clusters of cases 1 Sweden 76 001 175 5 545 9 Community transmission 0	Spain	256 619	666	28 409	3	Clusters of cases	0
Germany 199 726 763 9 071 7 Clusters of cases 0 France 162 390 0 29 925 0 Clusters of cases 1 Sweden 76 001 175 5 545 9 Community transmission 0	Italy	243 344	114	34 984	17	Community transmission	0
France 162 390 0 29 925 0 Clusters of cases 1 Sweden 76 001 175 5 545 9 Community transmission 0	Turkey	214 993	992	5 402	20	Community transmission	0
Sweden 76 001 175 5 545 9 Community transmission 0	Germany	199 726	763	9 071	7	Clusters of cases	0
·	France	162 390	0	29 925	0	Clusters of cases	1
3elarus 65 269 155 474 6 Community transmission 0	Sweden	76 001	175	5 545	9	Community transmission	0
	Belarus	65 269	155	474	6	Community transmission	0

Reporting Country/Territory/Area	Total confirmed cases	Total confirmed new cases	Total deaths	Total new deaths	Transmission classification ⁱ	Days since last reported case
Kazakhstan	63 514	1 759	375	0	Clusters of cases	0
Belgium	62 781	0	9 787	0	Community transmission	1
Ukraine	55 607	836	1 427	15	Community transmission	0
Netherlands	51 091	53	6 128	0	Community transmission	0
Portugal	47 051	233	1 668	6	Community transmission	0
Israel	39 294	0	364	0	Pending	1
Poland	38 457	267	1 588	12	Community transmission	0
Romania	33 585	637	1 931	30	Community transmission	0
Armenia	33 005	515	592	11	Community transmission	0
Switzerland	32 931	70	1 687	2	Community transmission	0
Ireland	25 670	32	1 746	0	Clusters of cases	0
Azerbaijan	25 113	543	319	6	Clusters of cases	0
Republic of Moldova	19 708	269	658	6	Community transmission	0
Austria	19 060	201	709	1	Community transmission	0
Serbia	18 983	344	418	13	Community transmission	0
Uzbekistan	14 293	421	68	4	Clusters of cases	0
Czechia	13 341	103	355	2	Clusters of cases	0
Denmark	13 061	24	610	0	Community transmission	0
Kyrgyzstan	11 977	439	160	11	Clusters of cases	0
Norway	8 984	3	253	0	Clusters of cases	0
North Macedonia	8 331	134	389	4	Clusters of cases	0
Bulgaria	7 645	234	283	7	Clusters of cases	0
Finland	7 301	6	329	0	Clusters of cases	0
Bosnia and Herzegovina	6 979	0	224	0	Community transmission	1

Reporting Country/Territory/Area	Total confirmed cases	Total confirmed new cases	Total deaths	Total new deaths	Transmission classification ⁱ	Days since last reported case
Tajikistan	6 643	48	56	1	Pending	0
Luxembourg	4 956	0	111	0	Community transmission	1
Hungary	4 263	16	595	0	Community transmission	0
Greece	3 883	57	193	0	Clusters of cases	0
Croatia	3 827	52	120	1	Clusters of cases	0
Albania	3 752	85	101	4	Clusters of cases	0
Estonia	2 015	1	69	0	Clusters of cases	0
Slovakia	1 908	6	28	0	Clusters of cases	0
Iceland	1 905	5	10	0	Community transmission	0
Lithuania	1 875	1	79	0	Community transmission	0
Slovenia	1 859	10	111	0	Clusters of cases	0
Montenegro	1 287	0	24	0	Clusters of cases	1
Latvia	1 178	4	31	0	Sporadic cases	0
Cyprus	1 022	0	19	0	Clusters of cases	1
Georgia	1 003	4	15	0	Sporadic cases	0
Andorra	861	3	52	0	Community transmission	0
San Marino	716	0	42	0	Community transmission	5
Malta	674	0	9	0	Sporadic cases	5
Monaco	99	0	1	0	Sporadic cases	38
Liechtenstein	85	0	1	0	Sporadic cases	8
Holy See	12	0	0	0	Sporadic cases	69
Territories ⁱⁱ						
Kosovo[1]	5 075	0	98	0	Community transmission	1

Reporting Country/Territory/Area	Total confirmed cases	Total confirmed new cases	Total deaths	Total new deaths	Transmission classification ⁱ	Days since last reported case
Isle of Man	336	0	24	0	No cases	54
Jersey	329	0	31	0	Community transmission	1
Guernsey	252	0	13	0	Community transmission	73
Faroe Islands	188	0	0	0	Pending	7
Gibraltar	180	0	0	0	Clusters of cases	4
Greenland	13	0	0	0	No cases	47
South-East Asia						
India	936 181	29 429	24 309	582	Clusters of cases	0
Bangladesh	190 057	3 163	2 424	33	Community transmission	0
Indonesia	78 572	1 591	3 710	54	Community transmission	0
Nepal	17 061	116	38	0	Clusters of cases	0
Thailand	3 232	5	58	0	Clusters of cases	0
Maldives	2 801	39	14	1	Clusters of cases	0
Sri Lanka	2 665	19	11	0	Clusters of cases	0
Myanmar	337	1	6	0	Clusters of cases	0
Bhutan	84	0	0	0	Sporadic cases	2
Timor-Leste	24	0	0	0	No cases	82
Western Pacific						
China	85 677	54	4 649	0	Clusters of cases	0
Philippines	57 545	539	1 603	4	Community transmission	0
Singapore	46 630	347	27	1	Clusters of cases	0
Japan	22 508	288	984	2	Clusters of cases	0
Republic of Korea	13 551	39	289	0	Clusters of cases	0

Reporting Country/Territory/Area	Total confirmed cases	Total confirmed new cases	Total deaths	Total new deaths	Transmission classification ⁱ	Days since last reported case
Australia	10 251	271	108	0	Clusters of cases	0
Malaysia	8 729	4	122	0	Clusters of cases	0
New Zealand	1 197	2	22	0	Clusters of cases	0
Viet Nam	373	1	0	0	Clusters of cases	0
Mongolia	243	13	0	0	Sporadic cases	0
Cambodia	165	0	0	0	Sporadic cases	1
Brunei Darussalam	141	0	3	0	No cases	68
Fiji	26	0	0	0	Sporadic cases	3
Lao People's Democratic Republic	19	0	0	0	Sporadic cases	93
Papua New Guinea	11	0	0	0	Sporadic cases	19
Territories ⁱⁱ						
Guam	305	1	5	0	Clusters of cases	0
French Polynesia	62	0	0	0	Sporadic cases	17
Northern Mariana Islands (Commonwealth of the)	36	3	2	0	Pending	0
New Caledonia	22	1	0	0	Sporadic cases	0
Subtotal for all regions	13 149 904	185 836	574 451	4 176		
Other*	741	0	13	0	Not applicable	-
Grand total	13 150 645	185 836	574 464	4 176		

^{**}See Annex 1 for data, table and figure notes.

Technical guidance and other resources

- To view all technical guidance documents regarding COVID-19, please go to this webpage.
- Updates from WHO regional offices
 - WHO AFRO
 WHO EMRO
 WHO EURO
 WHO WPRO
- Research and Development
- Online courses on COVID-19 and in additional national languages
- The Strategic Preparedness and Response Plan (SPRP) outlining the support the international community can provide to all countries to prepare and respond to the virus
- WHO Coronavirus Disease (COVID-19) Dashboard
- Weekly COVID-19 Operations Updates

Recommendations and advice for the public

- Protect yourself
- Questions and answers
- Travel advice
- EPI-WIN: tailored information for individuals, organizations and communities

Case definitions

WHO periodically updates the <u>Global Surveillance for human infection with coronavirus disease (COVID-19)</u> document which includes surveillance definitions.

Definition of COVID-19 death

A COVID-19 death is defined for surveillance purposes as a death resulting from a clinically compatible illness in a probable or confirmed COVID-19 case, unless there is a clear alternative cause of death that cannot be related to COVID-19 disease (e.g. trauma). There should be no period of complete recovery between the illness and death.

Further guidance for certification and classification (coding) of COVID-19 as cause of death is available here and here.

Annex 1: Data, table and figure notes

Caution must be taken when interpreting all data presented. Differences are to be expected between information products published by WHO, national public health authorities, and other sources using different inclusion criteria and different data cut-off times. While steps are taken to ensure accuracy and reliability, all data are subject to continuous verification and change. Case detection, definitions, testing strategies, reporting practice, and lag times differ between countries/territories/areas. These factors, amongst others, influence the counts presented, with variable underestimation of true case and death counts, and variable delays to reflecting these data at global level.

The designations employed, and the presentation of these materials do not imply the expression of any opinion whatsoever on the part of WHO concerning the legal status of any country, territory or area or of its authorities, or concerning the delimitation of its frontiers or boundaries. Dotted and dashed lines on maps represent approximate border lines for which there may not yet be full agreement. Countries, territories and areas are arranged under the administering WHO region.

The mention of specific companies or of certain manufacturers' products does not imply that they are endorsed or recommended by WHO in preference to others of a similar nature that are not mentioned. Errors and omissions excepted, the names of proprietary products are distinguished by initial capital letters.

[1] All references to Kosovo should be understood to be in the context of the United Nations Security Council resolution 1244 (1999). In the map, number of cases of Serbia and Kosovo (UNSCR 1244, 1999) have been aggregated for visualization purposes.

Counts reflect laboratory-confirmed cases and deaths, based on <u>WHO case</u> <u>definitions</u>, unless stated otherwise (see Country, territory, or area-specific updates and errata), and include both domestic and repatriated cases.

Other*: includes cases reported from international conveyances.

Due to the recent trend of countries conducting data reconciliation exercises which remove large numbers of cases or deaths from their total counts, WHO will now display such data as negative numbers in the "new cases" / "new deaths" columns as appropriate. This will aid readers in identifying when such adjustments occur. When additional details become available that allow the subtractions to be suitably apportioned to previous days, graphics will be updated accordingly. Prior situation reports will not be edited; see covid19.who.int for the most up-to-date data.

Additional table notes

ⁱ Transmission classification is based on a process of country/territory/area self-reporting. Classifications are reviewed on a weekly basis and may be revised as new information becomes available. Differing degrees of transmission may be present within countries/territories/areas; classification is based on the highest category reported within a country/territory/area. Categories:

- No cases: with no confirmed cases;
- Sporadic cases: with one or more cases, imported or locally detected;
- Clusters of cases: experiencing cases, clustered in time, geographic location and/or by common exposures;
- Community transmission: experiencing larger outbreaks of local transmission defined through an assessment of factors including, but not limited to: large numbers of cases not linkable to transmission chains; large numbers of cases from sentinel lab surveillance; and/or multiple unrelated clusters in several areas of the country/territory/area;
- Pending: transmission classification has not been reported to WHO.

ii "Territories" include territories, areas, overseas dependencies and other jurisdictions of similar status.

Country, territory, or area-specific updates and errata

None