

# Coronavirus disease (COVID-19)

# Situation Report - 148

Data as received by WHO from national authorities by 10:00 CEST, 16 June 2020

## **Highlights**

WHO Director-General Dr Tedros, in his regular <u>media briefing</u> yesterday, stressed that "Despite the ongoing global response to the COVID-19 pandemic, we cannot lose sight of other significant public health issues, including influenza". WHO urges countries to address the sharp decline in influenza surveillance and testing during the COVID-19 pandemic, especially as the southern hemisphere enters the flu season.

<u>Yemen is the world's worst humanitarian crisis, and it is now facing another major threat to health security — COVID-19</u>. A health care worked asked Yemenis to be extremely vigilant and protect themselves, and urged them to stay at home as health care workers put their lives at unprecedented risk to save lives.

In today's <u>Subject in Focus</u>, we look at the WHO Information Network for Epidemics (EPI-WIN), which is tackling the spread of mis- and dis-information and rumours during the COVID-19 pandemic.

# Situation in numbers (by WHO Region)

Total (new cases in last 24 hours)

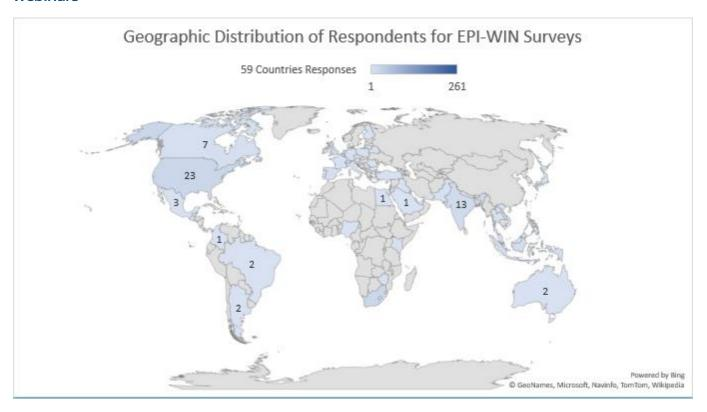
| Globally              | 7 941 791 cases (118 502) | 434 796 deaths (3 255) |
|-----------------------|---------------------------|------------------------|
| Africa                | 181 903 cases (6 400)     | 4 235 deaths (124)     |
| Americas              | 3 841 609 cases (60 071)  | 203 574 deaths (1 726) |
| Eastern Mediterranean | 796 759 cases (18 559)    | 17 558 deaths (481)    |
| Europe                | 2 434 184 cases (17 264)  | 188 779 deaths (429)   |
| South-East Asia       | 486 673 cases (15 281)    | 13 409 deaths (482)    |
| Western Pacific       | 199 922 cases (927)       | 7 228 deaths (13)      |

# Subject in Focus: The WHO Information Network for epidemics – listening to our stakeholders

Since its declaration of a Public Health Emergency of International Concern (30 January 2020), WHO has coordinated global response efforts, working with other United Nations agencies, national governments and a host of other partners. One of the primary objectives of WHO's Information Network for Epidemics (EPI-WIN) in the COVID-19 response is to manage "infodemics", which can spread mis- and dis-information and rumours during a health emergency, potentially hamper an effective response or be harmful to public health.

Infodemics management includes the use of trusted amplifiers in societies to give a wider range of audiences the knowledge they need to take preventive measures EPI-WIN holds technical webinars to engage with these amplifiers. Sixty webinars have been organised since January 2020 featuring over 270 subject matter experts and panellists. In total, the webinars have reached over 12,000 participants from 121 countries.

Figure 1: Data gathered from a total of 261 respondents through surveys following both webinars



EPI-WIN has also put in place a basic monitoring and evaluation plan to assess the webinars' effectiveness, identify areas for improvement, measure stakeholders' satisfaction and track audience attitudes and behaviour during the COVID-19 response.

#### **Results**

On 29 May and 2 June 2020, WHO hosted two webinars, entitled "returning to work" (1400 participants) and "Vaccines—the science" (600 participants); questionnaires were sent to samples of participants, with 192 and 55 respondents completing the survey respectively. The surveys included 20 questions asking participants to indicate whether the webinar met their expectations on a five-point scale (1: fully met, to 5: not met), 65% gave a score of 1 or 2, indicating that expectations had been met. Questions also covered demographics (i.e. age, gender and country of residence), 'amplification potential' (i.e. participants' social media engagement, outreach potential for further information dissemination, and the sentiment of pandemic in their professional environment.

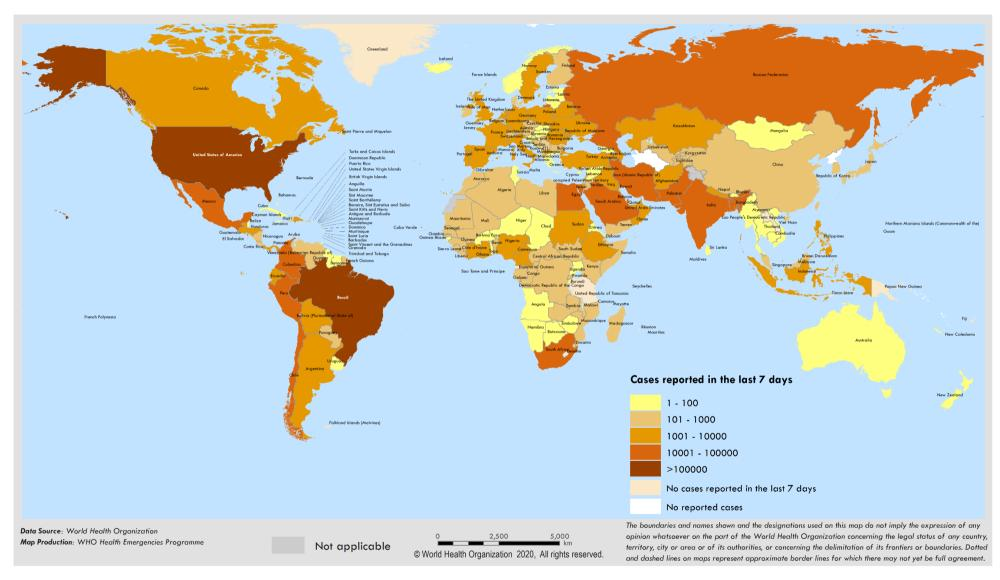
#### Fostering a culture of continuous learning

Eighty percent of the respondents were satisfied (their questions addressed during the webinars), nevertheless, one lesson captured from the surveys was that innovative ways to facilitate and encourage greater interaction between participants should be explored. One solution in the making is to develop a community of practice platform, to complement EPI-WIN webinars.

Further information on WHO's work relating to vaccine research can be found on the <u>R&D</u> <u>Blueprint and COVID-19 webpage</u>.

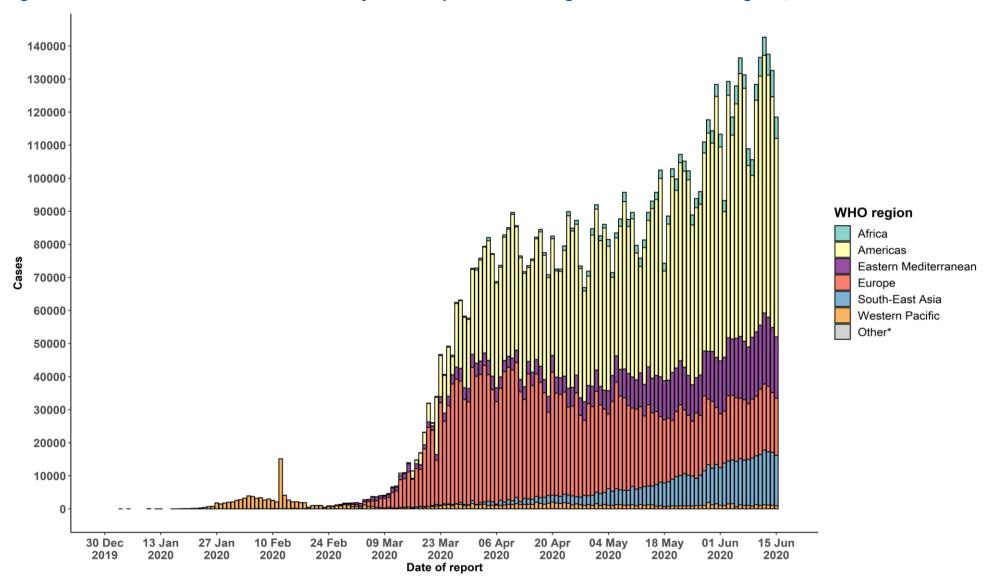
# Surveillance

Figure 2. Number of confirmed COVID-19 cases reported in the last seven days by country, territory or area, 10 June to 16 June\*\*



<sup>\*\*</sup>See <u>Annex 1</u> for data, table and figure notes.

Figure 3. Number of confirmed COVID-19 cases, by date of report and WHO region, 30 December through 16 June\*\*



<sup>\*\*</sup>See <u>Annex 1</u> for data, table and figure notes.

Table 1. Countries, territories or areas with reported laboratory-confirmed COVID-19 cases and deaths, by WHO region. Data as of 10 AM CEST, 16 June 2020\*\*

| Reporting Country/ Territory/Area | Total confirmed cases | Total confirmed new cases | Total deaths | Total new deaths | Transmission classification <sup>i</sup> | Days since last reported case |
|-----------------------------------|-----------------------|---------------------------|--------------|------------------|--|-------------------------------|
| Africa                            |                       |                           |              |                  |  |                               |
| South Africa                      | 73 533                | 3 495                     | 1 568        | 88               | Community transmission                   | 0                             |
| Nigeria                           | 16 658                | 573                       | 424          | 4                | Community transmission                   | 0                             |
| Ghana                             | 11 964                | 542                       | 54           | 3                | Community transmission                   | 0                             |
| Algeria                           | 11 031                | 112                       | 777          | 10               | Community transmission                   | 0                             |
| Cameroon                          | 9 864                 | 292                       | 276          | 1                | Community transmission                   | 0                             |
| Senegal                           | 5 090                 | 0                         | 60           | 0                | Community transmission                   | 1                             |
| Côte d'Ivoire                     | 5 084                 | 0                         | 45           | 0                | Community transmission                   | 1                             |
| Democratic Republic of the Congo  | 4 777                 | 0                         | 106          | 0                | Community transmission                   | 1                             |
| Guinea                            | 4 572                 | 38                        | 26           | 1                | Community transmission                   | 0                             |
| Gabon                             | 4 033                 | 570                       | 27           | 4                | Community transmission                   | 0                             |
| Kenya                             | 3 727                 | 133                       | 104          | 1                | Community transmission                   | 0                             |
| Ethiopia                          | 3 521                 | 176                       | 60           | 3                | Community transmission                   | 0                             |
| Central African Republic          | 2 222                 | 0                         | 7            | 0                | Community transmission                   | 1                             |
| Mali                              | 1 860                 | 51                        | 104          | 0                | Community transmission                   | 0                             |
| Mauritania                        | 1 783                 | 0                         | 87           | 0                | Clusters of cases                        | 1                             |
| South Sudan                       | 1 755                 | 62                        | 30           | 3                | Clusters of cases                        | 0                             |
| Guinea-Bissau                     | 1 460                 | 0                         | 15           | 0                | Community transmission                   | 2                             |
| Zambia                            | 1 382                 | 24                        | 11           | 0                | Community transmission                   | 0                             |
| Madagascar                        | 1 290                 | 18                        | 10           | 0                | Clusters of cases                        | 0                             |
| Sierra Leone                      | 1 176                 | 7                         | 51           | 0                | Community transmission                   | 0                             |
| Equatorial Guinea                 | 1 043                 | 0                         | 12           | 0                | Community transmission                   | 23                            |

| Reporting Country/ Territory/Area | Total confirmed cases | Total confirmed new cases | Total deaths | Total new deaths | Transmission<br>classification <sup>i</sup> | Days since last reported case |
|-----------------------------------|-----------------------|---------------------------|--------------|------------------|---|-------------------------------|
| Niger                             | 980                   | 0                         | 66           | 0                | Community transmission                      | 1                             |
| Burkina Faso                      | 894                   | 0                         | 53           | 0                | Community transmission                      | 1                             |
| Congo                             | 883                   | 104                       | 27           | 2                | Community transmission                      | 0                             |
| Chad                              | 850                   | 0                         | 73           | 0                | Community transmission                      | 1                             |
| Uganda                            | 823                   | 0                         | 0            | 0                | Sporadic cases                              | 2                             |
| Cabo Verde                        | 760                   | 10                        | 7            | 1                | Clusters of cases                           | 0                             |
| Rwanda                            | 612                   | 30                        | 2            | 0                | Sporadic cases                              | 0                             |
| Mozambique                        | 609                   | 26                        | 3            | 1                | Clusters of cases                           | 0                             |
| Malawi                            | 556                   | 9                         | 6            | 0                | Clusters of cases                           | 0                             |
| Togo                              | 531                   | 1                         | 13           | 0                | Community transmission                      | 0                             |
| United Republic of Tanzania       | 509                   | 0                         | 21           | 0                | Community transmission                      | 39                            |
| Eswatini                          | 506                   | 16                        | 4            | 0                | Clusters of cases                           | 0                             |
| Liberia                           | 498                   | 40                        | 33           | 1                | Community transmission                      | 0                             |
| Benin                             | 483                   | 13                        | 9            | 2                | Community transmission                      | 0                             |
| Sao Tome and Principe             | 388                   | 0                         | 10           | 0                | Clusters of cases                           | 5                             |
| Zimbabwe                          | 387                   | 4                         | 4            | 0                | Sporadic cases                              | 0                             |
| Mauritius                         | 337                   | 0                         | 10           | 0                | Clusters of cases                           | 10                            |
| Comoros                           | 176                   | 0                         | 2            | 0                | Community transmission                      | 2                             |
| Angola                            | 142                   | 2                         | 6            | 0                | Clusters of cases                           | 0                             |
| Eritrea                           | 109                   | 13                        | 0            | 0                | Sporadic cases                              | 0                             |
| Burundi                           | 104                   | 10                        | 1            | 0                | Clusters of cases                           | 0                             |
| Botswana                          | 60                    | 0                         | 1            | 0                | Clusters of cases                           | 3                             |
| Namibia                           | 32                    | 0                         | 0            | 0                | Sporadic cases                              | 2                             |

| Reporting Country/ Territory/Area  | Total confirmed cases | Total confirmed new cases | Total deaths | Total new deaths | Transmission<br>classification <sup>i</sup> | Days since last reported case |
|------------------------------------|-----------------------|---------------------------|--------------|------------------|---|-------------------------------|
| Gambia                             | 28                    | 0                         | 1            | 0                | Sporadic cases                              | 7                             |
| Seychelles                         | 11                    | 0                         | 0            | 0                | Clusters of cases                           | 70                            |
| Lesotho                            | 4                     | 0                         | 0            | 0                | Sporadic cases                              | 12                            |
| Territories <sup>ii</sup>          |                       |                           |              |                  |   |                               |
| Mayotte                            | 2 310                 | 28                        | 28           | - 1              | Clusters of cases                           | 0                             |
| Réunion                            | 496                   | 1                         | 1            | 0                | Clusters of cases                           | 0                             |
| Americas                           |                       |                           |              |                  |   |                               |
| United States of America           | 2 079 592             | 21 754                    | 115 484      | 372              | Community transmission                      | 0                             |
| Brazil                             | 867 624               | 17 110                    | 43 332       | 612              | Community transmission                      | 0                             |
| Peru                               | 229 736               | 4 604                     | 6 688        | 190              | Community transmission                      | 0                             |
| Chile                              | 179 436               | 5 143                     | 3 362        | 39               | Community transmission                      | 0                             |
| Mexico                             | 146 837               | 4 147                     | 17 141       | 269              | Community transmission                      | 0                             |
| Canada                             | 98 787                | 377                       | 8 146        | 39               | Community transmission                      | 0                             |
| Colombia                           | 50 939                | 2 193                     | 1 667        | 75               | Community transmission                      | 0                             |
| Ecuador                            | 47 322                | 571                       | 3 929        | 33               | Community transmission                      | 0                             |
| Argentina                          | 31 577                | 1 282                     | 842          | 23               | Community transmission                      | 0                             |
| Dominican Republic                 | 23 271                | 309                       | 605          | 13               | Community transmission                      | 0                             |
| Panama                             | 20 686                | 627                       | 437          | 8                | Community transmission                      | 0                             |
| Bolivia (Plurinational State of)   | 18 459                | 617                       | 611          | 26               | Community transmission                      | 0                             |
| Guatemala                          | 9 845                 | 354                       | 384          | 17               | Community transmission                      | 0                             |
| Honduras                           | 8 858                 | 403                       | 312          | 2                | Community transmission                      | 0                             |
| Haiti                              | 4 309                 | 144                       | 73           | 3                | Community transmission                      | 0                             |
| El Salvador                        | 3 826                 | 106                       | 74           | 2                | Community transmission                      | 0                             |
| Venezuela (Bolivarian Republic of) | 2 978                 | 74                        | 25           | 1                | Community transmission                      | 0                             |

| Reporting Country/ Territory/Area | Total confirmed cases | Total confirmed new cases | Total deaths | Total new deaths | Transmission classification <sup>i</sup> | Days since last reported case |
|-----------------------------------|-----------------------|---------------------------|--------------|------------------|--|-------------------------------|
| Cuba                              | 2 262                 | 14                        | 84           | 0                | Clusters of cases                        | 0                             |
| Costa Rica                        | 1 715                 | 53                        | 12           | 0                | Clusters of cases                        | 0                             |
| Nicaragua                         | 1 655                 | 0                         | 55           | 0                | Community transmission                   | 5                             |
| Paraguay                          | 1 296                 | 7                         | 12           | 1                | Community transmission                   | 0                             |
| Uruguay                           | 848                   | 1                         | 23           | 0                | Clusters of cases                        | 0                             |
| Jamaica                           | 617                   | 2                         | 10           | 0                | Clusters of cases                        | 0                             |
| Suriname                          | 208                   | 21                        | 4            | 1                | Clusters of cases                        | 0                             |
| Guyana                            | 159                   | 0                         | 12           | 0                | Clusters of cases                        | 2                             |
| Trinidad and Tobago               | 123                   | 6                         | 8            | 0                | Sporadic cases                           | 0                             |
| Bahamas                           | 104                   | 1                         | 11           | 0                | Clusters of cases                        | 0                             |
| Barbados                          | 97                    | 1                         | 7            | 0                | Clusters of cases                        | 0                             |
| Saint Vincent and the Grenadines  | 27                    | 0                         | 0            | 0                | Sporadic cases                           | 7                             |
| Antigua and Barbuda               | 26                    | 0                         | 3            | 0                | Clusters of cases                        | 2                             |
| Grenada                           | 23                    | 0                         | 0            | 0                | Clusters of cases                        | 20                            |
| Belize                            | 21                    | 0                         | 2            | 0                | Sporadic cases                           | 1                             |
| Saint Lucia                       | 19                    | 0                         | 0            | 0                | Sporadic cases                           | 10                            |
| Dominica                          | 18                    | 0                         | 0            | 0                | Clusters of cases                        | 3                             |
| Saint Kitts and Nevis             | 15                    | 0                         | 0            | 0                | Sporadic cases                           | 56                            |
| Territories <sup>ii</sup>         |                       |                           |              |                  |  |                               |
| Puerto Rico                       | 5 890                 | 79                        | 147          | 0                | Community transmission                   | 0                             |
| French Guiana                     | 1 326                 | 71                        | 3            | 0                | Community transmission                   | 0                             |
| Martinique                        | 202                   | 0                         | 14           | 0                | Clusters of cases                        | 9                             |
| Cayman Islands                    | 187                   | 0                         | 1            | 0                | Clusters of cases                        | 2                             |
| Guadeloupe                        | 171                   | 0                         | 14           | 0                | Clusters of cases                        | 3                             |

| Reporting Country/ Territory/Area | Total confirmed cases | Total confirmed new cases | Total deaths | Total new deaths | Transmission<br>classification <sup>i</sup> | Days since last reported case |
|-----------------------------------|-----------------------|---------------------------|--------------|------------------|---|-------------------------------|
| Bermuda                           | 144                   | 0                         | 9            | 0                | Clusters of cases                           | 1                             |
| Aruba                             | 101                   | 0                         | 3            | 0                | No cases                                    | 41                            |
| Sint Maarten                      | 77                    | 0                         | 15           | 0                | Sporadic cases                              | 10                            |
| United States Virgin Islands      | 72                    | 0                         | 6            | 0                | Clusters of cases                           | 5                             |
| Saint Martin                      | 41                    | 0                         | 3            | 0                | Sporadic cases                              | 16                            |
| Curaçao                           | 22                    | 0                         | 1            | 0                | Sporadic cases                              | 5                             |
| Falkland Islands (Malvinas)       | 13                    | 0                         | 0            | 0                | Clusters of cases                           | 51                            |
| Turks and Caicos Islands          | 12                    | 0                         | 1            | 0                | Sporadic cases                              | 49                            |
| Montserrat                        | 11                    | 0                         | 1            | 0                | Sporadic cases                              | 63                            |
| British Virgin Islands            | 8                     | 0                         | 1            | 0                | Sporadic cases                              | 31                            |
| Bonaire, Sint Eustatius and Saba  | 7                     | 0                         | 0            | 0                | No cases                                    | 21                            |
| Saint Barthélemy                  | 6                     | 0                         | 0            | 0                | No cases                                    | 77                            |
| Anguilla                          | 3                     | 0                         | 0            | 0                | Sporadic cases                              | 73                            |
| Saint Pierre and Miquelon         | 1                     | 0                         | 0            | 0                | No cases                                    | 69                            |
| Eastern Mediterranean             |                       |                           |              |                  |   |                               |
| Iran (Islamic Republic of)        | 189 876               | 2 449                     | 8 950        | 113              | Community transmission                      | 0                             |
| Pakistan                          | 148 921               | 4 443                     | 2 839        | 110              | Clusters of cases                           | 0                             |
| Saudi Arabia                      | 132 048               | 4 507                     | 1 011        | 39               | Clusters of cases                           | 0                             |
| Qatar                             | 80 876                | 1 274                     | 76           | 3                | Community transmission                      | 0                             |
| Egypt                             | 46 289                | 1 691                     | 1 672        | 97               | Clusters of cases                           | 0                             |
| United Arab Emirates              | 42 636                | 342                       | 291          | 2                | Pending                                     | 0                             |
| Kuwait                            | 36 431                | 511                       | 298          | 2                | Clusters of cases                           | 0                             |
| Afghanistan                       | 25 633                | 106                       | 484          | 8                | Clusters of cases                           | 0                             |
| Oman                              | 24 524                | 1 043                     | 108          | 4                | Clusters of cases                           | 0                             |

| Reporting Country/ Territory/Area | Total confirmed cases | Total confirmed new cases | Total deaths | Total new deaths | Transmission classification <sup>i</sup> | Days since last reported case |
|-----------------------------------|-----------------------|---------------------------|--------------|------------------|--|-------------------------------|
| Iraq                              | 21 315                | 1 106                     | 652          | 45               | Clusters of cases                        | 0                             |
| Bahrain                           | 19 013                | 469                       | 46           | 3                | Clusters of cases                        | 0                             |
| Morocco                           | 8 885                 | 92                        | 212          | 0                | Clusters of cases                        | 0                             |
| Sudan                             | 7 435                 | 215                       | 468          | 9                | Community transmission                   | 0                             |
| Djibouti                          | 4 501                 | 36                        | 43           | 0                | Clusters of cases                        | 0                             |
| Somalia                           | 2 642                 | 47                        | 88           | 0                | Sporadic cases                           | 0                             |
| Lebanon                           | 1 464                 | 18                        | 32           | 0                | Clusters of cases                        | 0                             |
| Tunisia                           | 1 110                 | 14                        | 49           | 0                | Community transmission                   | 0                             |
| Jordan                            | 979                   | 18                        | 9            | 0                | Clusters of cases                        | 0                             |
| Yemen                             | 848                   | 116                       | 209          | 44               | Pending                                  | 0                             |
| Libya                             | 467                   | 49                        | 10           | 2                | Clusters of cases                        | 0                             |
| Syrian Arab Republic              | 177                   | 0                         | 6            | 0                | Community transmission                   | 1                             |
| Territories <sup>ii</sup>         |                       |                           |              |                  |  |                               |
| occupied Palestinian territory    | 689                   | 13                        | 5            | 0                | Clusters of cases                        | 0                             |
| Europe                            |                       |                           |              |                  |  |                               |
| Russian Federation                | 545 458               | 8 248                     | 7 284        | 193              | Clusters of cases                        | 0                             |
| The United Kingdom                | 296 861               | 968                       | 41 736       | 38               | Community transmission                   | 0                             |
| Spain                             | 244 109               | 181                       | 27 136       | 0                | Community transmission                   | 0                             |
| Italy                             | 237 290               | 301                       | 34 371       | 26               | Community transmission                   | 0                             |
| Germany                           | 186 839               | 378                       | 8 800        | 9                | Community transmission                   | 0                             |
| Turkey                            | 179 831               | 1 592                     | 4 825        | 18               | Community transmission                   | 0                             |
| France                            | 152 819               | 52                        | 29 373       | 30               | Community transmission                   | 0                             |
| Belgium                           | 60 100                | 71                        | 9 661        | 6                | Community transmission                   | 0                             |
| Belarus                           | 54 680                | 707                       | 312          | 4                | Community transmission                   | 0                             |

| Netherlands         48 783         0         6 059         0         Community transmission         1           Portugal         37 036         346         1 520         3         Community transmission         0           Ukraine         32 476         666         913         12         Community transmission         0           Switzerland         31 048         14         1 676         0         Community transmission         0           Poland         29 788         396         1 256         9         Community transmission         0           Ireland         25 321         18         1 706         0         Community transmission         0           Romania         22 165         166         1 427         17         Community transmission         0           Israel         19 121         113         302         2         Pending         0           Armenia         17 489         425         293         8         Community transmission         0           Austria         17 065         27         678         1         Community transmission         0           Serbia         12 367         57         255         1         Pending         0  | Reporting Country/ Territory/Area | Total confirmed cases | Total confirmed new cases | Total deaths | Total new deaths | Transmission<br>classification <sup>i</sup> | Days since last reported case |
|--|-----------------------------------|-----------------------|---------------------------|--------------|------------------|---|-------------------------------|
| Portugal         37 036         346         1 520         3         Community transmission         0           Ukraine         32 476         666         913         12         Community transmission         0           Switzerland         31 048         14         1 676         0         Community transmission         0           Poland         29 788         396         1 256         9         Community transmission         0           Ireland         25 321         18         1 706         0         Community transmission         0           Romania         22 165         166         1 427         17         Community transmission         0           Israel         19 121         113         302         2         Pending         0           Armenia         17 489         425         293         8         Community transmission         0           Austria         17 065         27         678         1         Community transmission         0           Kazakhstan         15 192         383         81         4         Clusters of cases         0           Serbia         12 2367         57         255         1         Pending         0 <td>Sweden</td> <td>52 383</td> <td>769</td> <td>4 891</td> <td>17</td> <td>Community transmission</td> <td>0</td> | Sweden                            | 52 383                | 769                       | 4 891        | 17               | Community transmission                      | 0                             |
| Ukraine         32 476         666         913         12         Community transmission         0           Switzerland         31 048         14         1 676         0         Community transmission         0           Poland         29 788         396         1 256         9         Community transmission         0           Ireland         25 321         18         1 706         0         Community transmission         0           Romania         22 165         166         1 427         17         Community transmission         0           Israel         19 121         113         302         2         Pending         0           Armenia         17 489         425         293         8         Community transmission         0           Austria         17 065         27         678         1         Community transmission         0           Kazakhstan         15 192         383         81         4         Clusters of cases         0           Serbia         12 267         57         255         1         Pending         0           Denmark         12 217         24         598         1         Community transmission         0   | Netherlands                       | 48 783                | 0                         | 6 059        | 0                | Community transmission                      | 1                             |
| Switzerland         31 048         14         1 676         0         Community transmission         0           Poland         29 788         396         1 256         9         Community transmission         0           Ireland         25 321         18         1 706         0         Community transmission         0           Romania         22 165         166         1 427         17         Community transmission         0           Israel         19 121         113         302         2         Pending         0           Armenia         17 489         425         293         8         Community transmission         0           Austria         17 065         27         678         1         Community transmission         0           Kazakhstan         15 192         383         81         4         Clusters of cases         0           Serbia         12 267         57         255         1         Pending         0           Denmark         12 217         24         598         1         Community transmission         0           Republic of Moldova         11 879         139         417         11         Community transmission         0   | Portugal                          | 37 036                | 346                       | 1 520        | 3                | Community transmission                      | 0                             |
| Poland         29 788         396         1 256         9         Community transmission         0           Ireland         25 321         18         1 706         0         Community transmission         0           Romania         22 165         166         1 427         17         Community transmission         0           Israel         19 121         113         302         2         Pending         0           Armenia         17 489         425         293         8         Community transmission         0           Austria         17 065         27         678         1         Community transmission         0           Kazakhstan         15 192         383         81         4         Clusters of cases         0           Serbia         12 367         57         255         1         Pending         0           Denmark         12 217         24         598         1         Community transmission         0           Republic of Moldova         11 879         139         417         11         Community transmission         0           Czechia         10 064         40         330         1         Clusters of cases         0  | Ukraine                           | 32 476                | 666                       | 913          | 12               | Community transmission                      | 0                             |
| Irreland         25 321         18         1 706         0         Community transmission         0           Romania         22 165         166         1 427         17         Community transmission         0           Israel         19 121         113         302         2         Pending         0           Armenia         17 489         425         293         8         Community transmission         0           Austria         17 065         27         678         1         Community transmission         0           Kazakhstan         15 192         383         81         4         Clusters of cases         0           Serbia         12 367         57         255         1         Pending         0           Denmark         12 217         24         598         1         Community transmission         0           Republic of Moldova         11 879         139         417         11         Community transmission         0           Azerbaijan         10 324         367         122         3         Clusters of cases         0           Czechia         10 064         40         330         1         Clusters of cases         0  | Switzerland                       | 31 048                | 14                        | 1 676        | 0                | Community transmission                      | 0                             |
| Romania         22 165         166         1 427         17         Community transmission         0           Israel         19 121         113         302         2         Pending         0           Armenia         17 489         425         293         8         Community transmission         0           Austria         17 065         27         678         1         Community transmission         0           Kazakhstan         15 192         383         81         4         Clusters of cases         0           Serbia         12 367         57         255         1         Pending         0           Denmark         12 217         24         598         1         Community transmission         0           Republic of Moldova         11 879         139         417         11         Community transmission         0           Azerbaijan         10 324         367         122         3         Clusters of cases         0           Czechia         10 064         40         330         1         Clusters of cases         0           Norway         8 631         25         242         0         Clusters of cases         0  | Poland                            | 29 788                | 396                       | 1 256        | 9                | Community transmission                      | 0                             |
| Israel         19 121         113         302         2         Pending         0           Armenia         17 489         425         293         8         Community transmission         0           Austria         17 065         27         678         1         Community transmission         0           Kazakhstan         15 192         383         81         4         Clusters of cases         0           Serbia         12 367         57         255         1         Pending         0           Denmark         12 217         24         598         1         Community transmission         0           Republic of Moldova         11 879         139         417         11         Community transmission         0           Azerbaijan         10 324         367         122         3         Clusters of cases         0           Czechia         10 064         40         330         1         Clusters of cases         0           Norway         8 631         25         242         0         Clusters of cases         0           Uzbekistan         5 293         190         19         0         Clusters of cases         0   | Ireland                           | 25 321                | 18                        | 1 706        | 0                | Community transmission                      | 0                             |
| Armenia 17 489 425 293 8 Community transmission 0 Austria 17 065 27 678 1 Community transmission 0 Kazakhstan 15 192 383 81 4 Clusters of cases 0 Serbia 12 367 57 255 1 Pending 0 Denmark 12 217 24 598 1 Community transmission 0 Republic of Moldova 11 879 139 417 11 Community transmission 0 Azerbaijan 10 324 367 122 3 Clusters of cases 0 Czechia 10 064 40 330 1 Clusters of cases 0 Norway 8 631 25 242 0 Clusters of cases 0 Finland 7 108 4 326 0 Pending 0 Uzbekistan 5 293 190 19 0 Clusters of cases 0 Tajikistan 5 097 62 50 0 Pending 0 North Macedonia 4 157 100 193 5 Clusters of cases 0 Hungary 4 077 1 565 2 Community transmission 0   | Romania                           | 22 165                | 166                       | 1 427        | 17               | Community transmission                      | 0                             |
| Austria         17 065         27         678         1         Community transmission         0           Kazakhstan         15 192         383         81         4         Clusters of cases         0           Serbia         12 367         57         255         1         Pending         0           Denmark         12 217         24         598         1         Community transmission         0           Republic of Moldova         11 879         139         417         11         Community transmission         0           Azerbaijan         10 324         367         122         3         Clusters of cases         0           Czechia         10 064         40         330         1         Clusters of cases         0           Norway         8 631         25         242         0         Clusters of cases         0           Finland         7 108         4         326         0         Pending         0           Uzbekistan         5 293         190         19         0         Clusters of cases         0           Tajikistan         5 097         62         50         0         Pending         0           North Macedonia </td <td>Israel</td> <td>19 121</td> <td>113</td> <td>302</td> <td>2</td> <td>Pending</td> <td>0</td>                            | Israel                            | 19 121                | 113                       | 302          | 2                | Pending                                     | 0                             |
| Kazakhstan         15 192         383         81         4         Clusters of cases         0           Serbia         12 367         57         255         1         Pending         0           Denmark         12 217         24         598         1         Community transmission         0           Republic of Moldova         11 879         139         417         11         Community transmission         0           Azerbaijan         10 324         367         122         3         Clusters of cases         0           Czechia         10 064         40         330         1         Clusters of cases         0           Norway         8 631         25         242         0         Clusters of cases         0           Finland         7 108         4         326         0         Pending         0           Uzbekistan         5 293         190         19         0         Clusters of cases         0           Tajikistan         5 097         62         50         0         Pending         0           North Macedonia         4 157         100         193         5         Clusters of cases         0           Hungary   | Armenia                           | 17 489                | 425                       | 293          | 8                | Community transmission                      | 0                             |
| Serbia         12 367         57         255         1         Pending         0           Denmark         12 217         24         598         1         Community transmission         0           Republic of Moldova         11 879         139         417         11         Community transmission         0           Azerbaijan         10 324         367         122         3         Clusters of cases         0           Czechia         10 064         40         330         1         Clusters of cases         0           Norway         8 631         25         242         0         Clusters of cases         0           Finland         7 108         4         326         0         Pending         0           Uzbekistan         5 293         190         19         0         Clusters of cases         0           Tajikistan         5 097         62         50         0         Pending         0           North Macedonia         4 157         100         193         5         Clusters of cases         0           Hungary         4 077         1         565         2         Community transmission         0   | Austria                           | 17 065                | 27                        | 678          | 1                | Community transmission                      | 0                             |
| Denmark         12 217         24         598         1         Community transmission         0           Republic of Moldova         11 879         139         417         11         Community transmission         0           Azerbaijan         10 324         367         122         3         Clusters of cases         0           Czechia         10 064         40         330         1         Clusters of cases         0           Norway         8 631         25         242         0         Clusters of cases         0           Finland         7 108         4         326         0         Pending         0           Uzbekistan         5 293         190         19         0         Clusters of cases         0           Tajikistan         5 097         62         50         0         Pending         0           North Macedonia         4 157         100         193         5         Clusters of cases         0           Hungary         4 077         1         565         2         Community transmission         0  | Kazakhstan                        | 15 192                | 383                       | 81           | 4                | Clusters of cases                           | 0                             |
| Republic of Moldova         11 879         139         417         11         Community transmission         0           Azerbaijan         10 324         367         122         3         Clusters of cases         0           Czechia         10 064         40         330         1         Clusters of cases         0           Norway         8 631         25         242         0         Clusters of cases         0           Finland         7 108         4         326         0         Pending         0           Uzbekistan         5 293         190         19         0         Clusters of cases         0           Tajikistan         5 097         62         50         0         Pending         0           North Macedonia         4 157         100         193         5         Clusters of cases         0           Hungary         4 077         1         565         2         Community transmission         0   | Serbia                            | 12 367                | 57                        | 255          | 1                | Pending                                     | 0                             |
| Azerbaijan       10 324       367       122       3       Clusters of cases       0         Czechia       10 064       40       330       1       Clusters of cases       0         Norway       8 631       25       242       0       Clusters of cases       0         Finland       7 108       4       326       0       Pending       0         Uzbekistan       5 293       190       19       0       Clusters of cases       0         Tajikistan       5 097       62       50       0       Pending       0         North Macedonia       4 157       100       193       5       Clusters of cases       0         Hungary       4 077       1       565       2       Community transmission       0  | Denmark                           | 12 217                | 24                        | 598          | 1                | Community transmission                      | 0                             |
| Czechia         10 064         40         330         1         Clusters of cases         0           Norway         8 631         25         242         0         Clusters of cases         0           Finland         7 108         4         326         0         Pending         0           Uzbekistan         5 293         190         19         0         Clusters of cases         0           Tajikistan         5 097         62         50         0         Pending         0           North Macedonia         4 157         100         193         5         Clusters of cases         0           Hungary         4 077         1         565         2         Community transmission         0  | Republic of Moldova               | 11 879                | 139                       | 417          | 11               | Community transmission                      | 0                             |
| Norway         8 631         25         242         0         Clusters of cases         0           Finland         7 108         4         326         0         Pending         0           Uzbekistan         5 293         190         19         0         Clusters of cases         0           Tajikistan         5 097         62         50         0         Pending         0           North Macedonia         4 157         100         193         5         Clusters of cases         0           Hungary         4 077         1         565         2         Community transmission         0  | Azerbaijan                        | 10 324                | 367                       | 122          | 3                | Clusters of cases                           | 0                             |
| Finland         7 108         4         326         0         Pending         0           Uzbekistan         5 293         190         19         0         Clusters of cases         0           Tajikistan         5 097         62         50         0         Pending         0           North Macedonia         4 157         100         193         5         Clusters of cases         0           Hungary         4 077         1         565         2         Community transmission         0  | Czechia                           | 10 064                | 40                        | 330          | 1                | Clusters of cases                           | 0                             |
| Uzbekistan         5 293         190         19         0         Clusters of cases         0           Tajikistan         5 097         62         50         0         Pending         0           North Macedonia         4 157         100         193         5         Clusters of cases         0           Hungary         4 077         1         565         2         Community transmission         0  | Norway                            | 8 631                 | 25                        | 242          | 0                | Clusters of cases                           | 0                             |
| Tajikistan5 09762500Pending0North Macedonia4 1571001935Clusters of cases0Hungary4 07715652Community transmission0  | Finland                           | 7 108                 | 4                         | 326          | 0                | Pending                                     | 0                             |
| North Macedonia 4 157 100 193 5 Clusters of cases 0 Hungary 4 077 1 565 2 Community transmission 0   | Uzbekistan                        | 5 293                 | 190                       | 19           | 0                | Clusters of cases                           | 0                             |
| Hungary 4 077 1 565 2 Community transmission 0   | Tajikistan                        | 5 097                 | 62                        | 50           | 0                | Pending                                     | 0                             |
| ,  | North Macedonia                   | 4 157                 | 100                       | 193          | 5                | Clusters of cases                           | 0                             |
| Luxembourg 4 072 2 110 0 Clusters of cases 0   | Hungary                           | 4 077                 | 1                         | 565          | 2                | Community transmission                      | 0                             |
|  | Luxembourg                        | 4 072                 | 2                         | 110          | 0                | Clusters of cases                           | 0                             |

| Reporting Country/ Territory/Area | Total confirmed cases | Total confirmed new cases | Total deaths | Total new deaths | Transmission<br>classification <sup>i</sup> | Days since last reported case |
|-----------------------------------|-----------------------|---------------------------|--------------|------------------|---|-------------------------------|
| Bulgaria                          | 3 341                 | 51                        | 176          | 2                | Clusters of cases                           | 0                             |
| Greece                            | 3 134                 | 13                        | 184          | 1                | Clusters of cases                           | 0                             |
| Bosnia and Herzegovina            | 3 039                 | 38                        | 164          | 1                | Community transmission                      | 0                             |
| Kyrgyzstan                        | 2 472                 | 100                       | 29           | 2                | Clusters of cases                           | 0                             |
| Croatia                           | 2 254                 | 2                         | 107          | 0                | Sporadic cases                              | 0                             |
| Estonia                           | 1 974                 | 1                         | 69           | 0                | Clusters of cases                           | 0                             |
| Iceland                           | 1 810                 | 0                         | 10           | 0                | Community transmission                      | 1                             |
| Lithuania                         | 1 773                 | 5                         | 76           | 1                | Community transmission                      | 0                             |
| Albania                           | 1 672                 | 82                        | 37           | 1                | Clusters of cases                           | 0                             |
| Slovakia                          | 1 552                 | 4                         | 28           | 0                | Clusters of cases                           | 0                             |
| Slovenia                          | 1 496                 | 1                         | 109          | 0                | Clusters of cases                           | 0                             |
| Latvia                            | 1 097                 | 0                         | 28           | 0                | Clusters of cases                           | 2                             |
| Cyprus                            | 985                   | 2                         | 18           | 0                | Clusters of cases                           | 0                             |
| Georgia                           | 879                   | 0                         | 14           | 0                | Community transmission                      | 1                             |
| Andorra                           | 853                   | 0                         | 51           | 0                | Community transmission                      | 3                             |
| San Marino                        | 695                   | 0                         | 42           | 0                | Community transmission                      | 11                            |
| Malta                             | 649                   | 3                         | 9            | 0                | Sporadic cases                              | 0                             |
| Montenegro                        | 326                   | 1                         | 9            | 0                | Clusters of cases                           | 0                             |
| Monaco                            | 99                    | 0                         | 1            | 0                | Sporadic cases                              | 9                             |
| Liechtenstein                     | 83                    | 0                         | 1            | 0                | Pending                                     | 51                            |
| Holy See                          | 12                    | 0                         | 0            | 0                | Sporadic cases                              | 40                            |
| Territories <sup>ii</sup>         |                       |                           |              |                  |   |                               |
| Kosovo <sup>[1]</sup>             | 1 572                 | 129                       | 23           | 0                | Community transmission                      | 0                             |
| Isle of Man                       | 336                   | 0                         | 24           | 0                | Pending                                     | 25                            |

| Reporting Country/ Territory/Area | Total confirmed cases | Total confirmed new cases | Total deaths | Total new deaths | Transmission<br>classification <sup>i</sup> | Days since last reported case |
|-----------------------------------|-----------------------|---------------------------|--------------|------------------|---|-------------------------------|
| Jersey                            | 313                   | 0                         | 30           | 0                | Community transmission                      | 6                             |
| Guernsey                          | 252                   | 0                         | 13           | 0                | Community transmission                      | 44                            |
| Faroe Islands                     | 187                   | 0                         | 0            | 0                | Pending                                     | 53                            |
| Gibraltar                         | 176                   | 0                         | 0            | 0                | Clusters of cases                           | 7                             |
| Greenland                         | 13                    | 0                         | 0            | 0                | Pending                                     | 18                            |
| South-East Asia                   |                       |                           |              |                  |   |                               |
| India                             | 343 091               | 10 667                    | 9 900        | 380              | Clusters of cases                           | 0                             |
| Bangladesh                        | 90 619                | 3 099                     | 1 209        | 38               | Community transmission                      | 0                             |
| Indonesia                         | 39 294                | 1 017                     | 2 198        | 64               | Community transmission                      | 0                             |
| Nepal                             | 6 211                 | 451                       | 19           | 0                | Sporadic cases                              | 0                             |
| Thailand                          | 3 135                 | 0                         | 58           | 0                | Clusters of cases                           | 2                             |
| Maldives                          | 2 065                 | 30                        | 8            | 0                | Clusters of cases                           | 0                             |
| Sri Lanka                         | 1 905                 | 16                        | 11           | 0                | Clusters of cases                           | 0                             |
| Myanmar                           | 262                   | 0                         | 6            | 0                | Clusters of cases                           | 1                             |
| Bhutan                            | 67                    | 1                         | 0            | 0                | Sporadic cases                              | 0                             |
| Timor-Leste                       | 24                    | 0                         | 0            | 0                | Clusters of cases                           | 53                            |
| Western Pacific                   |                       |                           |              |                  |   |                               |
| China                             | 84 823                | 45                        | 4 645        | 0                | Clusters of cases                           | 0                             |
| Singapore                         | 40 818                | 214                       | 26           | 0                | Clusters of cases                           | 0                             |
| Philippines                       | 26 420                | 490                       | 1 098        | 10               | Community transmission                      | 0                             |
| Japan                             | 17 587                | 85                        | 927          | 2                | Clusters of cases                           | 0                             |
| Republic of Korea                 | 12 155                | 34                        | 278          | 1                | Clusters of cases                           | 0                             |
| Malaysia                          | 8 494                 | 41                        | 121          | 0                | Clusters of cases                           | 0                             |

| Reporting Country/ Territory/Area                 | Total confirmed cases | Total confirmed new cases | Total deaths | Total new deaths | Transmission<br>classification <sup>i</sup> | Days since last reported case |
|---|-----------------------|---------------------------|--------------|------------------|---|-------------------------------|
| Australia   | 7 335                 | 15                        | 102          | 0                | Clusters of cases                           | 0                             |
| New Zealand                                       | 1 156                 | 2                         | 22           | 0                | Clusters of cases                           | 0                             |
| Viet Nam  | 334                   | 0                         | 0            | 0                | Clusters of cases                           | 2                             |
| Mongolia  | 197                   | 0                         | 0            | 0                | Sporadic cases                              | 3                             |
| Brunei Darussalam                                 | 141                   | 0                         | 2            | 0                | Clusters of cases                           | 39                            |
| Cambodia  | 128                   | 0                         | 0            | 0                | Sporadic cases                              | 1                             |
| Lao People's Democratic Republic                  | 19                    | 0                         | 0            | 0                | Sporadic cases                              | 64                            |
| Fiji  | 18                    | 0                         | 0            | 0                | Sporadic cases                              | 56                            |
| Papua New Guinea                                  | 8                     | 0                         | 0            | 0                | Sporadic cases                              | 54                            |
| Territories <sup>ii</sup>                         |                       |                           |              |                  |   |                               |
| Guam  | 178                   | 1                         | 5            | 0                | Clusters of cases                           | 0                             |
| French Polynesia                                  | 60                    | 0                         | 0            | 0                | Sporadic cases                              | 41                            |
| Northern Mariana Islands<br>(Commonwealth of the) | 30                    | 0                         | 2            | 0                | Pending                                     | 6                             |
| New Caledonia                                     | 21                    | 0                         | 0            | 0                | Sporadic cases                              | 6                             |
| Subtotal for all regions                          | 7 941 050             | 118 502                   | 434 783      | 3 255            |   |                               |
| Other*  | 741                   | 0                         | 13           | 0                | Not applicable                              | -                             |
| Grand total                                       | 7 941 791             | 118 502                   | 434 796      | 3 255            |   |                               |

<sup>\*\*</sup>See Annex 1 for data, table and figure notes.

### Technical guidance and other resources

- To view all technical guidance documents regarding COVID-19, please go to this webpage.
- Updates from WHO regional offices
  - WHO AFRO
    WHO EMRO
    WHO EURO
    WHO WPRO
- Research and Development
- Online courses on COVID-19 and in additional national languages
- The Strategic Preparedness and Response Plan (SPRP) outlining the support the international community can provide to all countries to prepare and respond to the virus
- WHO Coronavirus Disease (COVID-19) Dashboard
- Weekly COVID-19 Operations Updates

#### Recommendations and advice for the public

- Protect yourself
- Questions and answers
- Travel advice
- <u>EPI-WIN</u>: tailored information for individuals, organizations and communities

#### Case definitions

WHO periodically updates the <u>Global Surveillance for human infection with coronavirus disease (COVID-19)</u> document which includes surveillance definitions.

#### **Definition of COVID-19 death**

A COVID-19 death is defined for surveillance purposes as a death resulting from a clinically compatible illness in a probable or confirmed COVID-19 case, unless there is a clear alternative cause of death that cannot be related to COVID-19 disease (e.g. trauma). There should be no period of complete recovery between the illness and death.

Further guidance for certification and classification (coding) of COVID-19 as cause of death is available <a href="here">here</a> and <a href="here">here</a>.

# Annex 1: Data, table and figure notes

Caution must be taken when interpreting all data presented. Differences are to be expected between information products published by WHO, national public health authorities, and other sources using different inclusion criteria and different data cut-off times. While steps are taken to ensure accuracy and reliability, all data are subject to continuous verification and change. Case detection, definitions, testing strategies, reporting practice, and lag times differ between countries/territories/areas. These factors, amongst others, influence the counts presented, with variable underestimation of true case and death counts, and variable delays to reflecting these data at global level.

The designations employed, and the presentation of these materials do not imply the expression of any opinion whatsoever on the part of WHO concerning the legal status of any country, territory or area or of its authorities, or concerning the delimitation of its frontiers or boundaries. Dotted and dashed lines on maps represent approximate border lines for which there may not yet be full agreement. Countries, territories and areas are arranged under the administering WHO region.

The mention of specific companies or of certain manufacturers' products does not imply that they are endorsed or recommended by WHO in preference to others of a similar nature that are not mentioned. Errors and omissions excepted, the names of proprietary products are distinguished by initial capital letters.

[1] All references to Kosovo should be understood to be in the context of the United Nations Security Council resolution 1244 (1999). In the map, number of cases of Serbia and Kosovo (UNSCR 1244, 1999) have been aggregated for visualization purposes.

Counts reflect laboratory-confirmed cases and deaths, based on <u>WHO case</u> <u>definitions</u>, unless stated otherwise (see Country, territory, or area-specific updates and errata), and include both domestic and repatriated cases.

Other\*: includes cases reported from international conveyances.

Due to the recent trend of countries conducting data reconciliation exercises which remove large numbers of cases or deaths from their total counts, WHO will now display such data as negative numbers in the "new cases" / "new deaths" columns as appropriate. This will aid readers in identifying when such adjustments occur. When additional details become available that allow the subtractions to be suitably apportioned to previous days, graphics will be updated accordingly. Prior situation reports will not be edited; see <a href="covid19.who.int">covid19.who.int</a> for the most up-to-date data.

#### Additional table notes

<sup>i</sup> Transmission classification is based on a process of country/territory/area self-reporting. Classifications are reviewed on a weekly basis and may be revised as new information becomes available. and. Differing degrees of transmission may be present within countries/territories/areas; classification is based on the highest category reported within a country/territory/area. Categories:

- No cases: with no confirmed cases
- Sporadic cases: with one or more cases, imported or locally detected
- Clusters of cases: experiencing cases, clustered in time, geographic location and/or by common exposures
- Community transmission: experiencing larger outbreaks of local transmission defined through an assessment of factors including, but not limited to: large numbers of cases not linkable to transmission chains; large numbers of cases from sentinel lab surveillance; and/or multiple unrelated clusters in several areas of the country/territory/area
- Pending: transmission classification has not been reported to WHO

ii "Territories" include territories, areas, overseas dependencies and other jurisdictions of similar status.

#### Country, territory, or area-specific updates and errata

 Note: 16 June 2020, Beijing, China: The investigation of a cluster of COVID-19 cases in Beijing associated with a wholesale market continues. As of 16 June, 10AM CEST, Chinese authorities have reported a total of 108 cases since 11 June, including 2 linked cases in Liaoning Province. WHO is closely monitoring the situation and is in close contact with national authorities in China.