
Myanmar: CHIN Nutrition Cluster Dashboard 2022 as of August 2022

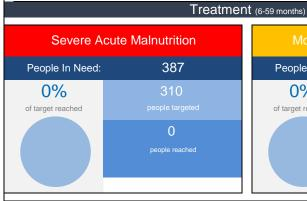
CLUSTER OBJECTIVES



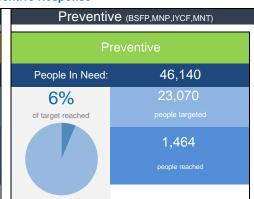
- Specific Objective 1: Children and women with acute malnutrition access appropriate management services.
- Specific objective 2: Nutritionally vulnerable children and women access preventivenutrition-specific services.

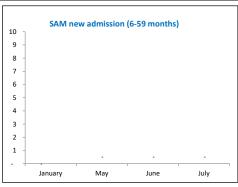


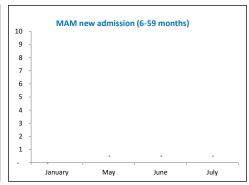
Nutrition Response is Broken Down into Treatment and Preventive Response

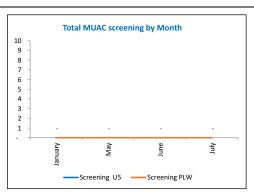












| MNT PLW Reached | 0 | MNP 6-59 Reached | 0 |
|----------------------|------|----------------------|------|
| MNT PLW Target | 8186 | MNP 6-59 Target | 1488 |
| Percentage to target | 0% | Percentage to target | 0 |
| | | | |
| BSFP PLW Reached | 280 | BSFP 6-59 Reached | 118 |
| BSFP PLW Target | 327 | BSFP 6-59 Target | 655 |
| Percentage to target | 86% | Percentage to target | 1819 |
| | | | |
| IYCF PLW Reached | 0 | TSFP PLW Reached | 0 |
| IYCF PLW Target | 8186 | TSFP PLW Target | 511 |
| Percentage to target | 0% | Percentage to target | 09 |

| | • | | | | | |
|--------|---------|-------------------------------|----------------------------|-----------|--|--|
| 100% — | | | | | | |
| 90% — | | SPHERE stds Min Cure rate 75% | | | | |
| 80% — | | | | | | |
| 70% — | | | | | | |
| 60% — | | | | | | |
| 50% | | | | | | |
| 40% | | | | | | |
| 30% | | | PHERE stds Max Defaulter | rata 1E9/ | | |
| 20% | | | PHENE SLUS IVIAX DEIAUILEI | 1ate 15% | | |
| 10% | 0% | 0% | 0% | 0% | | |
| 0% | | | | | | |
| | Cured % | Defaulters % | Non respondents % | Dead % | | |



Updated Date: 19 Septembert 2022 | Data sources: Nutrition Sector

Reporting Partners: PHCD, TSD, WFP