

MOORE STEPHENS

MYANMAR EXTRACTIVE INDUSTRIES TRANSPARENCY INITIATIVE (MEITI)

EITI REPORT FOR THE PERIOD APRIL 2015 - MARCH 2016

OIL, GAS AND MINING SECTORS

March 2018



This Report has been prepared at the request of the Multi-Stakeholder Group (MSG) charged with the implementation of the Extractive Industries Transparency Initiative in Myanmar. The views expressed in the report are those of the Independent Administrator and in no way reflect the official opinion of the MEITI. This report has been prepared exclusively for use by the Multi-Stakeholder Group and must not be used by other parties, nor for any purposes other than those for which it is intended.

Table of Contents

INTR		7
Extra	ctive Industries Transparency Initiative (EITI)	7
EITI i	n Myanmar	7
Objec	ctive	7
Natur	re and extent of our work	7
1.	EXECUTIVE SUMMARY	9
1.1.	Revenue generated from the extractive sector	9
1.2.	Production and exports	12
1.3.	Scope of the data collection and reconciliation	16
1.4.	Comprehensiveness and reliability of data	17
1.5.	Summary of the reconciliation results	19
1.6.	Findings and recommendations	28
2.	APPROACH AND METHODOLOGY	29
2.1.	Scoping Study	29
2.2.	Data collection	29
2.3.	Reconciliation and investigation of discrepancies	
2.4.	Reliability and credibility of data reported	
2.5.	Basis and period of reporting	32
2.6.	Procedures for the management and protection of the collected data	32
3.	CONTEXTUAL INFORMATION ON THE EXTRACTIVE INDUSTRY	34
3.1.	Extractive sector in Myanmar	34
3.2.	Oil and Gas sector	
3.3.	Mining sector	59
3.4.	Budget process and public finance and revenues management reforms.	91
3.5.	Fiscal devolution	
3.6.	Revenues collection, revenues allocation and subsidies	
3.7.	Beneficial ownership	
3.8.	Audit and assurance practices in Myanmar	
3.9.	Contribution to the Economy	
4.	DETERMINATION OF THE RECONCILIATION SCOPE	120
4.1.	Selection of payment flows	
4.2.	Selection of reporting entities	

5.		129
5.1.	Payments of Oil & Gas companies	. 129
5.2.	Payments of Gems and Jade companies	. 136
5.3.	Payments of other minerals companies	143
5.4.	Paiments of Oil and Gas Transportations Companies:	. 150
5.5.	Transfers from SOEs to MoPF	. 153
5.6.	Production and Exportation	. 154
5.7.	Reconciliation between EITI data and other sources of information	. 163
5.8.	Field visit verification	. 165
6.	OTHER INFORMATION	. 166
6.1.	Production and exports/Sold declared by SOEs	. 166
6.2.	Government receipts from companies not selected in the reconciliation scope	9 166
6.3.	Oil & gas transportation volume and tariff	. 168
6.4.	Revenues from the sale of the State's production share	. 168
6.5.	Transfers from SOEs to Government Agencies	170
6.6.	Social Expenditures and Infrastructure Provisions	. 170
6.7.	Quasi-fiscal expenditures	.171
6.8.	Loans and loan guarantees	173
6.9.	Infrastructure provisions and barter arrangements	. 174
7.	RECOMMENDATIONS	. 175
7.1.	Governance of the extractive revenues	. 175
7.2.	Management of the Gems and Jade sector	. 181
7.3	EITI implementation	. 183
APPE	ENDICES	203
Appe	ndix 1: Extractive companies profile	.204
Appe	ndix 2: Legal ownership	.211
Appe	ndix 3: Adjustments to Oil & Gas Sub-sector	.225
Appe	ndix 4: Adjustments to Gems & Jade Sub-sector	.229
Appe	ndix 5: Adjustments to Other minerals Sub-sector	.233
Appe	ndix 6: Production and export detail	.234
Appe	ndix 7: Reporting templates	.237
Appe	ndix 8: SOEs reconciliation sheets	.238
Appe	ndix 9: Payment flows description	243
Appe	ndix 10: Detail of Licenses	247
Appe	ndix 11: Award Process	248
Appe	ndix 12: Standard Terms and Conditions of Oil and Gas contracts	.249

Appendix 13: Oil & gas transportation volume and tariff2	58
Appendix 14: Detail of Submission of the Reporting templates by extractive companie	s260
Appendix 15: Breakdown of the social payments by beneficiary and by project2	64
Appendix 16: Extractive Revenues 2015-2016 disaggregated by revenue streams2	72
Appendix 17: Extractive Revenues 2015-2016 disaggregated by company2	73
Appendix 18: Reconciliation sheets by company2	74
Appendix 19: Situtaion of the Oil and Gas companies that did not submit Reporting Templates	75
Appendix 20: Bid criteria for the award of the Oil and Gas blocks2	76
Appendix 21: Participation of ME2 in the mining Joint Ventures2	77
Appendix 22: Gold in-kind debts of the Other Minerals companies due to ME2 as at 3 ⁻⁷ March 2016	
Appendix 23: Persons contacted or involved in the 2015-2016 MEITI reconciliation2	83

ASM Artisanal and Small-scale mining Bbl. Barrel BO Beneficial Ownership Bscf Billion Scf CD Custom Department IT Income Tax CSO Central Statistical Organization CSR Corporate Social Responsibility CT Commercial Tax DGSE Department of Geological Service and Mineral Exploration DHPP Department of Hydropower Planning DICA Directorate of Investment and Company Administration DMO Domestic Market Obligation DOM Department of Mines DPP Directorate of Defence Procurement EGSA Export Gas Sales Agreement EGTA Export Gas Transportation Agreement EITI Extractive Industries Transparency Initiative EVP Energy Planning Department EOEG Environmental Quality Emission Guideline EUR Euro FS Financial Statements GAAP Generally Accepted Accounting Principles GDP Gross Domestic Product GOUM Gas Pipeline Operating Agreement <	Glossary and	abbreviations
Bbl. Barrel BO Beneficial Ownership Bsof Billion Scf CD Custom Department IT Income Tax CSO Central Statistical Organization CSR Corporate Social Responsibility CT Commercial Tax DGSE Department of Geological Service and Mineral Exploration DHPP Department of Geological Service and Mineral Exploration DHPD Department of Geological Service and Mineral Exploration DMO Domestic Market Obligation DMO Domestic Market Obligation DMO Domestic Market Obligation DMO Domestic Market Obligation DMO Department of Mines DPP Directorate of Defence Procurement EGSA Export Gas Transparency Initiative ETT Extractive Industries Transparency Initiative EDE Energy Planning Department EQEG Environmental Quality Emission Guideline EUR Euro GPA Generally Accepted Accounting Principles GDP Gross Dome		
BO Beneficial Ownership Bscf Billion Scf CD Custom Department IT Income Tax CSO Central Statistical Organization CSR Corporate Social Responsibility CT Commercial Tax DGSE Department of Geological Service and Mineral Exploration DHPP Department of Hydropower Planning DICA Directorate of Investment and Company Administration DMO Domestic Market Obligation DMO Domestic Market Obligation DMO Domestic Market Obligation DERSA Export Gas Transportation Agreement EGTA Export Gas Transportation Agreement EUR Euro FS Financial Statements GAAP Generally Accepted Accounting Principles GDP Gross Domestic Product GOUM Government of Accountants IFRS International Federation of Accountants IFRS International Federation of Accountants IFRS International Colorganisation of Supreme Audit Institutions IOC		5
Bacf Billion Scf CD Custom Department IT Income Tax CSO Central Statistical Organization CSR Corporate Social Responsibility CT Commercial Tax DGSE Department of Geological Service and Mineral Exploration DHPP Department of deological Service and Mineral Exploration DMO Domestic Market Obligation DMO Domestic Market Obligation DMO Domestic Market Obligation DFP Directorate of Defence Procurement EGSA Export Gas Sales Agreement EGTA Export Gas Transportation Agreement EGTE Environmental Quality Emission Guideline EUR Euro FS Financial Statements GAAP Generally Accepted Accounting Principles GDP Gress Domestic Product GOA Gas Pipeline Operating Agreement GPOA Gas Pipeline Operating Agreement IFRC International Financial Reporting Standards INTOSAI International Company IFRC International Come		
CD Custom Department IT Income Tax CSO Central Statistical Organization CSR Corporate Social Responsibility CT Commercial Tax DGSE Department of Geological Service and Mineral Exploration DHPP Department of Hydropower Planning DICA Directorate of Investment and Company Administration DMO Domestic Market Obligation DMO Department of Geological Service and Mineral Exploration DPP Directorate of Defence Procurement EGSA Export Gas Sales Agreement EGTA Export Gas Sales Agreement EQEG Environmental Quality Emission Guideline EUR Euro FS Financial Statements GAAP Generally Accepted Accounting Principles GDU Grows Domestic Product GOUM Gas Pipeline Operating Agreement IFAC International Federation of Accountants IFRS International Federation of Accountants IFRS International Federation of Accountants IFRC International Federation of Accountants IFRC International Fede		· ·
IT Income Tax CSO Central Statistical Organization CSR Corporate Social Responsibility CT Commercial Tax DGSE Department of Geological Service and Mineral Exploration DHPP Department of Mydropower Planning DICA Directorate of Investment and Company Administration DMO Domestic Market Obligation DoM Department of Mines DPP Directorate of Defence Procurement EGSA Export Gas Sales Agreement EGTA Export Gas Transportation Agreement EITI Extractive Industries Transparency Initiative EPD Energy Planning Department EQEG Environmental Quality Emission Guideline EUR Euro GDP Generally Accepted Accounting Principles GDP Government of the Union of Myanmar GPOA Gas Pipeline Operating Agreement IFAC International Organisation of Supreme Audit Institutions IOC International Greetorents		
CSO Central Statistical Organization CSR Corporate Social Responsibility CT Commercial Tax DGSE Department of Geological Service and Mineral Exploration DHPP Department of Hydropower Planning DICA Directorate of Investment and Company Administration DMO Domestic Market Obligation DMO Department of Mines DPP Directorate of Defence Procurement EGSA Export Gas Sales Agreement EITI Extractive Industries Transparency Initiative EVR Energy Planning Department EQG Environmental Quality Emission Guideline EUR Euro FS Financial Statements GAAP Generally Accepted Accounting Principles GDP Gross Domestic Product GOUM Government of the Union of Myanmar GPOA Gas Pipeline Operating Agreement IFAC International Federation of Accountants IFRS International Organisation of Supreme Audit Institutions IOC International Organisation of Supreme Audit Institutions IOC International Organisation of Supreme Audit Institutions	-	•
CSR Corporate Social Responsibility CT Commercial Tax DGSE Department of Geological Service and Mineral Exploration DHPP Department of Mydropower Planning DICA Directorate of Investment and Company Administration DMO Domestic Market Obligation DoM Department of Mines DPP Directorate of Defence Procurement EGSA Export Gas Sales Agreement EGTA Export Gas Transportation Agreement EITI Extractive Industries Transparency Initiative EPD Energy Planning Department EQEG Environmental Quality Emission Guideline EUR Euro FS Financial Statements GAAP Government of the Union of Myanmar GPOA Gas Pipeline Operating Agreement GPOA Gas Pipeline Operating Agreement GPOA Gas Pipeline Operating Standards INTOSAI International Financial Reporting Standards INTOSAI International Financial Statements IGC International Organisation of Supreme Audit Institutions IOC International Financial Statements <t< td=""><td></td><td></td></t<>		
CTCommercial TaxDGSEDepartment of Hydropower PlanningDHPPDepartment of Hydropower PlanningDICADirectorate of Investment and Company AdministrationDMODomestic Market ObligationDoMDepartment of MinesDPPDirectorate of Defence ProcurementEGSAExport Gas Sales AgreementEGTAExport Gas Transportation AgreementEITIExtractive Industries Transparency InitiativeEPDEnergy Planning DepartmentEQGGEnvironmental Quality Emission GuidelineEUREuroFSFinancial StatementsGAAPGenerally Accepted Accounting PrinciplesGDDGovernment of the Union of MyanmarGPOAGas Pipeline Operating AgreementGPOAGas Pipeline Operating AgreementIFRSInternational Federation of AccountantsIFRSInternational Federation of AccountantsIFRSInternational Old CompanyIPRCImproved Petroleum Recovery ContractsIRDInternational Old CompanyIPRCMyanmar Accountang StandardsMASMyanmar Companies ActMEMyanmar Electric Power EnterpriseMGAMyanmar Electric Power EnterpriseMGEMyanmar Electric Power		
DGSE Department of Geological Service and Mineral Exploration DHPP Department of Hydropower Planning DICA Directorate of Investment and Company Administration DMO Domestic Market Obligation DoM Department of Mines DPP Directorate of Defence Procurement EGSA Export Gas Sales Agreement EGTA Export Gas Transportation Agreement EITI Extractive Industries Transporterol Initiative EPD Energy Planning Department EQEG Environmental Quality Emission Guideline EUR Euro FS Financial Statements GAAP Generally Accepted Accounting Principles GDP Gross Domestic Product GOUM Government of the Union of Myanmar GPOA Gas Pipeline Operating Agreement IFAC International Financial Reporting Standards INTOSAI International Organisation of Supreme Audit Institutions IOC International Oil Company IPRC Improved Petroleum Recovery Contracts IRD Internat Revenue Department <td< td=""><td></td><td></td></td<>		
DHPP Department of Hydropower Planning DICA Directorate of Investment and Company Administration DMO Domestic Market Obligation DoM Department of Mines DPP Directorate of Defence Procurement EGSA Export Gas Sales Agreement EGTT Extractive Industries Transparency Initiative EPD Energy Planning Department EQEG Environmental Quality Emission Guideline EUR Euro FS Financial Statements GAAP Generally Accepted Accounting Principles GDP Goss Domestic Product GOUM Government of the Union of Myanmar GPOA Gas Pipeline Operating Agreement IFAC International Federation of Accountants IFRS International Organisation of Supreme Audit Institutions IOC International Company IPRC Improved Petroleum Recovery Contracts<	• ·	
DICA Directorate of Investment and Company Administration DMO Domestic Market Obligation DoM Department of Mines DPP Directorate of Defence Procurement EGSA Export Gas Sales Agreement EGTA Export Gas Transportation Agreement EITI Extractive Industries Transparency Initiative EPD Energy Planning Department EQEG Environmental Quality Emission Guideline EUR Euro FS Financial Statements GAAP Generally Accepted Accounting Principles GDUM Government of the Union of Myanmar GPOA Gas Pipeline Operating Agreement IFRS International Federation of Accountants IFRS International Federation of Accountants IFRS International Organisation of Supreme Audit Institutions IOC International Graphy IPRC Improved Petroleum	-	
DMO Domestic Market Obligation DoM Department of Mines DPP Directorate of Defence Procurement EGSA Export Gas Sales Agreement EGTA Export Gas Transportation Agreement EITI Extractive Industries Transparency Initiative EPD Energy Planning Department EQEG Environmental Quality Emission Guideline EUR Euro FS Financial Statements GAAP Generally Accepted Accounting Principles GDP Gross Domestic Product GOUM Government of the Union of Myanmar GPOA Gas Pipeline Operating Agreement IFAC International Federation of Accountants IFRS International Federation of Accountants IRDC International Federation of Supreme Audit Institutions IOC International Organisation of Supreme Audit Institutions IOC International Corganisation of Supreme Audit Institutions IOC International Corganisation of Supreme Audit Institutions IOC International Corganisation of Supreme Audit Institutions INC Myanmar Accou		· · · · -
DoM Department of Mines DPP Directorate of Defence Procurement EGSA Export Gas Sales Agreement EGTA Export Gas Transportation Agreement EITI Extractive Industries Transparency Initiative EPD Energy Planning Department EQEG Environmental Quality Emission Guideline EUR Euro FS Financial Statements GAAP Generally Accepted Accounting Principles GDP Gross Domestic Product GOUM Government of the Union of Myanmar GPOA Gas Pipeline Operating Agreement GPOA Gas Pipeline Operating Agreement IFAC International Federation of Accountants INTOSAI International Organisation of Supreme Audit Institutions IOC International Organisation of Supreme Audit Institutions IOC Internal Revenue Department IT Income Tax JV(A) Joint Venture (Agreement) Kg Kigorams km2 Square kilometer MAC Myanmar Accountingy Standards MA		
DPPDirectorate of Defence ProcurementEGSAExport Gas Sales AgreementEGTAExport Gas Transportation AgreementEITIExtractive Industries Transparency InitiativeEPDEnergy Planning DepartmentEQEGEnvironmental Quality Emission GuidelineEUREuroFSFinancial StatementsGAAPGenerally Accepted Accounting PrinciplesGDPGross Domestic ProductGOUMGovernment of the Union of MyanmarGPOAGas Pipeline Operating AgreementGPAGas Pipeline Operating AgreementIFACInternational Federation of AccountantsIFRSInternational Federation of Supreme Audit InstitutionsIOCInternational Organisation of Supreme Audit InstitutionsIOCInternational Organisation of Supreme Audit InstitutionsITIncome TaxJV(A)Joint Venture (Agreement)KgKilogramskm2Square kilometerMACMyanmar Accountancy CouncilMASMyanmar Accountancy CouncilMAAMyanmar Accountancy CouncilMAAMyanmar Companies ActMEMining EnterpriseMEBMyanmar Electric Power EnterpriseMFRSMyanmar Electric Power EnterpriseMGEAMyanmar Gems and Jewelry Entrepreneurs Association (MGJEA)MICMyanmar Investment CommissionMICPAMyanmar Investment CommissionMICPAMyanmar Investment Law	-	
EGSAExport Gas Sales AgreementEGTAExport Gas Transportation AgreementEITIExtractive Industries Transparency InitiativeEPDEnergy Planning DepartmentEQEGEnvironmental Quality Emission GuidelineEUREuroFSFinancial StatementsGAAPGenerally Accepted Accounting PrinciplesGDPGross Domestic ProductGOUMGovernment of the Union of MyanmarGPOAGas Pipeline Operating AgreementGPOAGas Pipeline Operating AgreementIFACInternational Federation of AccountantsIFRSInternational Organisation of Supreme Audit InstitutionsIOCInternational Organisation of Supreme Audit InstitutionsIOCMyanmar Auditance for Transparency and AccountabilityMACMyanmar Auditance for Transparency and AccountabilityMAAMyanmar Alliance for Trans		
EGTAExport Gas Transportation AgreementEITIExtractive Industries Transparency InitiativeEPDEnergy Planning DepartmentEQEGEnvironmental Quality Emission GuidelineEUREuroFSFinancial StatementsGAAPGenerally Accepted Accounting PrinciplesGDWGovernment of the Union of MyanmarGPOAGas Pipeline Operating AgreementGPOAGas Pipeline Operating AgreementIFACInternational Financial Reporting StandardsINTOSAIInternational Financial Reporting StandardsINTOSAIInternational Oil CompanyIPRCImproved Petroleum Recovery ContractsIRDInternational StandardsIV(A)Joint Venture (Agreement)KgKilogramsKm2Square kilometerMACMyanmar Accounting StandardsMATAMyanmar Accounting StandardsMATAMyanmar Accounting StandardsMATAMyanmar Accounting StandardsMEBMyanmar Companies ActMEMining EnterpriseMEBMyanmar ElinMEPCMyanmar ElinMEPCMyanmar ElinMEPCMyanmar ElinMEPCMyanmar Elinancial Reporting StandardsMEGAMyanmar Elinancial Reporting StandardsMATAMyanmar Enoromic BankMECMyanmar Enoromic CorporationMEITMyanmar Elinancial Reporting StandardsMEAMyanmar Enoromic CorporationMEITMyanmar Enoromic CorporationMEIT <td></td> <td></td>		
EITIExtractive Industries Transparency InitiativeEITIExtractive Industries Transparency InitiativeEPDEnergy Planning DepartmentEQEGEnvironmental Quality Emission GuidelineEUREuroFSFinancial StatementsGAAPGenerally Accepted Accounting PrinciplesGDPGross Domestic ProductGOUMGovernment of the Union of MyanmarGPOAGas Pipeline Operating AgreementGPOAGas Pipeline Operating AgreementIFACInternational Federation of AccountantsIFRSInternational Organisation of Supreme Audit InstitutionsIOCInternational Oil CompanyIPRCImproved Petroleum Recovery ContractsIRDInternal Revenue DepartmentITIncome TaxJV(A)Joint Venture (Agreement)KgKilogramsKm2Square kilometerMACMyanmar Accounting StandardsMATAMyanmar Accounting StandardsMATAMyanmar Companies ActMEBMyanmar Companies ActMEBMyanmar Economic BankMECMyanmar Economic BankMECMyanmar Elertic Power EnterpriseMEBMyanmar Elertic Power EnterpriseMFRSMyanmar Gems and Jewelry Entrepreneurs Association (MGJEA)MICPAMyanmar Institute of Certified AccountantsMICPAMyanmar Investment CommissionMICPAMyanmar Investment Law		
EPDEnergy Planning DepartmentEQEGEnvironmental Quality Emission GuidelineEUREuroFSFinancial StatementsGAAPGenerally Accepted Accounting PrinciplesGDUGovernment of the Union of MyanmarGPOAGas Pipeline Operating AgreementGPOAGas Pipeline Operating AgreementIFACInternational Federation of AccountantsIFRSInternational Federation of AccountantsINTOSAIInternational Organisation of Supreme Audit InstitutionsIOCInternational Organisation of Supreme Audit InstitutionsIOCInternational Organisation of Supreme Audit InstitutionsINTOSAIInternational Organisation of Supreme Audit InstitutionsIOCInternational Organisation of Supreme Audit InstitutionsIOCInternational Organisation of Supreme Audit InstitutionsIOCInternational Organisation of Supreme Audit InstitutionsINTOSAIInternational Organisation of Supreme Audit InstitutionsIOCInternational Organisation of Supreme Audit InstitutionsIOCInternational Organisation of Supreme Audit InstitutionsIOCInternational Organisation of Supreme Audit InstitutionsINTOSAIInternational Organisation of Supreme Audit InstitutionsINTOInternational Organisation of Supreme Audit InstitutionsINTOKilogramsKm2Square kilometerMACMyanmar Accountancy CouncilMASMyanmar Accountants Companies ActMEBMyanmar Economic BankMECMyanmar Economi		· · · ·
EQEGEnvironmental Quality Emission GuidelineEUREuroFSFinancial StatementsGAAPGenerally Accepted Accounting PrinciplesGDPGross Domestic ProductGOUMGovernment of the Union of MyanmarGPOAGas Pipeline Operating AgreementGPOAGas Pipeline Operating AgreementIFACInternational Federation of AccountantsIFRSInternational Financial Reporting StandardsINTOSAIInternational Organisation of Supreme Audit InstitutionsIOCInternational Organisation of Supreme Audit InstitutionsIOCInternational Organisation of Supreme Audit InstitutionsINTOSAIInternational Organisation of Supreme Audit InstitutionsIOCInternational Organisation of Supreme Audit InstitutionsIOCInternational Organisation of Supreme Audit InstitutionsINTO SAIInternational Organisation of Supreme Audit InstitutionsIOCInternational Organisation of Supreme Audit InstitutionsINTO SAIInternational Organisation of Supreme Audit InstitutionsINTO Marcella Revenue DepartmentITITIncome TaxJV(A)Joint Venture (Agreement)KgKilogramskm2Square kilometerMACMyanmar Accountang CouncilMASMyanmar Accountang StandardsMATAMyanmar Companies ActMEMining EnterpriseMEBMyanmar Economic BankMECMyanmar Economic CorporationMEITIMyanmar Encol Reporting Standards <td< td=""><td></td><td>· · ·</td></td<>		· · ·
EUREuroFSFinancial StatementsGAAPGenerally Accepted Accounting PrinciplesGDPGross Domestic ProductGOUMGovernment of the Union of MyanmarGPOAGas Pipeline Operating AgreementGPOAGas Pipeline Operating AgreementIFACInternational Federation of AccountantsIFRSInternational Financial Reporting StandardsINTOSAIInternational Organisation of Supreme Audit InstitutionsIOCInternational Organisation of Supreme Audit InstitutionsIOCInternational Organisation of Supreme Audit InstitutionsINTOSAIInternational Organisation of Supreme Audit InstitutionsIQCInternational Organisation of Supreme Audit InstitutionsIRDInternational PropertiementITIncome TaxJV(A)Joint Venture (Agreement)KgKilogramsKm2Square kilometerMACMyanmar Accounting StandardsMATAMyanmar Economic BankMECMyanmar Economic CorporationMEEMyanmar Economic Corporation <td></td> <td></td>		
FSFinancial StatementsGAAPGenerally Accepted Accounting PrinciplesGDPGross Domestic ProductGOUMGovernment of the Union of MyanmarGPOAGas Pipeline Operating AgreementGPOAGas Pipeline Operating AgreementIFACInternational Federation of AccountantsIFRSInternational Federation of AccountantsINTOSAIInternational Organisation of Supreme Audit InstitutionsIOCInternational Organisation of Supreme Audit InstitutionsIOCInternational Organisation of Supreme Audit InstitutionsIVA)Joint Venture International Organisation of Supreme Audit InstitutionsIVCInternational Organisation of Supreme Audit InstitutionsIVCInternational Organisation of Supreme Audit InstitutionsIVCInternational Organisation of Supreme Audit InstitutionsIVA)Joint Venture International Organisation of Supreme Audit InstitutionsIVA)Internal Revenue DepartmentITIncome TaxJV(A)Joint Venture (Agreement)KgKilogramskm2Square kilometerMACMyanmar Accounting StandardsMATAMyanmar Accounting StandardsMATAMyanmar Companies ActMEMining EnterpriseMEBMyanmar Economic CorporationMETIMyanmar Economic CorporationMEPEMyanmar Electric Power EnterpriseMGEMyanmar Gems and Jewelry Entrepreneurs Association (MGJEA)MICPAMyanmar Investment CommissionMICPAMyanmar		· · · · · · · · · · · · · · · · · · ·
GAAPGenerally Accepted Accounting PrinciplesGDPGross Domestic ProductGOUMGovernment of the Union of MyanmarGPOAGas Pipeline Operating AgreementGPOAGas Pipeline Operating AgreementIFACInternational Federation of AccountantsIFRSInternational Financial Reporting StandardsINTOSAIInternational Organisation of Supreme Audit InstitutionsIOCInternational Organisation of Supreme Audit InstitutionsIOCInternational Organisation of Supreme Audit InstitutionsINTOSAIInternational Organisation of Supreme Audit InstitutionsIOCInternational Organisation of Supreme Audit InstitutionsIOCInternational Organisation of Supreme Audit InstitutionsINTOSAIInternational Organisation of Supreme Audit InstitutionsINCInternational Organisation of Supreme Audit InstitutionsIOCInternational Organisation of Supreme Audit InstitutionsINTOSAIInternational Organisation of Supreme Audit InstitutionsINCInternational Organisation of Supreme Audit InstitutionsINCInternational Organisation of Supreme Audit InstitutionsINTIncome TaxJV(A)Joint Venture (Agreement)KgKilogramsKm2Square kilometerMACMyanmar Accountancy CouncilMASMyanmar Accountancy CouncilMAAMyanmar Accountancy CouncilMAAMyanmar Companies ActMEMining EnterpriseMEBMyanmar Economic CorporationMEINMyan		
GDPGross Domestic ProductGOUMGovernment of the Union of MyanmarGPOAGas Pipeline Operating AgreementGPOAGas Pipeline Operating AgreementIFACInternational Federation of AccountantsIFRSInternational Financial Reporting StandardsINTOSAIInternational Organisation of Supreme Audit InstitutionsIOCInternational Oil CompanyIPRCImproved Petroleum Recovery ContractsIRDInternal Revenue DepartmentITIncome TaxJV(A)Joint Venture (Agreement)KgKilogramsKm2Square kilometerMACMyanmar Accountancy CouncilMASMyanmar Accounting StandardsMATAMyanmar Accounting StandardsMEBMyanmar Companies ActMEMining EnterpriseMECMyanmar Economic BankMECMyanmar Electric Power EnterpriseMFRSMyanmar Gems and Jewelry Entrepreneurs Association (MGJEA)MGEMyanmar Gems and Jewelry Entrepreneurs Association (MGJEA)MICPAMyanmar Investment CommissionMILMyanmar Investment Law		
GOUMGovernment of the Union of MyanmarGPOAGas Pipeline Operating AgreementGPOAGas Pipeline Operating AgreementIFACInternational Federation of AccountantsIFRSInternational Financial Reporting StandardsINTOSAIInternational Organisation of Supreme Audit InstitutionsIOCInternational Organisation of Supreme Audit InstitutionsIOCInternational Organisation of Supreme Audit InstitutionsIOCInternational Oil CompanyIPRCImproved Petroleum Recovery ContractsIRDInternal Revenue DepartmentITIncome TaxJV(A)Joint Venture (Agreement)KgKilogramskm2Square kilometerMACMyanmar Accountancy CouncilMASMyanmar Accounting StandardsMATAMyanmar Companies ActMEMining EnterpriseMEBMyanmar Economic BankMECMyanmar Economic CorporationMEIT1Myanmar Electric Power EnterpriseMFRSMyanmar Gems and Jewelry Entrepreneurs Association (MGJEA)MICPAMyanmar Investment CommissionMICPAMyanmar Investment Commission	-	
GPOAGas Pipeline Operating AgreementGPOAGas Pipeline Operating AgreementIFACInternational Federation of AccountantsIFRSInternational Financial Reporting StandardsINTOSAIInternational Organisation of Supreme Audit InstitutionsIOCInternational Organisation of Supreme Audit InstitutionsIDCInternational Problem Recovery ContractsIRDInternat Revenue DepartmentITIncome TaxJV(A)Joint Venture (Agreement)KgKilogramskm2Square kilometerMACMyanmar Accountancy CouncilMASMyanmar Accountancy CouncilMAAMyanmar Accounting StandardsMATAMyanmar Companies ActMEMining EnterpriseMEBMyanmar Economic CorporationMEITIMyanmar Electric Power EnterpriseMFRSMyanmar Financial Reporting StandardsMGEMyanmar Gems and Jewelry Entrepreneurs Association (MGJEA)MICMyanmar Investment CommissionMICPAMyanmar Institute of Certified Accountants<		
GPOAGas Pipeline Operating AgreementIFACInternational Federation of AccountantsIFRSInternational Financial Reporting StandardsINTOSAIInternational Organisation of Supreme Audit InstitutionsIOCInternational Oil CompanyIPRCImproved Petroleum Recovery ContractsIRDInternal Revenue DepartmentITIncome TaxJV(A)Joint Venture (Agreement)KgKilogramsKm2Square kilometerMACMyanmar Accountancy CouncilMASMyanmar Accounting StandardsMATAMyanmar Companies ActMEMining EnterpriseMEBMyanmar Economic BankMECMyanmar Electric Power EnterpriseMFRSMyanmar Financial Reporting StandardsMECMyanmar Economic BankMECMyanmar Economic BankMECMyanmar Economic Reporting StandardsMFRSMyanmar Electric Power EnterpriseMEBMyanmar Electric Power EnterpriseMFRSMyanmar Economic CorporationMICMyanmar Gems and Jewelry Entrepreneurs Association (MGJEA)MICMyanmar Gems and Jewelry Entrepreneurs Association (MGJEA)MICMyanmar Investment CommissionMILMyanmar Investment Law		
IFACInternational Federation of AccountantsIFRSInternational Financial Reporting StandardsINTOSAIInternational Organisation of Supreme Audit InstitutionsIOCInternational Oil CompanyIPRCImproved Petroleum Recovery ContractsIRDInternal Revenue DepartmentITIncome TaxJV(A)Joint Venture (Agreement)KgKilogramskm2Square kilometerMACMyanmar Accountancy CouncilMASMyanmar Accounting StandardsMATAMyanmar Companies ActMEMining EnterpriseMEBMyanmar Economic CorporationMEITIMyanmar ElTIMEPEMyanmar Electric Power EnterpriseMFRSMyanmar Gems EnterpriseMGEMyanmar Gems EnterpriseMGEMyanmar Gems and Jewelry Entrepreneurs Association (MGJEA)MICMyanmar Investment CommissionMICAMyanmar Investment Law		
IFRSInternational Financial Reporting StandardsINTOSAIInternational Organisation of Supreme Audit InstitutionsIOCInternational Oil CompanyIPRCImproved Petroleum Recovery ContractsIRDInternal Revenue DepartmentITIncome TaxJV(A)Joint Venture (Agreement)KgKilogramskm2Square kilometerMACMyanmar Accountancy CouncilMASMyanmar Accounting StandardsMAAAMyanmar Accounting StandardsMEMining EnterpriseMEMining EnterpriseMECMyanmar Economic BankMECMyanmar ElTIMEPEMyanmar Financial Reporting StandardsMGEMyanmar Gems and Jewelry Entrepreneurs Association (MGJEA)MICMyanmar Gems and Jewelry Entrepreneurs Association (MGJEA)MICAMyanmar Gems and Jewelry Entrepreneurs Association (MGJEA)MICAMyanmar Investment CommissionMILMyanmar Investment Law		
INTOSAIInternational Organisation of Supreme Audit InstitutionsIOCInternational Oil CompanyIPRCImproved Petroleum Recovery ContractsIRDInternal Revenue DepartmentITIncome TaxJV(A)Joint Venture (Agreement)KgKilogramskm2Square kilometerMACMyanmar Accountancy CouncilMASMyanmar Accounting StandardsMATAMyanmar Companies ActMEMining EnterpriseMEBMyanmar Economic BankMECMyanmar ElTIMEPEMyanmar Electric Power EnterpriseMFRSMyanmar Gems and Jewelry Entrepreneurs Association (MGJEA)MICMyanmar Gems and Jewelry Entrepreneurs Association (MGJEA)MICMyanmar Institute of Certified AccountantsMILMyanmar Investment Law	-	
IOCInternational Oil CompanyIPRCImproved Petroleum Recovery ContractsIRDInternal Revenue DepartmentITIncome TaxJV(A)Joint Venture (Agreement)KgKilogramskm2Square kilometerMACMyanmar Accountancy CouncilMASMyanmar Accounting StandardsMATAMyanmar Companies ActMEMining EnterpriseMEBMyanmar Economic BankMECMyanmar Economic CorporationMEITIMyanmar Electric Power EnterpriseMFRSMyanmar Financial Reporting StandardsMGEMyanmar Gems and Jewelry Entrepreneurs Association (MGJEA)MICMyanmar Investment CommissionMICPAMyanmar Institute of Certified AccountantsMILMyanmar Investment Law		
IPRCImproved Petroleum Recovery ContractsIRDInternal Revenue DepartmentITIncome TaxJV(A)Joint Venture (Agreement)KgKilogramskm2Square kilometerMACMyanmar Accountancy CouncilMASMyanmar Accounting StandardsMATAMyanmar Accounting StandardsMATAMyanmar Companies ActMEMining EnterpriseMEBMyanmar Economic BankMECMyanmar Economic CorporationMEITIMyanmar ElITIMEPEMyanmar Electric Power EnterpriseMFRSMyanmar Gems EnterpriseMGEMyanmar Gems and Jewelry Entrepreneurs Association (MGJEA)MICMyanmar Investment CommissionMICPAMyanmar Investment Law	-	
IRDInternal Revenue DepartmentITIncome TaxJV(A)Joint Venture (Agreement)KgKilogramskm2Square kilometerMACMyanmar Accountancy CouncilMASMyanmar Accounting StandardsMATAMyanmar Alliance for Transparency and AccountabilityMCAMyanmar Companies ActMEMining EnterpriseMEBMyanmar Economic BankMECMyanmar ElTIMEPEMyanmar Electric Power EnterpriseMFRSMyanmar Financial Reporting StandardsMGEMyanmar Gems and Jewelry Entrepreneurs Association (MGJEA)MICMyanmar Investment CommissionMICPAMyanmar Institute of Certified AccountantsMILMyanmar Investment Law		· ·
ITIncome TaxJV(A)Joint Venture (Agreement)KgKilogramskm2Square kilometerMACMyanmar Accountancy CouncilMASMyanmar Accounting StandardsMATAMyanmar Alliance for Transparency and AccountabilityMCAMyanmar Companies ActMEMining EnterpriseMEBMyanmar Economic BankMECMyanmar Economic CorporationMEITIMyanmar ElTIMEPEMyanmar Electric Power EnterpriseMFRSMyanmar Gems EnterpriseMGEMyanmar Gems and Jewelry Entrepreneurs Association (MGJEA)MICMyanmar Investment CommissionMICPAMyanmar Institute of Certified AccountantsMILMyanmar Investment Law	-	
JV(A)Joint Venture (Agreement)KgKilogramskm2Square kilometerMACMyanmar Accountancy CouncilMASMyanmar Accounting StandardsMATAMyanmar Alliance for Transparency and AccountabilityMCAMyanmar Companies ActMEMining EnterpriseMEBMyanmar Economic BankMECMyanmar Economic CorporationMEITIMyanmar Electric Power EnterpriseMFSMyanmar Gems EnterpriseMGEMyanmar Gems EnterpriseMGEMyanmar Gems and Jewelry Entrepreneurs Association (MGJEA)MICMyanmar Investment CommissionMILMyanmar Investment Law		· ·
KgKilogramskm2Square kilometerMACMyanmar Accountancy CouncilMASMyanmar Accounting StandardsMATAMyanmar Alliance for Transparency and AccountabilityMCAMyanmar Companies ActMEMining EnterpriseMEBMyanmar Economic BankMECMyanmar Economic CorporationMEITIMyanmar Electric Power EnterpriseMFRSMyanmar Electric Power EnterpriseMFRSMyanmar Gems EnterpriseMGEMyanmar Gems and Jewelry Entrepreneurs Association (MGJEA)MICMyanmar Institute of Certified AccountantsMILMyanmar Investment Law		
km2Square kilometerMACMyanmar Accountancy CouncilMASMyanmar Accounting StandardsMATAMyanmar Alliance for Transparency and AccountabilityMCAMyanmar Companies ActMEMining EnterpriseMEBMyanmar Economic BankMECMyanmar Economic CorporationMEITIMyanmar ElITIMEPEMyanmar Electric Power EnterpriseMFRSMyanmar EnterpriseMFRSMyanmar EnterpriseMFRSMyanmar Electric Power EnterpriseMFRSMyanmar Gems EnterpriseMGEMyanmar Gems and Jewelry Entrepreneurs Association (MGJEA)MICPAMyanmar Investment CommissionMILMyanmar Investment Law		
MACMyanmar Accountancy CouncilMASMyanmar Accounting StandardsMATAMyanmar Alliance for Transparency and AccountabilityMCAMyanmar Companies ActMEMining EnterpriseMEBMyanmar Economic BankMECMyanmar Economic CorporationMEITIMyanmar ElTIMEPEMyanmar Electric Power EnterpriseMFRSMyanmar Financial Reporting StandardsMGEMyanmar Gems EnterpriseMGEAMyanmar Gems and Jewelry Entrepreneurs Association (MGJEA)MICPAMyanmar Investment CommissionMILMyanmar Investment Law	Kg	Kilograms
MASMyanmar Accounting StandardsMATAMyanmar Alliance for Transparency and AccountabilityMCAMyanmar Companies ActMEMining EnterpriseMEBMyanmar Economic BankMECMyanmar Economic CorporationMEITIMyanmar ElTIMEPEMyanmar Electric Power EnterpriseMFRSMyanmar Financial Reporting StandardsMGEMyanmar Gems EnterpriseMGIEAMyanmar Gems and Jewelry Entrepreneurs Association (MGJEA)MICMyanmar Investment CommissionMICPAMyanmar Investment Law		•
MATAMyanmar Alliance for Transparency and AccountabilityMCAMyanmar Companies ActMEMining EnterpriseMEBMyanmar Economic BankMECMyanmar Economic CorporationMEITIMyanmar ElTIMEPEMyanmar Electric Power EnterpriseMFRSMyanmar Financial Reporting StandardsMGEMyanmar Gems EnterpriseMGEMyanmar Gems and Jewelry Entrepreneurs Association (MGJEA)MICMyanmar Investment CommissionMICPAMyanmar Investment Law		
MCAMyanmar Companies ActMEMining EnterpriseMEBMyanmar Economic BankMECMyanmar Economic CorporationMEITIMyanmar ElTIMEPEMyanmar Electric Power EnterpriseMFRSMyanmar Financial Reporting StandardsMGEMyanmar Gems EnterpriseMGJEAMyanmar Gems and Jewelry Entrepreneurs Association (MGJEA)MICMyanmar Investment CommissionMICPAMyanmar Investment Law	MAS	
MEMining EnterpriseMEBMyanmar Economic BankMECMyanmar Economic CorporationMEITIMyanmar Elotric CorporationMEPEMyanmar Electric Power EnterpriseMFRSMyanmar Electric Power EnterpriseMGEMyanmar Gems EnterpriseMGEMyanmar Gems and Jewelry Entrepreneurs Association (MGJEA)MICMyanmar Investment CommissionMICPAMyanmar Investment Law	MATA	
MEBMyanmar Economic BankMECMyanmar Economic CorporationMEITIMyanmar ElTIMEPEMyanmar Electric Power EnterpriseMFRSMyanmar Financial Reporting StandardsMGEMyanmar Gems EnterpriseMGJEAMyanmar Gems and Jewelry Entrepreneurs Association (MGJEA)MICMyanmar Investment CommissionMICPAMyanmar Institute of Certified AccountantsMILMyanmar Investment Law		
MECMyanmar Economic CorporationMEITIMyanmar EITIMEPEMyanmar Electric Power EnterpriseMFRSMyanmar Financial Reporting StandardsMGEMyanmar Gems EnterpriseMGJEAMyanmar Gems and Jewelry Entrepreneurs Association (MGJEA)MICMyanmar Investment CommissionMICPAMyanmar Institute of Certified AccountantsMILMyanmar Investment Law	ME	Mining Enterprise
MEITIMyanmar EITIMEPEMyanmar Electric Power EnterpriseMFRSMyanmar Financial Reporting StandardsMGEMyanmar Gems EnterpriseMGJEAMyanmar Gems and Jewelry Entrepreneurs Association (MGJEA)MICMyanmar Investment CommissionMICPAMyanmar Institute of Certified AccountantsMILMyanmar Investment Law	MEB	Myanmar Economic Bank
MEPEMyanmar Electric Power EnterpriseMFRSMyanmar Financial Reporting StandardsMGEMyanmar Gems EnterpriseMGJEAMyanmar Gems and Jewelry Entrepreneurs Association (MGJEA)MICMyanmar Investment CommissionMICPAMyanmar Institute of Certified AccountantsMILMyanmar Investment Law	MEC	Myanmar Economic Corporation
MFRSMyanmar Financial Reporting StandardsMGEMyanmar Gems EnterpriseMGJEAMyanmar Gems and Jewelry Entrepreneurs Association (MGJEA)MICMyanmar Investment CommissionMICPAMyanmar Institute of Certified AccountantsMILMyanmar Investment Law	MEITI	5
MGEMyanmar Gems EnterpriseMGJEAMyanmar Gems and Jewelry Entrepreneurs Association (MGJEA)MICMyanmar Investment CommissionMICPAMyanmar Institute of Certified AccountantsMILMyanmar Investment Law	MEPE	· ·
MGJEAMyanmar Gems and Jewelry Entrepreneurs Association (MGJEA)MICMyanmar Investment CommissionMICPAMyanmar Institute of Certified AccountantsMILMyanmar Investment Law	MFRS	
MICMyanmar Investment CommissionMICPAMyanmar Institute of Certified AccountantsMILMyanmar Investment Law	MGE	Myanmar Gems Enterprise
MICPA Myanmar Institute of Certified Accountants MIL Myanmar Investment Law	MGJEA	Myanmar Gems and Jewelry Entrepreneurs Association (MGJEA)
MIL Myanmar Investment Law	MIC	Myanmar Investment Commission
	MICPA	Myanmar Institute of Certified Accountants
	MIL	Myanmar Investment Law
	ММК	

Glossary and a	abbreviations
MMscf	Million scf
MNPED	Ministry of National Planning and Economic Development
MNRMC	Minerals and Natural Resources Management Committee
MOECAF	Ministry of Environmental Conservation and Forestry
MoEE	Ministry of Electricity and Energy
MOGE	Myanma Oil & Gas Enterprise (Ministry of Energy)
MONREC	Ministry of Natural Resources and Environmental Conservation
MoPF	Ministry of Planning and Finance
MPE	Myanmar Petrochemical Enterprise
MPPE	Myanmar Petroleum Products Enterprise
Mscf	Thousand scf
MSG	Multi-Stakeholder Group
MSMCE	Myanmar Salt and Marine Chemical Enterprise
MT	Metric Tons
n/a	Not applicable
n/c	Not communicated
OAG	Office of the Auditor General of the Union
OGPD	Oil and Gas Planning Department
Oz T	troy ounce
PAC	Public Accounts Committee
PCC	Performance Compensation Contracts
PFM	Public Finance Management
PSC	Production Sharing Contract
scf	Cubic Feet
SEE	State Economic Enterprise
SME	Small and Medium Enterprises
SOE	State-Owned Enterprise
THB	Thai Baht
ToR	Terms of Reference
Tscf	Trillion Cubic Feet
UMEHL	Union of Myanmar Economic Holdings Ltd.
US \$-USD	United States dollars

INTRODUCTION

Extractive Industries Transparency Initiative (EITI)¹

The Extractive Industries Transparency Initiative (EITI) is a global Standard to promote open and accountable management of natural resources. It seeks to strengthen government and company systems, inform public debates and enhance trust. In each implementing country it is supported by a coalition of governments, companies and civil society organisations working together.

The Extractive Industries Transparency Initiative (EITI) was first announced at the World Summit on Sustainable Development in Johannesburg in 2002 (the Earth Summit 2002) and was officially launched in London in 2003. EITI is currently being implemented in 51 countries in Africa, Asia, Europe and America.

The EITI Standard sets out the requirements which countries need to meet in order to be recognised, first as an EITI Candidate and ultimately as an EITI compliant country. The Standard is overseen by the international EITI Board, which comprises members from Governments, companies and civil society organisations.

EITI in Myanmar²

Myanmar joined EITI on instructions from its President at the end of 2012. Myanmar submitted its application to become an 'EITI Candidate' country to the EITI Board in May 2014. At its 27th meeting in Mexico in July 2014, the EITI Board approved Myanmar's candidacy application, and granted Myanmar until January 2016 to produce its first EITI Report.

Myanmar published its first EITI report for the period from April 2013 to March 2014 in December 2015.

On 19 December 2016, the Union Government formally appointed the Myanmar EITI Leading Committee composed of the Minister of Planning and Finance (MOPF) as Chair, the Minister of Natural Resources and Conservation and the Minister of Energy and Electricity as members, and the Deputy Minister of MOPF as Secretary. The Renaissance Institute was appointed as the National Coordination Office.

A new MEITI Multi-Stakeholder Group (MSG) was set up on 23 March 2017, comprising 7 Government representatives, 7 private sector representatives and 9 civil society representatives.

On 7 March 2017, the EITI International Board approved MEITI's request for extension of deadlines, setting 31 March 2018 as the deadline for the publication of its second and third EITI Reports, and 1 July 2018 as the commencement date for their Validation.

Objective

The purpose of this Report is to reconcile the data provided by companies operating in the extractive sector (hereafter referred to as "Companies") with the data provided by relevant Government Ministries and Bodies (hereinafter referred to as "Government Agencies").

The overall objectives of the reconciliation exercise are to assist the Government of Myanmar in identifying the positive contribution that extractive sector makes to the economic and social development of the country and to realise their potential through improved resource governance that encompasses and fully implements the principles and criteria of the Extractive Industries Transparency Initiative.

According to MSG's decision, the extractive sectors to be covered by this report are oil and gas, gems and jade, other minerals and pearls.

Nature and extent of our work

¹ Source: https://eiti.org/eiti

² Source : http://myanmareiti.org/what-eiti

We have performed our work in accordance with the International Auditing Standards applicable to related services (ISRS 4400 Engagements to perform agreed upon procedures regarding Financial Information). The procedures performed were those set out in the terms of reference as set out in the Request for Proposal and approved by MSG.

The reconciliation procedures carried out were not designed to constitute an audit or review in accordance with International Standards on Auditing or International Standards on Review Engagements and as a result we do not express any assurance on the transactions beyond the explicit statements set out in this report. Had we performed additional procedures other matters might have come to our attention that would have been reported to you.

The report consists of seven (7) chapters presented as follows:

- Executive summary;
- Methodology and approach to the reconciliation process;
- Description of the contextual information on the industry;
- Determination of the reconciliation scope;
- Reconciliation results of reported data;
- Other information disclosed; and
- Findings, recommendations for improvement of future reconciliation processes.

Reported data disaggregated by individual companies, Government Agencies and revenue streams, are included as Appendices to the report. The amounts in this report are stated in Myanmar Kyat (MMK), unless otherwise stated.

Our report incorporates information received up to 19 January 2018. Any information received after this date has not been included in the report.

1. EXECUTIVE SUMMARY

This report summarises information about the reconciliation of fiscal and non-fiscal revenues from the extractive sector in Myanmar as part of the implementation of the Extractive Industries Transparency Initiative (EITI). In addition, this report includes the reconciliation of revenues collected by State-Owned Enterprises (SOEs) from extractive companies and cash flows contributed by SOEs to the State's budget.

As agreed by MSG during their meeting held on 2 October 2017, the extractive sector covered by the present reconciliation includes three sub-sectors Oil and Gas, Gems and Jade, other minerals and pearls.

1.1. Revenue generated from the extractive sector

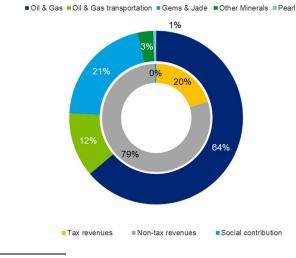
The receipts reported by the Government Agencies during the period from 1 April 2015 to 31 March 2016, after reconciliation, are summarised as follows:

Direct payments made by extractive companies³

Total revenue collected from the extractive companies amounted to MMK **3,404,469** million⁴ for the fiscal year 2015-2016. The revenue stream from the extractive sector is made up of 76% of revenues from the Oil and Gas sub-sector (including Oil and Gas transportation) while Gems and Jade and other minerals represent 21% and 3% respectively. Details of these revenues streams is set out in the table below:

Table n°1: Myanmar	Extractive revenues	bv sub-sector

Sub-sector	Tax revenues⁵	Non-tax revenues ⁶	Social payments ⁷	Total revenues	%
Oil & Gas	72,771	2,091,934	6,606	2,171,310	64%
Oil & Gas transportation	235,149	168,665	4,793	408,607	12%
Gems & Jade	345,695	362,041	72	707,808	21%
Other Minerals	31,538	63,896	3,149	98,583	3%
Pearl	-	18,161	-	18,161	1%
Total	685,153	2,704,696	14,620	3,404,469	100%



Graphic 1: Relative size of revenue stream and sub-sectors

³ This does not include transfers and payments made by SOEs to the State Budget Account

⁴ Source: EITI Data reported by Government Agencies after adjustments

⁵ Tax revenues include the extractive companies' tax payments and customs duties

⁶ Non-tax revenues include the revenues collected by the SOEs

⁷ The social payments include the extractive companies' in-kind and cash social contributions

EITI figures indicate that in fiscal year 2015/16, oil, gas and mining SOEs collected 79% (MMK **2,688,634** million) of revenues received from extractive companies. The largest of them, the Myanma Oil and Gas Enterprise (MOGE) alone accounted for almost 66% of extractive revenues.

Details of revenues by Government Agency and by source of revenues is set out in the table below⁸:

					Figures in m	illion MMK
		Rev	enues received f	rom extractive	e sector ⁹	
	SOE	DoM	Forest Department	IRD- Customs	Social payments	Total
Oil & Gas sub-sector	2,260,598	-	-	307,920	11,399	2,579,917
Sale of the state's share of production – Production Split	1,149,693	-	-	-	-	1,149,693
Oil and Gas companies	942,240	-	-	72,771	6,606	1,021,617
Oil and Gas transportation companies	168,665	-	-	235, 149	4,793	408,607
Gems & Jade sub-sector	362,041	-	-	345,695	72	707,808
Sale of the state's share of production - Sale Split	74,919	-	-	-	-	74,919
Gems and Jade companies	287,122	-	-	345,695	72	632,889
Other Minerals sub-sector	47,833	3,146	11,918	32,536	3,149	98,582
ME1	10,813	59	555	1,765	-	13,192
Sale of the state's share of production - Sale Split	3,699	-	-	-	-	3,699
Companies under ME 1	7,114	59	555	1,765	-	9,493
ME2	30,076	11	1,043	2,103	3,060	36,292
Sale of the state's share of production - Sale Split	28,315	-	-	-	-	28,315
Companies under ME 2	1,760	11	1,043	2,103	3,060	7,977
ME3	6,944	83	9,571	3,725	89	20,411
Sale of the state's share of production - Sale Split	3,753	-	-	-	-	3,753
Companies under ME 3	3,191	83	9,571	3,725	89	16,658
Unilateral disclosure	-	2,993	750	24,944	-	28,686
Pearl sub-sector	18,161	-	-	-	-	18,161
Sale of the state's share of production	18,119	-	-	-	-	18,119
Pearl companies	42		-	-	-	42
Total	2,688,634	3,146	11,918	686,151	14,620	3,404,469

Table n°2: Collection of extractive revenues

The payments made by the extractive companies to the respective SOEs include the non-tax revenues (signature and production bonuses, royalties on sales, royalties on production, production split, sale split, licence fees, data fees).

The payments made by the extractive companies to IRD include the Income Tax, the Commercial Tax, the withholding tax and stamp duties and the payments to the Custom Department include the customs duties.

The payments to DoM include royalties, signature bonus/application fees, dead rent fees and licence fees and the payments to the Forest Department include the land rental fees and environmental / plantation fees.

The revenues received from the extractive sector disaggregated by revenue streams and by company are presented in Appendix 16 and Appendix 17 of the report. The reconciliation sheets by company are presented in Appendix 18.

⁸ Source: EITI data reported by Government Agencies after reconciliation adjustments

⁹ Source: EITI data reported by Government Agencies after reconciliation adjustments

Transfers made by SOEs

The total revenues collected by oil, gas and mining SOE's for the fiscal year 2015/2016 amounted MMK 2,688,634 million, of which MMK 847,128 million was transferred to MoPF (IRD, Customs and Treasury Department), MMK 343,072 million to OGPD (formerly EPD), MMK 4,343 million to Central Committee and MMK 20,643 to DoM. During the same fiscal year, the six-upstream extractive SOEs transferred MMK 953,691 million into the "Other Accounts". MOGE alone reported that it transferred MMK 788,881 million to "Other Accounts".

							Figures in m	illion MMK
	Amount	Transfer fro	om SOE to G	Sov Agencies 2015/16	during th	e fiscal year	Transfers	
SOE	received by SOE	IRD- Customs	OGPD (formerly EPD) ¹⁰	<u>Contral</u> Committee	DoM	State contributions	to SOE other accounts	Total
MOGE	2,260,598	493,163	343,072	-	-	217,354	788,881	1,842,470
MGE	362,041	53,803	-	4,343	17,249	46,833	105,155	227,383
ME 1	10,813	2,035	-	-	-	1,628	7,934	11,597
ME 2	30,076	4,948	-	-	3,394	3,596	23,882	35,820
ME 3	6,944	7,359	-	-	-	5,891	13,267	26,517
MPE	18,161	5,949	-	-	-	4,569	14,472	24,990
Total	2,688,634	567,257	343,072	4,343	20,643	279,871	953,591	2,168,777

Table n°3: Transfers of revenues collected by SOE's

The difference between the total amounts received by the SOEs and the total transfers made to MoPF, DoM and Other Accounts could be explained by:

- the expenditures made by the SOEs to cover the operational, administrative and investments expenses which are deducted from transfers to "other accounts"; and
- the state contribution and the income tax which are paid to IRD in 2015-2016 but calculated on the net profit realized in 2014-2015.

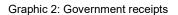
Details of the reconciliation of the transfers made by SOEs are presented in Sections 3.2.11 and 3.3.11 and in Appendix 8 of the report.

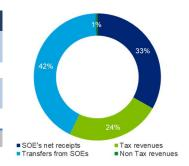
Government receipts from extractive sector

Table 4: Total Government Receipts from the Sector

The extractive revenues net receipt collected by the Government for the fiscal year 2015/16 amounts to MMK 2,869,992 million. These revenues are mainly retained by SOEs in their "Other Accounts" as the company's own funds and for the purpose of its exclusive operations and capital investment. SOEs retained an amount of MMK 953,591 million representing 33% of the total net receipts from extractive sector for the fiscal year 2015/16.

	Oil & Gas	Gems & Jade	Other minerals	Pearl	Total	%
Transfers from SOEs to Other Accounts	788,881	105,155	45,083	14,472	953,591	33%
Tax revenues	307,920	345,695	32,536	-	686,151	24%
Transfers from SOEs to Gov Agencies	1,053,589	122,228	28,851	10,518	1,215,186	42%
Non-Tax revenues	-	-	15,064		15,064	1%
Total	2,150,390	573,078	121,534	24,990	2,869,992	100%





¹⁰ These transfers include the royalties, production and signature bonuses as reported by OGDP

Significance to Myanmar economy

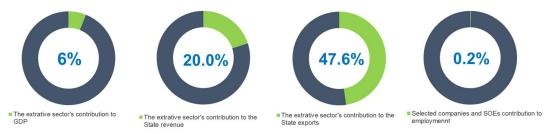
According to the Central Statistical Organisation (CSO), the Gross Domestic Product (GDP) contribution from the extractive sector for 2015-2016 amounted to approximately MMK 4,447,498¹¹ million or 6% of the Country's GDP.

The extractive sector's contribution to the State's revenue amounted to MMK 3,404,469 million (20%)¹² in 2015-2016 (Total revenues of the Union amounting to MMK 17,000,051 million¹³).

As per the Central Statistical Organization, the value of exports from extractive sector amounted to US\$ 5,304.03 million and represents about 47.6% of the total export of the country¹⁴.

The entire sector's contribution to employment has not been made available to us. We understand that this information is not available at the level of the SOEs and Oil and Gas and mining departments. As declared in their reporting templates, the selected companies and SOEs employ directly about 35,603 individuals representing 0.2% of total Country's 2015-2016 labour force of 21.79 million¹⁵.

The charts below show the contribution from the extractive sector to GDP, the State revenues and the exports figures for 2015-2016. More details are set out in Section 3.9 of this report.



Graphic 3: Macro-economic indicators for the extractive sector (2015-2016)

1.2. Production and exports

Oil and Gas

According to data reported by MOGE, 2,003,419 barrels of Condensate and 676,954 MMscf of Natural Gas were produced in offshore blocks and 1,506,345 barrels of Oil and 713 MMscf of Natural Gas were produced in onshore blocks during the year from April 2015 to March 2016.

The value of petroleum and natural gas exported amounted to MMK 60,948 million (equivalent of US\$ 49.8 million) and MMK 4,633,290 million (equivalent of US\$ 3,786.7 million) respectively according to data made available by MOGE. During the 2015-16 fiscal year, the average Brent price was US\$ 45.92 per barrel and US\$ 6,989.28 per MMscf.

102,599 MMscf of the gas produced with a value of US\$ 527 million was allocated to the domestic market obligation (DMO).

¹¹ Central Statistical Organization

¹² We note that we have not been able to obtain information about the actual executed Union revenues for the FY 2015-2016. Therefore, the calculation of the contribution to the revenues is made on the basis the budgeted revenues according to Union Budget Law 2015-2016

¹³ Total State revenues from Union Budget Law 2015.

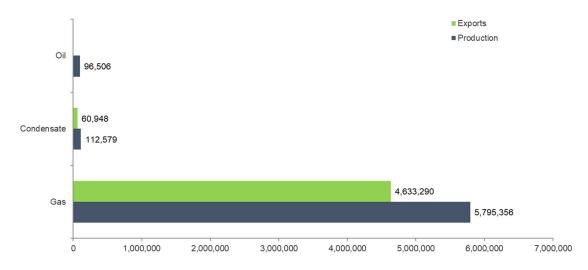
¹⁴ Source: selected monthly economic indicators CSO, March 2015.

¹⁵ Central Statistical Organisation

		Production				Exportation	
		Volume	Unit	Value (in million MMK) ¹⁶	Volume	Unit	Value (in million MMK)
	Condensate	2,003,419	Barrels	112,579	1,084,606	Barrels	60,948
Offshore blocks	Gas	676,954	MMscf	5,789,256	541,784	MMscf	4,633,290
On the set blacks	Oil	1,506,345	Barrels	96,506	-		-
Onshore blocks	Gas	713	MMscf	6,100	-		-
Total				6,004,441			4,694,237

Table n°5: Production and export of Oil and Natural Gas	(In volume and value)
---	-----------------------

Graphic 4: Production and export of Natural Gas, Condensate and Crude Oil and Natural Gas (in million MMK)



 $^{^{16}}$ The estimation of the production value was calculated based on the average price of Condensate and Gas exports as declared by MOGE. For oil, the average brent price 2015 (USD 52.36) was used for the estimation.

According to the data provide by MOGE, the State's Share of the Production of Oil and Gas is as follows:

		Offshore I	olocks	Onshore I	olocks
		Volume (in Barrels)	%	Volume (in Barrels)	%
	Production	2,003,419	100%	1,506,345	100%
Condensate / Oil	State Share	334,946	17%	160,919	11%
	Royalties	181,949	9%	58,516	4%
	Baseline payment (IPR/PCC)	-	-	566,844	38%
	Risk compensation (IPR/PCC)	-	-	354,342	24%
		Volume (in MMscf)	%	Volume (in MMscf)	%
	Production	676,954	100%	713	100%
Gas	State Share	83, 702	12%	-	-
0.10	Royalties	55,722	8%	-	-
	Baseline payment (IPR/PCC)	-	-	619	87%
	Risk compensation (IPR/PCC)	-	-	95	13%

Table 6: State' Share of Oil and Gas production in FY 2015-2016

According to MOGE reporting templates:

- the revenues collected from the Sale of the State's Share of production in offshore blocks amount to MMK 1,133,624 million which represents 52% of the total Oil and Gas revenues in FY 2015-2016;
- the revenues collected from the Sale of the State's Share of production in onshore blocks amount to MMK 16,069 million which represents 0.7% of the total Oil and Gas revenues in FY 2015-2016; and
- the revenues collected from the Sale of in kind volumes collected from royalties' amount to MMK 425,593 million which represents 19% of the total Oil and Gas revenues in FY 2015-2016

Gems and jade

According to data reported by MGE, 13,483,383 carats, 23.6 tons of gems and 36,059 tons of Jade were produced in 2015-2016 as follows:

	Region	Sharing / Private		Production	Unit	Value (in million MMK) ¹⁷
		Joint Venture	Ruby & Sapphire	765,259	Carat	144.95
	Mogoke	Joint venture	Assorted Color Gem	71	Kg	0.60
Gems	MOYOKE	Private	Ruby & Sapphire	10,810,781	Carat	870.86
Genis		Privale	Assorted Color Gem	23,501	Kg	213.79
	Mong Hsu	Joint Venture	Ruby & Sapphire	58,300	Carat	2.91
	Mong Hsu	Private	Ruby & Sapphire	1,849,042	Carat	96.90
Total G	ems					1,330.00
	Kachin State	Joint Venture	Jade	17,258,772	Kg	40,831.87
		Joint Venture	Quartzite & Amber	80,319	Kg	40,031.07
		Private	Jade	17,425,166	Kg	
Jade			Quartzite & Amber	343,905	Kg	
	Sagaing Region	Private	Jade	944,343	Kg	44,190.69
	5		Quartzite & Amber	6,682	Kg	
Total Ja	ade					85,022.56
Total						86,352.56

Table 7: Production Gems and Jade in FY 2015-2016

¹⁷ The value of Gems and Jade is on the basis of the valuation made by the valuation commitees. This value is used for the determination of the royalties on prodution

1,903,437 carats and 420.71 Kg of gems and 6,573 tons of Jade were sold in the two-emporium organised during the 2015-2016 fiscal year. The value of Gems and Jade sold during the two emporiums was MMK 844,059 million (US\$ 848.08 million).

The volume and value of sales were reported by MGE on the basis of the emporium data only.

		Volume		Sale Price Volume			Sale Price	Total
	JV/Private	Carat	Kg	EUR	Carat	Kg	(in million MMK)	(in million MMK)
Gems	Joint Venture	864,225	22.62	3,361,138	52,860	30.00	97.31	4,643.78
	Private	419,339	247.86	1,990,400	567,014	120.23	1,593.02	4,285.35
Jade	Joint Venture	-	950,032	281,205,573	-	1,780,526	21,298.59	401,672.89
	Private		1,233,861	285,557,415		2,608,202	47,197.05	433,457.89
Total								844,059.91

Table 8: Emporium sales of Gems and Jade

According to the Central Statistical Organization (CSO), the total Gems and Jade exports amounted to US\$ 586.34 million in FY 2015-2016.

The detail of Gems and Jade production and Emporium sales is presented in the Appendix 6 of the report.

We understand that MGE collects its share from the Emporium Joint Venture sales in cash. According to MGE reporting templates, the revenues collected from the Sale of the MGE's Share in Joint Ventures (Sale Split) amounted to MMK 74,919 million which represents 10.6% of the total Gems and Jade revenues in FY 2015-2016.

According to the data provided by MGE, 4,903 kg of Jade were collected by MGE from the Gems and Jade companies in FY 2015-2016. We understand that revenues collected in-kind by MGE are maintained in the museum and not sold. Therefore, no revenues from the sale of this jade are received by MGE in FY 2015-2016.

Other Minerals

The production and exports value for other minerals as declared by SOEs, amounted to MMK 417,175 million and MMK 12,923 million, respectively. The table below shows the contribution of each category of minerals in relation to total production and exports of the other minerals sub-sector:

Minerals	Production value (in million MMK)	in %	Export value (in million MMK)	in %
Lead, Zinc, Copper, Iron, Chromium and Antimony (reported by ME 1)	7,111	2%	7,023	54%
Gold, Tin and Refined Tin (reported by ME 2)	85,445	20%	3,398	26%
Coal, Manganese, Nickel, Barite, Limestone, Gypsum (reported by ME 3)	324,619	78%	2,502	19%
Total	417,175	100%	12,923	100%

Table 9: Production and export of other minerals

The breakdown by mineral of the volumes and values of production and exports is presented in Appendix 6 of the report.

According to the other minerals SOEs reporting templates, the in-kind revenues collected from the State's Share of production (Production Split) are as follows:

Commodity		nmodity Quantity		Value (in million MMK)
	Tin	172.29	MT	1,173.07
	Tungsten	3.64	MT	50.33
	Tin/Tungsten Mixed	126.94	MT	918.42
	Tin/Tungsten /ScheeliteMixed	79.79	MT	588.70
	Gold	14,595.98	ToZ	20,837.23
Тс	tal			23,567.76

Table 10: In-kind revenues from State's Share of production 2015-2016

The revenues collected from the Sale of the other minerals SOE's Share of production amount to MMK 35,768 million which represents 36.3% of the total other minerals revenues in FY 2015-2016.

Pearls

The volume and value of sales were reported by MPE on the basis of the emporium data:

	Number Weight			s				
No.	Emporium	Pair	of Pearls	(Momi)	EUR	USD	ММК	Total (in million MMK)
1	MPA (July)	311	120,839	71,926	3,112,860	-	-	3,921.6
2	4th MPA (HK)	321	122,636	81,033	-	12,527,876	-	12,468.4
3	34th Local	123	150,438	86,496	-	-	1,728,880,096	1,728.8
Total		755	393,913	239,455	3,112,860	12,527,876	1,728,880,096	18,119.1

Table 11: Emporium sales of Pearls

1.3. Scope of the data collection and reconciliation

Payment flows and data reported

MSG agreed that for the purpose of the EITI Report the revenues collected from the extractive sector in Myanmar for the fiscal year 2015-2016 would comprise the following sectors:

- Oil and Gas including their transportation; and
- Mining (including jade and gemstones, other minerals and pearl sectors).

The scope of revenue streams included for reconciliation include:

- all tax payments, non-tax payments and in-kind payments made or reported by companies selected in the scope and revenues received by or reported to the Government Agencies during the fiscal year 2015-2016; and
- all transfers made or reported to SOEs and revenues received by or reported to Government Agencies during the fiscal year 2015-2016.

Payments made by companies not selected in the scope, social payments and cash flows from the sale of the State's production share are disclosed unilaterally and do not form part of the reconciliation process.

Extractive companies

For the mining sector, MSG identified 79 companies to be included in the reconciliation process for the third MEITI Report. The companies listed in Section 4.2.2 meet the materiality threshold of MMK 1.00 billion for the Gems and Jade sector and MMK 0.25 billion for other minerals.

With regards to the Oil and Gas sector, MSG agreed to include all Oil and Gas operators in producing field and exploration companies without applying any materiality threshold. This has led to the selection of 36 Oil and Gas companies and 5 transportation companies within the reconciliation scope. These companies are listed in Section 4.2.1 of the report.

Details of the number of companies included within the 2015-2016 scope are set out in the table below:

	5,		
EITI Scope		Coverage	
Sector	Oil and Gas	Gems and Jade	Mining
Number of companies selected	41	51	28
Materiality	All companies	MMK 1.00 billion	MMK 0.25 billion
Actual coverage by sub sector ¹⁸	100%	32%	40%
Actual overall reconciliation coverage ¹⁹		84%	

Table 12: Actual coverage by sub-sector

Government Agencies

MSG agreed that all Government Agencies which receive extractive-related revenues from companies should be included within the reconciliation scope. Accordingly, MSG identified fifteen (15) Government Agencies to be included as listed in Section 4.2.3 of the report.

1.4. Comprehensiveness and reliability of data

Data submission

All companies included in the reconciliation scope have submitted their reporting templates according to the reporting instructions approved by MSG, with the exception of:

- eight (8) Oil and Gas companies (Nippon Oil, Jubilant Oil and Gas Pte, Ltd. Asia Orient International Ltd, Petrovietnam Exploration Production Corporation, Oil India Ltd, CFG Energy Pte.Ltd, Reliance Industries Ltd and Tap Energy Pte. Ltd). According to the data submitted by Government Agencies, there were no payments made by these companies except for:
 - Nippon Oil for which IRD has reported IT amounting to MMK 8,226,969,741; and
 - Oil India Ltd, CFG Energy Pte.Ltd, Reliance Industries Ltd and Tap Energy Pte. Ltd for which MOGE has reported data fees amounting to MMK 25,514,240, MMK 446,964,138, MMK 1,294,095,997 and MMK 448,441,219 respectively.
- One (1) Oil and Gas transportation company (South East Asia Crude Oil Pipeline Co Ltd (SEACOP)). According to the data submitted by Government Agencies, there were no payments made by this company.

Furthermore, we received an official letter from MOGE confirming that no other payments were received from these companies during the 2015-2016 financial year. In the official MOGE explained in the official letter that:

SEACOP did not start its operation yet in FY 2015-2016 and therefore no payments were received from this company; and

¹⁸ The % of coverage is calculated on the basis of reconcilied revenues / Total revenues excluding the social payments and revenues from the sale of State's share of production

¹⁹ Ibid

the eight (8) Oil and Gas companies (Nippon Oil, Jubilant Oil and Gas Pte.Ltd, Asia Orient International Ltd, Petrovietnam Exploration Production Corporation, Oil India Ltd, CFG Energy Pte.Ltd, Reliance Industries Ltd and Tap Energy Pte. Ltd) were in study period during FY 2015-2016 (except Jubilant Oil which were in exploration phase) and did not continue the operations in Myanmar. These companies are already relinquished or in termination process. Therefore, it was impossible to obtain the reporting templates from them. The situation of the 8 Oil and Gas companies that did not submit Reporting Templates, according to the official letter obtained for MOGE, is presented in the Appendix 19 of the report.

All Government Agencies included in the reconciliation scope submitted their reporting templates according to the reporting instructions approved by MSG.

Reliability of data submitted

Selected companies

As decided by MSG, the reporting templates should be approved by an authorised company official.

Accordingly, all companies have submitted reporting templates signed by an authorised officer as requested by the MSG, except for "Gail JJ India Ltd" which submitted a Nil-declaration . According to the official letter received from MOGE, Gail JJ India Ltd is partner in Shwe project and has 5 years tax exemption according to Myanmar Investment Commission (MIC) law.

Government Agencies

With regards to Government Agencies including SOEs, reporting templates should be signed by an authorised officer and certified by the Office of Auditor General (OAG).

This has been complied with by all SOEs and Government Agencies selected within the reconciliation scope.

All reporting templates and audit reports for the FY 2015-2016 are presented in Appendix 14 of the report.

Summary

The Independent Administrator does not audit the figures presented and relies on assurances from reporting entities.

86% of the companies (in number) that submitted reporting templates gave a management assurance letter or have confirmed that their financial statements for the fiscal year 2015/16 have been audited. The payments reported by the Government Agencies and SOEs for these companies represents 98% of the total payments made by the companies included in the reconciliation scope.

Based on the MSG agreed assurance procedures, we conducted the Final Assessment of Assurance after the reconciliation of the financial data. For companies, 99.8% of the total revenues reconciled was assessed within high range and 0.2% of the total revenues reconciled was assessed within medium range.

For Government Agencies and SOEs, although the majority of the entities remained within low to medium range, due to reconciliation process between payment amounts by companies and SOEs and received amounts by government entities, when data assurance of the companies and SOEs increased, by principle, data assurance of the government increased. Therefore, the IA concluded that the final assessment of the overall comprehensiveness and reliability of reconciled financial data from the companies, SOEs and government entities to be satisfactory.

However, there remains room for significant improvement to improve the level of assurance generally on SOEs figures, and for the current report, there are some gaps between the EITI figures and SOEs accounts figures (see Sections 1.5 and 5.7.1).

There remains also room for significant improvement to improve the level of assurance in general on company figures, and for the current report, there are some gaps in the assurance information provided by the extractive companies.

1.5. Summary of the reconciliation results

Total revenues received from extractive companies as declared by Government Agencies amounted to MMK 3,370,280 million during the period covered by the report. The table and figures shown below summarise the reconciled revenues and revenues disclosed unilaterally by the government in accordance with the reconciliation scope.

				Figures in	million MMK
Sub-sector	Reconciled revenues ²⁰	Payments from companies not selected in the reconciliation scope	Sales of the State share of production	Social contributions	Total revenues
Oil & Gas	2,148,634.50	-	16,070	6,606	2,171,310
Oil & Gas transportation	403,814	-	-	4,793	408,607
Gems & Jade	228,100	479,637		72	707,808
Other Minerals	26,646	40,472	28,315	3,149	98,583
Pearl	-	41.72	18,119	-	18,161
Total	2,807,195	520,150	62,504	14,620	3,404,469
%	82.46%	15.28%	1.84%	0.43%	100%

Table 13: Total payments from the extractive industries which were included in the reconciliation

Reconciliation of payments to the Government Agencies

Moore Stephens has been contracted to reconcile taxes reported by extractive companies and Government Agencies in order to identify and clarify any potential discrepancies in the payments reported in the declarations. Disaggregated reporting is detailed in Section 5 of this report.

A net difference of **MMK (52,730) million** (US\$ 43.095 million) representing (1.88%) of Government reporting templates after adjustments remained unreconciled. This is the sum of positive differences of MMK 13,473 million and negative differences amounting to MMK (66,203) million.

²⁰ Source: EITI data reported by Government Agencies after reconciliation adjustments

									In	million MMK
Sub sector	Extractive companies ²¹	Government ²²	Positive diffe	erence	Negative diff	erence	Cumulative Difference Difference + (-Negative I		Net Diffe	rence
			Amount	%	Amount	%	Amount	%	Amount	%
Oil and Gas	2,110,120	2,148,634	2,033	0.1%	(40,548)	(1.9%)	42,581	2.0%	(38,515)	(1.8%)
Gems and Jade	218,367	228,100	5,022	2.2%	(14,755)	(6.5%)	19,777	8.7%	(9,733)	(4.3%)
Other minerals	28,119	26,646	3,850	14.4%	(2,378)	(8.9%)	6,228	23.4%	1,472	5.5%
Oil and Gas Transportation	397,860	403,814	2,568	0.6%	(8,522)	(2.1%)	11,090	2.7%	(5,954)	(1.5%)
Total	2,754,464	2,807,195	13,473	0.5%	(66,203)	(2.4%)	79,676	2.8%	(52,730)	(1.9%)

Table 14: Final discrepancies aggregated compilation

Excluding data related to entities not subject to EITI reporting

The unreconciled difference of (1.9%) is below the final acceptable discrepancy threshold of 2% of the total revenues declared by the Government Agencies/SOEs set by MSG.

The analysis of the unreconciled difference by sector is as follows:

Oil and Gas sector

The total unreconciled discrepancies amounted to MMK (38,514.9) million representing (1.8%) of total payments reported by Government Bodies which is **below** the final acceptable discrepancy threshold of 2%. This is the sum of positive differences of MMK 2,033.0 million and negative differences amounting to MMK (40,548.0) million. These unreconciled differences are summarised below:

Reasons for differences	Amount in million MMK
Cut-off error (a)	(30,211.01)
Reporting template not submitted by the extractive company(b)	(10,441.9)
Tax not reported by the extractive company(c)	(116.4)
Tax not confirmed by the Govt Agency (d)	2,247.1
Sum of not material differences	7.4
Total Differences	(38,514.9)

²¹ Source: EITI data reported by Government Agencies after reconciliation adjustments

²² Source: EITI data reported by Government Agencies after reconciliation adjustments

(a) Cut-off errors

This difference is related to the fact that oil and gas companies pay the tax before the end of March and flag receipt are issued in April due to the lengthy process between the transfer date and the date of the receipt. This is explained by the fact that the transfers in USD are made to Myanmar Economic Bank (MEB) and then MOGE receive the equivalent in MMK in its own bank account. Accordingly, Oil and Gas companies reported final tax payments for the year 2014-2015 which were paid in March 2015. However, MOGE reported final tax payment of the year 2015-2016 according to the date of receipt of the transfer from MEB.

Details of this discrepancy by company and by tax are presented in the Section 5.1.3 of the report.

(b) Reporting template not submitted by the extractive company

This difference is related to taxes reported by government entities. However, the companies didn't report these payments in their reporting templates.

Details of this discrepancy by company and by tax are presented in the Section 5.1.3 of the report.

(c) Tax not reported by the extractive company

This difference is mainly related to withholding taxes reported by IRD but not reported by the extractive companies. We understand that the withholding tax reported by IRD is paid by tax agents not selected in the scope. The tax withheld on behalf of the Oil and Gas companies is remitted to the IRD. As these amounts were not directly paid by the companies to IRD, they did not include them in their reporting templates.

Details of this discrepancy by company and by tax are presented in the Section 5.1.3 of the report.

(d) Tax not confirmed by the Govt Agency

The difference related to the withholding tax is explained by the fact that this withholding is paid by the companies as tax agent on behalf of their suppliers and sub-contractors. IRD did not maintain in its record the identity of the company that paid this withholding tax and cannot therefore confirm that these amounts were paid by Oil and Gas companies. The payment receipts mention only the name of the supplier or sub-contractor and do not include the name of the company that withheld and paid the tax to IRD.

Details of this discrepancy by company and by tax are presented in the Section 5.1.3 of the report.

Gems and Jade

The total unreconciled discrepancies amounted to MMK (9,733.0) million representing (4.3%) of total payments reported by Government Agencies which is **above** the final acceptable discrepancy threshold of 2%. This is the sum of positive differences of MMK 5,022.1 million and negative differences amounting to MMK (14,755.2) million. These unreconciled differences are summarised below:

Reasons for differences	Amount in million MMK
Tax not reported by the extractive company (a)	(17,675.8)
Tax not reported by the Govt Agency (b)	8,001.9
Sum of not material differences	(59.1)
Total Differences	(9,733.0)

(a) Tax not reported by the extractive company

This difference is related to taxes declared by Government Agencies as a payment from Gems and Jade companies. However, the companies didn't report these payments in their reporting templates. This difference represents the final unexplained difference after performance of the reconciliation work and input of the confirmed adjustments.

Details of this discrepancy by company and by tax are presented in the Section 5.2.4 of the report.

(b) Tax not reported by the Government Agency

This difference is related to taxes declared by Gems and Jade companies as a payment to Government Agencies. However, the Government Agencies did not report these payments in their reporting templates. This difference represents the final unexplained difference after performance of the reconciliation work and input of the confirmed adjustments.

Details of this discrepancy by company and by tax are presented in the Section 5.2.4 of the report.

Other minerals

The total unreconciled discrepancies amounted to MMK 1,472.1 million representing 5.5% of total payments reported by Government Agencies which is **above** the final acceptable discrepancy threshold of 2%. This is the sum of positive differences of MMK 3,849.8 million and negative differences amounting to MMK (2,377.7) million. These unreconciled differences are summarised below:

Reasons for differences	Amount in million MMK
Tax not reported by the Govt Agency (a)	4,265.6
Tax not reported by the extractive company (b)	(3,047.6)
Missing extractive company detail per receipt number (c)	288.2
Exchange rate difference (d)	(41.3)
Sum of not material differences	7.2
Total Differences	1,472.1

(a) Tax not reported by the Government Agency

This difference is related to taxes declared by Other Minerals companies as a payment to Government Agencies. However, the Government Agencies did not report these payments in their reporting templates. This difference represents the final unexplained difference after performance of the reconciliation work and input of the confirmed adjustments.

Details of this discrepancy by company and by tax are presented in the Section 5.3.3 of the report.

(b) Tax not reported by the extractive company

This difference is related to taxes declared by Government Agencies as a payment from Other Minerals companies. However, the companies didn't report these payments in their reporting templates. This difference represents the final unexplained difference after performance of the reconciliation work and input of the confirmed adjustments.

Details of this discrepancy by company and by tax are presented in the Section 5.3.3 of the report.

(c) Missing extractive company detail per receipt number

This difference is related to taxes declared by Other Minerals companies as a payment to Government Agencies. However, the companies did not submit the detail per receipt of these amount. Therefore, we were not able to reconcile the amounts with the Government Agencies.

Details of this discrepancy by company and by tax are presented in the Section 5.3.3 of the report.

(d) Exchange rate difference

This difference is related to taxes declared by Other Minerals companies in MMK and reported by the Government Agencies in USD. The amount declared by the Government Agencies was converted using the annual average exchange rate MMK/USD.

Details of this discrepancy by company and by tax are presented in the Section 5.3.3 of the report.

Oil and Gas Transportation

The total unreconciled discrepancies amounted to MMK (5,954.4) million representing (1.5%) of total payments reported by Government Agencies which is below the final acceptable discrepancy threshold of 2%. This is the sum of positive differences of MMK 2,567.7 million and negative differences amounting to MMK (8,522.1) million. These unreconciled differences are summarised below:

Reasons for differences	Amount in million MMK
Tax not reported by the extractive company (a)	(13,666.8)
Tax not reported by the Govt Agency (b)	7,712.4
Total Differences	(5,954.4)

(a) Tax not reported by the extractive company

This difference is mainly related to withholding taxes reported by IRD but not reported by the extractive companies. We understand that the withholding tax reported by IRD is paid by other companies which withheld the tax (as tax agent) and paid it on behalf of the Oil and Gas transportation companies. As these amounts were not directly paid by the companies to IRD, they did not include them in their reporting templates.

Details of this discrepancy by company and by tax are presented in the Section 5.4.3 of the report.

(b) Tax not reported by the Government Agency

The difference related to the withholding tax is explained by the fact that this withholding is paid by the companies as tax agent on behalf of their suppliers and sub-contractors. IRD did not maintain in its record the identity of the company that paid this withholding tax and cannot therefore confirm that these amounts were paid by Oil and Gas companies. The payment receipts mention only the name of the supplier or sub-contractor and do not include the name of the company that withheld and paid the tax to IRD.

Details of this discrepancy by company and by tax are presented in the Section 5.4.3 of the report.

The reconciliation sheets by company are presented in the Appendix 18 of the report.

Details of reconciliation and adjustments made by company and by tax are set out in the Section 5 of this report.

Reconciliation of payments in kind to Government Agencies

We also reconciled in kind payments made by extractive companies selected in the scope with commodities received by Government Agencies and we note differences as detailed in the table below:

Payment in kind	Government Agency	Extractive companies	Government	Differences
Oil and Gas sub-sector				
Payment in kind (Barrels)	MOGE	1,143,912	1,143,912	-
Payment in kind (MMscf)	MOGE	137,066	713	136,353
Gems and Jade sub-sector				
Payment in kind (Jade in Kg)	MGE	431,457	4,903	426,554
Mining sub-sector				
Gold in ToZ	ME (2)	8,751	9,125	(374)
Tin in MT	ME (2)	341	323	17
Copper in MT	DOM	1,887	1,887	
Limestone in MT	ME (1)	269,226	-	269,22623

Table 15: In kind	payments final	discrepancies
-------------------	----------------	---------------

Details of reconciliation and adjustments made by company and by tax are set out in the Section 5 of this report.

²³ According to the official letter reeived from DoM on 15 March 2018, ME1 did not receive and collect limestone in-kind in 2015-2016. According to DoM, this discrepancy is due to an error in the companies reporting

Reconciliation of production and exports

We also reconciled the production and exports made by extractive companies selected in the scope with Government Agencies and note the differences as detailed in the table below:

Table 16: Reconciliation of production and exports

Oil and Gas production

Production	Comp	any	MOG	E	Difference		
Production	Oil (Barrels)	Gas (MMscf)	Oil (Barrels)	Gas (MMscf)	Oil (Barrels)	Gas (MMscf)	
Offshore Production	2,003,419	673,974	2,003,419	676,954	-	(2,980)	
Onshore Production	1,506,345	713,296	1,506,345	713,296	-	-	
Total production	3,509,764	1,387,270	3,509,764	1,390,250	-	(2,980)	

Oil and Gas exports

Company					MOGE		Difference		
Exports	Volumes		Value	Volumes		Value	Volumes		Value
Oil (Barrels) Gas (MMscf)		USD	Oil (Barrels)	Gas (MMscf)	USD	Oil (Barrels)	Gas (MMscf)	USD	
Offshore Exports	1,434,541	543,016	3,914,088,528	1,084,606	541,784	3,836,492,504	349,935	1,233	77,596,024

Gems and Jade production

Production	Company		MGE	MGE		
Production	Volume	Unit	Volume	Unit	Volume	Unit
Gems	95,650	CARAT	187,700	CARAT	(92,050)	CARAT
Jade	12,805,389	KG	23,029,434	KG	(10,224,045)	KG

Gems and Jade Emporium Sales

	Per company					Per Gov	vernment	nment Final difference					
	Sales in Euro		Sale	s in MMK	Sales	in Euro	Sale	s in MMK	Sales in Euro		Sales in MMK		
Sales	Volume	Value EUR	Volume	Value MMK	Volume	Value EUR	Volume	Value MMK	Volume	Value EUR	Volume	Value MMK	
Gems	155,860	218,406	-	-	155,850	213,998	-	-	10	4,408	-	-	
Jade	884,506	254,386,294	4,715,849	20,701,925,276	893,860	320,535,567	1,805,497	28,049,064,851	(9,354)	(66,149,273)	2,910,352	(7,347,139,575)	

Other minerals production

Type of mineral	Company	/	MONRE	С	Difference	e
produced	Volume	Unit	Volume	Unit	Volume	Unit
Ferro Nickel	23,418	MT	65,465	MT	(42,048)	MT
Gypsum	3,000	MT	9,933	MT	(6,933)	MT
Gold	1,704	ToZ	-	-	1,704	ToZ
Antimony	2,968	MT	2,905	MT	63	MT
Coal	0	MT	87,523	MT	(87,523)	MT
Line Stone	838,709	MT	1,384,483	MT	(545,774)	MT
Bauxite	0	MT	2,413	MT	(2,413)	MT
Lead	1,819	MT	2,139	MT	(320)	MT
Antimoni Ore	0	MT	1,653	MT	(1,653)	MT
Zinc	33,549	MT	29,258	MT	4,291	MT
Lead Ore	20,000	MT	0		20,000	MT
Cathode Copper	47,164	MT	45,408	MT	1,756	MT
Tin & Tungsten	650	MT		-	650	MT
Iron ore	0	MT	247.6	MT	(247.6)	MT

Other minerals exports

Company					MONREC			Differences			
Type of mineral	Volume	Unit	Value	Currency	Volume	Unit	Value	Currency	Volume	Value	Currency
Nickel	9,212	MT	84,601,761	USD	33,744	MT	2,044,969	USD	(24,532)	82,556,792	USD
Antimony	900	MT	1,406,900	USD	900	MT	1,302,300	USD	-	104,600	USD
Lead	12,886	MT	3,288,253	USD	20,750	MT	4,791,750		(7,864)	(1,503,497)	USD
Zinc	224	MT	87,959	USD					224	87,959	USD
Antimony Ore	0	MT	0	USD	10	MT	2,200	USD	(10)	(2,200)	USD
Lead concentrate	0	MT	0	USD	2,136	MT	110,316	USD	(2,136)	(110,316)	USD
Cathode Copper	43,908	MT	242,763,893	USD	43,908	MT	242,764,000	USD	-	(107)	USD
Tin & Tungsten	249	MT	1,758,893	USD					249	1,758,893	USD

Details of reconciliation and adjustments made by company and by tax are set out in the Section 5 of this report.

Reconciliation of transfers made by SOEs to MOPF

According to MSG's decision, transfers made by SOEs to MoPF and other Government Agencies such as DoM, IRD and Customs department were also reconciled.

Differences of MMK 17,249 million and MMK 2,550 million were raised between transfers declared by SOEs and revenues received by Government Agencies. Details by SOE are set out in the table below:

					Figures in n	nillion MMK		
	SOE		Governm	ent Agency	Final diff	Final difference		
SOE	Transfers to MoPF and DoM	Other accounts - SOE own Accounts	Transfers to MoPF and DoM	Other accounts - SOE own Accounts	Transfers to MoPF and DoM	Other accounts - SOE own Accounts		
MOGE	710,517	788,881	710,517	788,881	-	-		
MGE	117,886	105,155	100,637	107,705	17,249	(2,550)		
ME (1)	3,664	7,934	3,664	7,934	-	-		
ME (2)	11,938	23,882	11,938	23,882	-	-		
ME (3)	13,251	(7,333)	13,251	(7,333)	-	-		
Total	857,256	918,519	840,007	921,069	17,249	(2,550)		

Table 17: reconciliation results of transfers made by SOE's

Individual tax templates by SOE showing the reconciliation work are set out in Appendix 8 of this report.

1.6. Findings and recommendations

We raised several findings and have made recommendations with a view to improve the EITI process in Myanmar and governance of the extractive sector and revenue management. The findings raised are summarised as follows:

Findi	ngs
Gove	rnance of the extractive revenues
1	Strengthen the institutional capacities of the IRD
2	Lack of unique Taxpayer Identification Number (TIN) used by all Government Agencies for the identification of the extractive companies
3	Consider setting a resource revenue sharing system for extractive revenues
4	Lack of transparency of SOEs
Mana	gement of the Gems and Jade sector
5	Lack of certification, traceability and valuation of the gemstones
6	Gemstones sector institutional reform
EITI i	mplementation
7	Completeness of the data reported on license register
8	Unclear licensing process
9	Lack of availability and accessibility of information -IRD
10	Delayed submission of templates
11	Improvement in the bidding process for O&G blocks
12	Improvement in the bidding process for gemstone permits
13	Creation of a reporting system for employment data
14	Inaccuracy of production data
15	Lack of availability and accessibility of information on companies social and environmental commitments
16	Improving the implementation of projects donated by extractive companies
17	Lack of reporting at project level
18	Extracting Data and Information
19	MSG to consider expanding scope of participating companies
20	Sale of the State' share of production
21	Implementation of recommendations from the first MEITI report

These findings and the associated recommendations are detailed in Section 7 of this report.

Tim Woodward Partner Moore Stephens LLP 26 March 2018 150 Aldersgate Street London EC1A 4AB

2. APPROACH AND METHODOLOGY

The reconciliation of revenues from the extractive sector consisted of the following steps:

- conduct a scoping study to determine the scope of the reconciliation exercise and to design the reporting;
- preparation of a reporting template (See Appendix 7) and reporting instructions;
- collection of payment and other data from Government Agencies and extractive companies which provide the basis for reconciliation;
- comparison of payments and other data reported by Government Agencies and extractive companies to determine if there are discrepancies between the amounts reported as being received by the authorities and the reported as being paid by taxpayers; and
- contact Government Agencies and extractive companies to investigate and resolve identified discrepancies.

2.1. Scoping Study

The financial flows to be included in the reconciliation, the Government Agencies and companies which were required to report were determined by MSG based on the basis of the scoping study conducted by Moore Stephens.

Under the TOR for the Engagement, we were required to carry out a scoping study which eventually determined the scope of the third MEITI Report, including a proposal of:

- the materiality threshold for receipts and payments by sub-sector;
- taxes and revenues to be included;
- companies and Government Agencies to be included in the report; and
- assurances to be provided by reporting parties to ensure credibility of the data being reported.

The scope of the EITI report as decided by MSG during their meeting of 2 October 2017 is described in Section 4 of the report.

2.2. Data collection

A standard reporting template and instructions were designed to facilitate the process for the reporting entities. The template was designed to include the revenue streams paid to each Government Entity and was formatted in such a way that companies could easily identify and determine the appropriate amounts to be disclosed. The reporting templates were sent electronically to the reporting entities.

The companies and Government Agencies were required to report directly to the Reconciler and they were also requested to whom they were instructed to direct any questions on the reporting templates.

Companies and Government Agencies were requested to submit a breakdown of payments by date and by receipt in the supporting schedules.

MSG agreed that the deadline for submission of the reporting templates would be 27 October 2017 for the soft copies and 10 November 2017 for the signed hard copies.

2.3. Reconciliation and investigation of discrepancies

The data reconciling exercise was carried out between 6 November and 22 December 2017. In carrying out the reconciliation, we performed the following procedures:

Initial Reconciliation Procedures: Figures reported by extractive companies were compiled item by item and compared with figures reported by Government Agencies. As a result, all discrepancies identified have been listed by item in relation to each Government Agency and company.

In cases where the reported revenue data from Governmental Agencies agreed with a company's reported payment data, with deviation within the allowable variance as described in section below, the government figures were considered to be confirmed and no further action was undertaken.

In cases where the reported revenue data from Governmental Agencies did not agree with a company's reported payment data and the difference was not within the allowable variance, discrepancies were identified for each company and Government Entity and the discrepancies were subject to further investigations before completing the initial reconciliation report.

Reconciliation Variance and Level of Effort: As part of the reporting template finalisation, a variance threshold of MMK 5 million was set to help determine an acceptable level of effort to be spent in attempting to resolve discrepancies.

In cases where the reported revenue data from government Agencies did not agree with the company's reported payment data, and the discrepancies were at or below the variance threshold, the Reconciler concluded that the discrepancies were not material to the MEITI Report.

Follow-Up Procedures to Investigate Differences: In cases where the reported revenue data from Governmental Agencies did not agree with the company's reported payments and the discrepancies were outside the variance, the IA considered the discrepancies to be material and further investigations were performed in a bid to resolve these discrepancies. In such instances, the Government Agencies and companies were requested to provide supporting documents and/or confirmations in respect of any adjustments to the data provided in the original reporting templates.

We contacted the reporting entities and arranged meetings with relevant officials. We also reviewed additional supporting documentation evidencing the payments reported. In instances where we were unable to identify the reason for the discrepancies following the review of additional supporting evidence, we concluded that the discrepancies were "undetermined / unexplained". The results of our work are presented in Section 5 of the report. Adjustments made to reporting templates are presented in Appendices 3 to 5.

2.4. Reliability and credibility of data reported

Initial assessment of assurance procedure

The EITI Standard requires that a credible assurance process applying international standards should be in place. The approach adopted for the 2015-16 MEITI Report incorporated constraints existing in Myanmar and insufficiencies noticed during the previous reconciliation.

Moore Stephens applied its professional judgement to assess the extent to which reliance can be placed on the Existing Controls and Audit Framework (ECAF) of the companies, SOEs and government entities. This step helps in determining the Initial Assessment of Assurance (IAA) for each of the reporting. In short, when the AF is rated low, the IAA is rated low (i.e. low assurance).

The assessment is based on the key factors such as accounting standards applied (international standards, local reliable standards, other standards), existing governance and internal controls, audit standards applied where the entities are audited, and the reliability of the auditor where an auditor exists.

In order to comply with EITI Requirement 4.9 of the EITI Standard (2016) which aims to guarantee the credibility of the data submitted by reporting entities, MSG agreed the following approach for the preparation of the 2015-2016 MEITI report.

Extractive companies

The classification was made based on the accounting standards applied (see section 3.8.1), audit standards applied where the companies are audited. The ECAF and the IAA for the extractive companies were considered low for mining companies and medium for Oil and Gas companies.

The companies selected in the scope where requested to submit their reporting templates:

- signed by a person authorised to represent the extractive company (Chief Financial Officer or Chief Executive Officer/Director); and
- supported by details of payments reported.

All selected companies having their accounts audited were also requested to provide a copy of their audited financial statements.

The IA proposed the option of having external auditors signing-off on the data submitted by the companies selected in the scope. The companies explained that they had no budget available to pay for such attestation reports and the time constraint would not allow reliable audit firms to perform the necessary assurance procedures.

Government Agencies and SOEs

Usually, in most developing countries central government agencies and SOEs are in a low range of the rating for the ECAF and thus for the IAA. Moore Stephens and the MSG considered the reconciliation findings as well as the identified weaknesses in SOEs governance raised in the first MEITI Report and concluded that this would be consistent with low ECAF.

Based on the above, Moore Stephens and the MSG agreed that for the 2015-16 that all Government Agencies and SOEs selected in the scope should submit a reporting template:

- signed by a person authorized to represent the Government Agency;
- accompanied by payment details reported; and
- certified by the Office of the Auditor General.

Final assessment of assurance procedure

Moore Stephens analysed the data received from government agencies and from companies as described in the section above and applied the following criteria for assurance:

- Non-submission of a reporting template signed by a person authorized to represent the Government Agency, the SOE or the company reduced the level of assurance;
- Non-submission of payment details for the amounts reported also reduced the level of assurance; and
- Absence of audit reports or reporting reduced the level of assurance.

Thus, the level of assurance for each selected entity was graded:

- Low level of assurance entities that are not audited and did not provide signed hard copy of the reporting template.
- Medium level of assurance entities that are not audited and did provide signed hard copy of the audit report or companies that provided audit report by no signed hard of the RT
- High level of assurance entities that provided hard copy of the reporting template signed by the respective representatives as stated above and provided audit reports.

The assessment of assurance is presented in the table below:

Companies	Number companies	of	Total payments (in million MMK)	% based on revenue stream	Assessment
No audit report and no signed hard copy of RT	-		-	0%	Low
Provided signed hard copy of RT, but no audit report	15		6,046	0.2%	Medium
Provided signed hard copy of RT and audit report	96		2,736,620	99.8%	High
Total	111		2,754,464	100%	

Gov Agencies and SOEs	Number entities	of	Total revenues	% based revenue stream	on	Assessment
No audit report and hard copy of RT		-	-		-	Low
Provided hard copy of RT, but no audit report		-	-		-	Medium
Provided hard copy of RT and audit report		13	3,327,345	1	00%	High
Total		13	3,327,345	10	00%	

<u>Conclusion – Assessment of the overall comprehensiveness and reliability of reconciled</u> <u>data</u>

Based on the MSG agreed assurance procedures, we conducted the Final Assessment of Assurance after the reconciliation of the financial data. For companies, 99.8% of the total revenues reconciled was assessed within high range, 0.2% of the total revenues reconciled was assessed within blow range.

For Government Agencies and SOEs, although the majority of the entities remained within low to medium range, due to reconciliation process between payment amounts by companies and SOEs and received amounts by government entities, when data assurance of the companies and SOEs increased, by principle, data assurance of the government increased. Therefore, the IA concluded that the final assessment of the overall comprehensiveness and reliability of reconciled financial data from the companies, SOEs and government entities to be satisfactory. However, there remains room for significant improvement to improve the level of assurance generally on SOEs figures, and for the current report, there are some gaps between the EITI figures and SOEs accounts figures (see Sections 1.5 and 5.7.1).

2.5. Basis and period of reporting

In order to comply with Requirement 2 of the EITI Standard, the MSG agreed that the 2015/16 MEITI Report would be based on data for the fiscal year 2015-2016.

MSG defined the reporting period as the Fiscal Year (FY). For the 2015/16 MEITI Report, the reconciliation has been carried out on data for FY 2015-2016, which is 1 April 2015 through 31 March 2016.

The revenue streams included in the reconciliation scope relate to only the payments made by companies and revenues received by Government Agencies during FY 2015-2016. The period in which the fees are incurred by companies is not relevant; only the period in which the fees were paid and reported is relevant.

The reporting currency is MMK. For payments made in foreign currency, the reporting entities were required to report in the currency of payment. Payments made in foreign currency (US\$ and Euro) have been converted to MMK at the actual rate used by the Government Agency to record the amount received.

Where actual rates were not available or not disclosed by the reporting entities, we applied the average rate for the period as published by the Central Bank of Myanmar. The average rate used were as follows:

- US\$ 1 = MMK 1,223.58
- EUR 1= MMK 1,352.66

2.6. Procedures for the management and protection of the collected data

In order to protect the confidentiality of the data collected from the reporting entities, the following measures have been applied:

- only the data required by the EITI Standard, Terms of Reference and reconciliation exercise has been requested. Any irrelevant information inadvertently communicated has been deleted and/or destroyed;
- data collected is processed on password-protected laptops and e-mail communications are performed via secure messaging servers;
- reporting entities were requested to address the completed reporting template and any information considered sensitive or confidential directly to the IA's generic email address: (meiti@moorestephens.com)
- all requests for additional information from Government Agencies or extractive companies for the reconciliation purposes were processed in accordance with the above protocol.

3. CONTEXTUAL INFORMATION ON THE EXTRACTIVE INDUSTRY

3.1. Extractive sector in Myanmar

Myanmar's natural resources include oil and gas, minerals and gems. The extractive sector accounted for 4% of GDP, 20.8% of State revenue and 53.1% of exports in 2015-2016²⁴. It has proven oil reserves of 50 million barrels and proven gas reserves of 10 trillion cubic feet and it is one of the largest producers and exporters of Jade in the world.

The extractive sector is the second largest source of foreign direct investment and represent close to 40% of the country's exports, with gas and gems being the two-main revenue generating commodities.

In 2015-2016, Myanmar produced a variety of extractive commodities, including natural gas, petroleum, coal, copper, precious and semi-precious stones, tin, tungsten, and zinc.

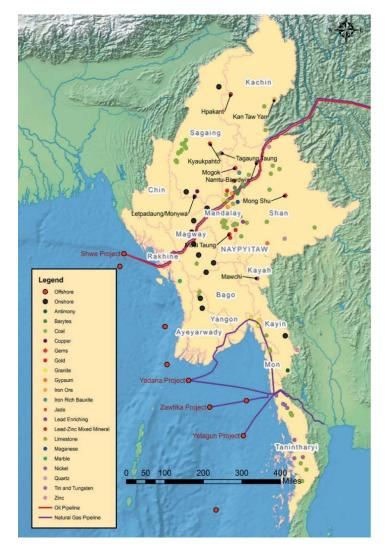
According to the Central Statistical Organisation, gas accounted for 39%% of exports and Gems. Jade accounted for 5% of exports and Other Minerals for 3% of exports in FY 2015-2016. The Central Statistical Organisation reported total sales of gas amounting to US \$4.3 billion in FY 2015-2016, down from US \$5.1 billion in FY 2014-2015.

²⁴ Source: Myanmar EITI Report 2013-2014

The sectors covered by this report are:

- oil and gas exploration, development, procession and export;
- oil and gas transit and transfer pipelines;
- gemstone sector;
- pearl sector; and
- solid minerals and mining sector.

Graphic 5: Overview of major oil, gas and mineral projects in Myanmar



3.2. Oil and Gas sector

3.2.1 General context of the hydrocarbons sector

Myanmar is one of the world's oldest oil producers as its first exports of oil date back to 1853. Myanmar is the second-largest natural gas producer within South East Asia and, over the last decade, its production has increased substantially. According to MOGE, the total gas production in FY 2015-2016 was 677,668 MMscf. The production of condensate and Oil amount to 2.0 million barrels and 1.5 million barrels in FY 2015-2016.

According to DICA, Myanmar has received more than US\$69 billion in cumulative foreign direct investment (FDI) as at January 2017. The oil and gas sector attracted over US\$22.4 billion in FDI which represents approximately 32% of the total FDI from 154 foreign enterprises. This makes the country's oil and gas sector one of the top FDI sectors, followed by power, manufacturing, transport and communication²⁵.

Myanmar is open to international exploration, with major international oil companies making significant investments using updated technology to locate new sources. With economic reforms and loosening of international sanctions, the Government of Myanmar has sped up oil and gas exploration and promoted foreign direct investment in the Oil and Gas (O&G) Sector. According to MOGE, Myanmar has not reached its full oil and gas potential. It has estimated proven gas reserves of 9 TCF and proven oil reserves around 138 million barrels from onshore and offshore fields while IHS Global Insights estimates that Myanmar possesses 18 TCF of natural gas reserves and 3.2 billion barrels of oil reserves²⁶.

While much of the activity is taking place offshore, there are at least 49 onshore blocks in different phases of auction, exploration or production. On-shore oil and gas companies are active in nearly every state, especially Bago and Magway. They are noticeably less active in Chin, Shan, Kachin and Tanintharyi.

At 31 March 2016, there were 29 onshore blocks and 38 offshore blocks in exploration and production. The offshore Yadana (TOTAL, Chevron and PTTEP) and Yetagun (Petronas, PTTEP) natural gas projects started production in 1998 and 2000 respectively under gas sales contracts to the Thai state oil company, PTT. The Daewoo (Daewoo and three partners) natural gas project (also known as "Shwe Gas Project") started production in 2013. Natural gas produced is sold to China National Petroleum Corporation. The offshore Zawtika (PTTEP) natural gas project which started production in March 2014 includes a new 300 km long pipeline (270 km of which will be offshore and only 30 km onshore).

The daily production rate of the Yadana natural gas project is 910 million cubic feet (Mcf); Shwe produces around 500 Mcf; Zawtika produces 360 Mcf; and Yetagon produces over 250 Mcf. There are six deep rigs, nine medium rigs and eleven shallow rigs. The total length of natural gas pipeline in the country is 2,200 miles².

The total domestic gas pipeline network ranges from 4 to 20 inches in diameter and spans 2,874km. The domestic pipeline from Yadana to Yangon is 24 inches in diameter and 436 km long. The export pipelines from each of the natural gas fields vary in lengths and diameters: Yadana Pipeline (36 inches, 410km), Yatgun Pipeline (24 inches, 274km), Myanmar China Gas Pipeline (40 inches, 782km in Myanmar) and Zawtika Pipeline (28 inches, 300km). Access to the gas pipeline requires contracting with MOGE.

²⁵ Source: website export.gov: https://www.export.gov/article?id=Burma-energy-oil-and-gas

²⁶ Source: NRGI – Country Strategy Note – June 2016

3.2.2 Legal Framework

Upstream activities (exploration and production) in the oil and gas sector are governed by the following legislations:

- the Oil-Fields Act [1918]²⁷;
- the Oil-Fields Rules [1936];
- the Petroleum Act [1934]²⁸;
- the Petroleum Rules [1937²⁹];
- the Essential Supplies and Services Law 2012³⁰;
- the Oil-fields (Labour and Welfare Act) [1951];
- the Petroleum Resources (Development Regulation Act) [1957];
- the Law Amending the Petroleum Resources (Development Regulation Act) [1969]
- the Myanmar Petroleum Concession Rules [1962];
- the National Environmental Quality Emission Guideline 2015³¹; and
- the Environmental Impact Assessment Regulations 2015³².

Although the terms and conditions of production sharing contracts (PSCs) largely govern exploration and production (E&P) operations, the above-mentioned Oil fields (Labour and Welfare) Act 1951 is of continuing importance to contractors and their service companies. Environmental regulations have become part of the legal framework regulating oil activities.

Of equal importance in the oil and gas sector are the State-Owned Economic Enterprises Law (under which the Myanmar Oil and Gas Enterprise (MOGE) is assigned responsibility for the E&P sector under PSCs with private companies), the Myanmar Investment Law (2016) (MIL) (formerly the Foreign Investment Law (2012) (FIL), repealed by MIL), Myanmar Investment Rules and MIC Notification (under which permits are granted by the Myanmar Investment Commission (MIC) to approve terms and conditions of draft PSCs).

The old petroleum laws refer mainly to rights characterised as concessions. Although the abovementioned laws relating to petroleum are still applicable, in practice investors generally enter into PSCs, performance compensation contracts (PCCs), improvement of marginal recovery agreements (IPRs), and reactivation agreements. We understand that, the terms and conditions of these contracts govern the process as long as they are not contrary to the laws in force.

²⁷ http://www.myanmarconstitutionaltribunal.org.mm/lawdatabase/sites/default/files/myanmar_code/2016/04/1-1918%20The%20Oilfields%20Act.pdf

²⁸ https://www.resourcedata.org/document/rgi-petroleum-act-1934-

²⁹ http://www.explosives.gov.bd/pdf/petroleumrules1937.pdf

³⁰

 $http://www.commerce.gov.mm/sites/default/files/documents/2014/12/The\%20Essential\%20Supplies\%20And\%20Services\%20Law\%20_English_final.pdf$

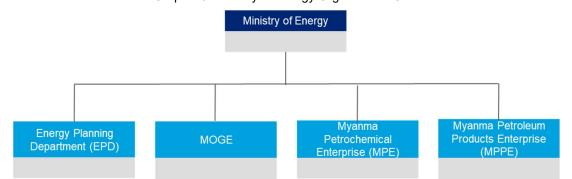
³¹ http://www.gms-

eoc.org/uploads/resources/893/attachment/Myanmar%20Environmental%20Quality%20%28Emission%29%20Guidelines_Unofficial English.pdf

³² http://www.myanmar-responsiblebusiness.org/resources/environmental-impact-assessment-procedures.html

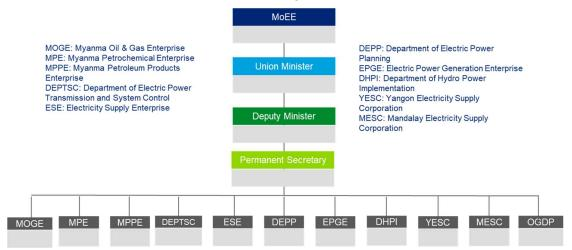
3.2.3 Institutional framework

The Organisation Chart of the Ministry of Energy during the fiscal year 2015-2016 was as follows: Graphic 6: Ministry of Energy Organisation Chart



Following the reorganization of Government ministries announced in March 2016, the Ministry of Electric Power (MOEP) and the Ministry of Energy (MOE) merged to create one of the most powerful and influential economic ministries, the Ministry of Electricity and Energy (MoEE). In the past, MOEP and MOE encountered challenges working on projects together, for example, when it came to supply of gas for new power plants. The combined ministry has the potential to significantly streamline this process.

Graphic 7: MoEE Organisation Chart



MoEE is the primary Government Agency responsible for the oil and gas sector. Entities within the MoEE that are influential in energy projects are:

- the Oil and Gas Planning Department (OGPD) (formerly Energy Planning Department), which is responsible for energy policy formulation, coordination and the discussion of Energy Development Programme. OGPD is also responsible with MOGE for tendering oil and gas blocks (onshore, shallow water offshore, deep water offshore) in Myanmar and managing concession contracts, exploration and production and sale of oil and gas; and
- MOGE (a 100% State Owned Enterprise), which is responsible for E&P of petroleum within Myanmar, and has exclusive rights to carry out all oil and gas operations with private contractors. MOGE is also responsible for issuing tenders to foreign companies, MOGE is both a regulator and operator.

MoEE has also oversight of two other State-Owned Enterprises working in the downstream:

• **Myanmar Petrochemical Enterprise (MPE):** has the oversight of three refineries, five urea fertilizer plants and a number of other processing plants;

- Myanmar Petroleum Products Enterprise (MPPE): manages retail and wholesale distribution of petroleum products;
- Electricity Supply Enterprise (ESE): distributes power, including off-grid generation and distribution, and implements and operates mini hydropower and diesel stations;
- Electric Power Generation Enterprise (EPGE): purchases electricity and distributes it to consumers in Myanmar;
- Yangon Electricity Supply Corporation (YESC): manages the supply of Energy in Yangon; and
- Mandalay Electricity Supply Corporation (MESC): manages the supply of Energy in Mandalay.

In order to ensure the development of energy and electrical sectors, the National Energy Management Committee was set up in January 2013 by the President's office notification No (12/2013). It is chaired by the Minister of Energy and comprises MOGE, the Ministry of Energy and the 10 other government institutions involved in energy development and aims to streamline the country's national energy policy.

3.2.4 Main Oil and Gas projects

Badamyar gas project

Total SA has started production from the offshore Badamyar project in May 2017, 220 km South of Yangon in Myanmar. The project will allow an extension of Yadana gas field's 8 billion cu m/year production plateau beyond 2020.

The Badamyar project involves the installation of a new wellhead platform connected to the Yadana production facilities and the drilling of four horizontal wells to develop the Badamyar gas field as a satellite of Yadana. The project also includes a new compression platform.

Total is the operator of the project with a 31.2% interest. Its partners are Chevron-Unocal 28.3%, PTTEP 25.5%, and MOGE 15%³³.

Yadana project³⁴

Total signed the Yadana production sharing contract with MOGE in July 1992 and operates the field with a 31.2% interest with the State-Owned Myanmar Oil and Gas Enterprise (MOGE) holding 15% interest.

The Yadana gas field is located in the Andaman Sea, approximately 60 kilometres offshore the nearest landfall in Myanmar. This major energy resource contains more than 5.3 trillion cubic feet (150 billion cubic metres) of natural gas, with an expected field life of 30 years. Commercial production began in the year 2000 and production averaged more than 21.5 million cubic metres per day in 2007.

The gas is supplied to Thai power plants and is also sold on Myanmar's domestic market. The gas is transported onshore via a 346-kilometre subsea pipeline. A 63-kilometer onshore pipeline then takes it to the Thai border.

The Yadana field has five different contractual arrangements:

- PSC and Petroleum Production JV with the following participants: Total as operator with 31.24%, Unocal with 28.26%, PTT Exploration and Production Plc (PTTEP) with 25.50% and MOGE with 15.00%;
- an Export Gas Sales Agreement (EGSA) with the above PSC and the Thai gas buyer PTTEP (to be used in Thai power plants);

³³ http://www.ogj.com/articles/2017/05/total-brings-badamyar-gas-project-on-stream-in-myanmar.html

³⁴ http://burma.total.com/myanmar-en/total-in-myanmar-200275.html

- an Export Gas Transportation Agreement (EGTA) between Moattama Gas Transportation Company (MGTC) and the above PSC with the same shareholdings;
- a Production Operating Agreement for the above PSC; and
- a Gas Pipeline Operating Agreement (GPOA) where Total is the operator.



Yetagun project³⁵

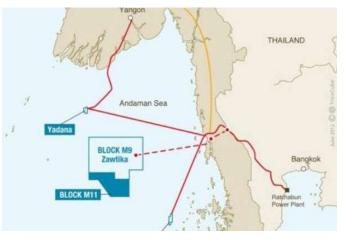
The Yetagun gas field is an offshore gas field in the Andaman Sea, spanning an area of approximately 24,130 km². Following the Yadana project, the US\$700 million Yetagun ("waterfall") project was the second natural gas offshore project in Myanmar.

The field is estimated to hold three trillion cubic feet of gas and 80 million barrels of condensate in reserves.

Petronas holds a 40.91% interest and operates the field. The other partners working in the field include Myanmar Oil and Gas Enterprise (MOGE, 20.45%), PTTEP International Limited (PTTEPI, 19.32%) and Nippon Oil Exploration (Myanmar) (19.32%).

The Yetagun field was discovered in December 1992. The field development activities started in 1996, construction of the pipeline and associated facilities were carried out in 1998 and 1999 and commercial production started in May 2000. The field is expected to continue production until 2030.

Natural gas produced from the field is supplied to the Petroleum Authority of Thailand (PTT) through the Taninthayi Pipeline operated by Taninthayi Pipeline Company (TPC), whereas the condensate from the field is stored in the Yetagun FSO vessel and sold to both domestic and international customers.



³⁵ http://www.offshore-technology.com/projects/yetagun-gas-and-condensate-field/

Zawtika project³⁶

The Zawtika project includes the development of the Zawtika, Kakonna and Gawthaka fields, located in blocks M9 and M11 of the Gulf of Martaban, offshore of Myanmar. The project is spread across an area of 11,746 square kilometres.

The Petroleum Authority of Thailand Exploration and Production International (PTTEP International) is the operator of the project. PTTEP owns an 80% interest in the project, with Myanmar Oil and Gas Enterprise (MOGE) holding the remaining 20%.

The USD 2bn project initially started delivering natural gas for domestic purposes in Myanmar in March 2014 at a rate of approximately 60 million standard cubic feet per day (MMscf/d). In August 2014, it started exporting natural gas to Thailand at a rate of 240MMscf/d.

On 5 January 2012, PTTEP Offshore Investment Limited (PTTEPO) with Myanmar Oil and Gas Enterprise (MOGE) entered into a Shareholder Agreement with Andaman Transportation Limited (ATL) to invest in Zawtika gas transportation project. MOGE's investment is under 'the Agreement Establishing the Rights and Obligations of the Andaman Transportation Limited', which stated that, if MOGE exercised its rights to invest 20% of participating interest under the Production Sharing Contract, MOGE would have the rights to invest in the common stock of ATL in the same proportion.³⁷

The offshore Zawtika (PTTEP) natural gas project started production in March 2014.

Shwe Natural Gas Project³⁸

The Shwe Natural Gas project consists of the Shwe, Shwe Phyu and Mya offshore gas fields, located in blocks A-1 and A-3 of the Bay of Bengal, Myanmar.

The project is being developed by a consortium of six companies and led by POSCO subsidiary Daewoo International, which is also the operator of the project.

The first production gas from the Shwe project was achieved in July 2013 from the Mya field and commercial production started in August the same year.

Production from the Shwe gas field started in January 2014, as a result of which, the production by the end of 2014 was expected to reach 500 million cubic feet of gas a day.

This cycle is expected to last until 2020. The gas will either be sold to China National United Oil Corporation (CNUOC) for 25 to 30 years, or used within Myanmar.

In June 2010, MOGE and CNPC created the joint-venture South East Asia Gas Pipeline Co. (SEAGP) to manage the gas pipeline project.

After three years of construction, the Myanmar China natural gas pipeline began flowing on 29 July 2013, carrying gas from the Shwe field complex in the Rakhine Offshore Area, Bay of Bengal, to Yunnan province, in South West China. The natural gas is being produced from the Shwe and Shwe Phyu fields in Block A-1 and Mya field in Block A-3. In February 2013, MOGE estimated the gas pipeline cost at USD 2.15 billion.

Chauk and Yenangyaung Fields³⁹

Inter resources holds 60% of the rights and interests to two of the largest onshore oil producing fields in Chauk and Yenangyaung under two Improved Petroleum Recovery Contracts (IPRCs).

The IPRCs with Myanmar Oil and Gas Enterprise (MOGE) commenced on 4 October 1996 for a term of 20 years and 6 months. The two fields are jointly managed through Goldpetrol Joint Operating Company Inc. The adjacent Myanmar concessions extend over a total area of approximately 1,800 square kilometres and are located along the Ayeyarwaddy River, approximately 580 kilometres North of Yangon. In 2014, the combined gross production for both fields were 1,192,523 barrels of oil.

³⁶ http://www.offshore-technology.com/projects/zawtika-gulf-martaban-myanmar-burma/

³⁷ www.pttep.com

³⁸ http://www.offshore-technology.com/projects/shwe-natural-gas-project/

³⁹ http://www.interraresources.com/operations_myanmar.asp



Mann Field⁴⁰

Mann Field is situated on the Northern plunging end of the 30 mile-long Mann-Minbu structure trend in the oil province of the Central Myanmar basin. Mann field was discovered in April 1970 by Myanmar Oil and Gas Enterprise (MOGE) and this discovery led to the Padaung formation. At 1 April 2014, 667 wells had been drilled in the field and approximately 120 million barrels of oil and 121 Bcf of associated gas had been produced. Estimated ultimate remaining recoverable oil is about 25 MMbbls. The field is currently producing about 1,450 barrels of oil per day from 351 wells.

MPRL E&P, formerly known as Myanmar Petroleum Resources Ltd, is the current holder of a Performance Compensation Contract originally signed between Baker Hughes Singapore and MOGE.

Myanmar-China Oil and Gas Pipeline Project

Myanmar-China Oil and Gas Pipeline Project was designed from 2008, with an overall length of 2,401.5 km. The crude oil pipeline starts from Made Island, on the west coast of Myanmar, and heads to Chongqing Province through Ruili, Yunnan. The overall length of pipeline in Myanmar is 770.5 km. The trunk line in China is 1,631 km, and the design throughput is 23 million tons/a.

The natural gas pipeline starts from Kyaukpyu, on the western coast of Myanmar, joins crude oil pipeline in Made Island with the two laying in parallel, to Ruili, Yunnan Province, and then to Nanning where it connects with Line II of West-East natural gas transmission. The length of pipeline in Myanmar is 793 m. In China, the trunk line is 1,727 m long, and its design gas transportation capacity is 12 billion m3/ a. The project is one of China's national energy passage projects.

The Myanmar section of the gas pipeline was completed on 12 June 2013 and gas started to flow to China on 21 October 2013. The oil pipeline was completed in Aug, 2014.

The project was implemented jointly by China National Petroleum Corporation (CNPC) and Myanma Oil and Gas Enterprise (MOGE). CNPC holds 50.9% stake and manage the project, and MOGE owns the rest.

⁴⁰ http://www.mprlexp.com/

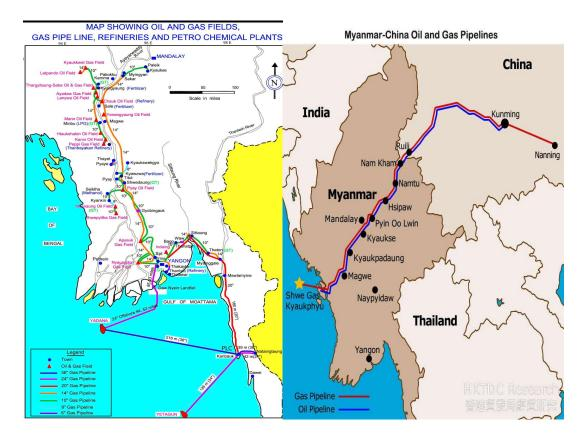
Oil and Gas Pipeline Network

Domestic Pipelines

MOGE has been laying the pipes throughout Myanmar to expand its national pipeline network. Various size from 6" to 24" of pipeline were constructed. Total length is about 2100 miles

Export Pipelines

Project	Offshore	Onshore
Yadana(36")	216 miles	39 miles
Yetagun (24")	126 miles	43 miles
Zawtika (28")	143 miles	143 miles
Shwe (32")	65 miles	3 miles
Myanmar-China (40") (Gas)	-	495 miles
Myanmar- China (32") (oil)	-	481 miles



3.2.5 Register of licenses

MOGE maintains a list of licenses that includes the following information:

- Block reference;
- License holder;
- Activity (Study Period, Exploration, Production);
- MIC permit reference;
- Period of the licence (from "year" to "year");
- Company Status (Active/ Pending);
- Location.

The list is not available on the MOGE website⁴¹. However, we understand that the data listed above can be obtained directly from MOGE without restrictions or without cost. <u>Thus, the list of licenses provided by MOGE still lacks information on date of application, date of award, expiry date, the commodity being produced and the coordinates.</u> As noted in the first Myanmar-EITI report, we recommend MOGE to ensures that all records are computerised and kept up to date. The updated cadastre should be published on MOGE's website. In the meantime, details of licences register are presented in Appendix 10 of the report.

3.2.6 **Procedures for the award of Oil and Gas blocks**

License transferring or awarding procedures

The current legal framework does not include requirements related to the application process to award oil and gas blocks and GOUM treats at its absolute discretion, the awards of oil and gas contracts and applications.

Before 2011, there was no Oil and Gas bidding process and the senior authorities allocated blocks to companies by direct negotiations. However, since 2010, Production Sharing Contracts are increasingly being awarded through licensing rounds. A bidding process and evaluation procedure has been implemented for the award of licenses.

MOGE is the most important actor conducting contract-award processes and negotiating Myanmar's production sharing contracts (PSCs). MOGE holds the so-called "concessionaire's right," meaning that it is endowed in practice and by contract with the exclusive right to carry out all operations" in Myanmar⁴², and is responsible for selecting companies to develop projects.

Prior to 2010, competitive bidding was not common in the country's oil and gas sector, whereas the 2013 and 2014 rounds included a prequalification step, the circulation of a model PSC, a set of standard terms and conditions to guide bids, and public announcements of the successful companies. During these recent bid rounds for onshore and offshore acreage, MOGE was responsible for organising and managing bid rounds for oil awards, including the evaluation and selection process and negotiation of contracts with successful bidders.

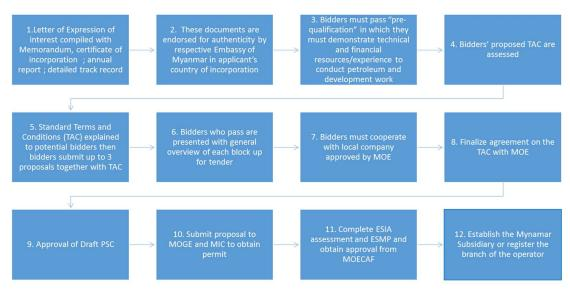
The current model PSC requires both a parent company guarantee and a performance bank guarantee to be issued with a licence to explore for gas, the second of which is to be provided within 30 days after commencement of the operation date. The performance bank guarantee is issued by a corresponding bank of Myanmar Foreign Trade Bank, in respect of the minimum expenditure commitment of the contractor.

The figure below outlines the application process used by GOUM to manage the development for available Oil and Gas blocks⁴³.

⁴¹ http://www.mogemm.com/

⁴² Preamble of the model PSC

⁴³ The Oil and Gas Sector in Myanmar PP Presentation. Ministry of Energy, Myanma Oil and Gas Enterprise.2013



Graphic 8: Contracting and Bidding Process for Oil and Gas Blocks

Information on the recipients of the license awarded and transferred

Permits Awarded

The first onshore bidding round for 18 blocks was launched in 2011 and nine blocks were awarded to international companies.

On 17 January 2013, MOGE announced the second round of bidding for 18 onshore blocks: 3 IPRs and 15 PSCs as follows:

- Expressions of Interest were due on 16 March 2013;
- 59 bidders were shortlisted for the second round of bidding;
- 26 shortlisted bidders submitted 53 bids for 16 blocks; and
- 11 bidders were awarded 16 onshore blocks on 10 October 2013.

Onshore block winners			
Company name	Country	Number of blocks	
Production Sharing Contract			
ONGC Videsh	India	2	
Eni	Italy	2	
Petroleum exploration	Pakistan	2	
Brunei National Petroleum	Brunei	1	
Petronas	Malaysia	1	
Pacific Hunt energy	Canada	2	
CAOG S.a.r.I	Luxembourg	1	
JSOC Bashneft	Russia	1	
PTTEP South Asia Ltd and Palang	Thailand	1	
Sophon Offshore	Thailand	1	
Petroleum Recovery Contracts			
MPRL E&P Pte	British Virgin Islands	2	

According to the press release dated 10 October 2013 and related to the above bidding process, 78 letters of Expression of Interest were received from 78 international companies as at 16 March 2013. 59 out of 78 companies were shortlisted by the committee led by Deputy Ministers of Ministry of Energy including technicians. The criteria were the endorsement of respected Myanmar Embassies, experience of Oil and Gas extraction, technology and financial capabilities as per the Certificate of Incorporation, Articles of Association, Memorandum of Association, latest Annual Report, latest Financial Statement. Details of the bid criteria used for the evaluation of the bids are presented in the Appendix 20 of the report.

Following the data overview, MoEE explained to the companies shortlisted, that their final proposals shall include MOU/MOA after cooperation with at least one Myanmar company registered at Ministry of Energy and that each company can apply for no more than 3 plots, and distributed forms of PSC Model Contract, Terms and Conditions and registered list of Myanmar companies.

26 companies submitted 54 final proposals for 16 plots. According to the press release, the list of 26 companies was published on the website of the Ministry of Energy at that time. We were not able to find out this list in the actual Ministry of Electricity and Energy website.

According to the press release, award procedures for final proposals were done as per selection criteria such as exploration period, procedures, expenditures, sharing ratios, experience and finance. According to the press release, the list of 11 companies retained for 16 plots was published on the website of the Ministry of Energy at that time. We were not able to find out this list in the actual Ministry of Energy website.

On 11 April 2013, MOGE announced another round of bidding for shallow water blocks (11 PSCs) and deep-water blocks (19 PSCs) as follows:

- Expressions of Interest were due on 14 June 2013;
- 61 bidders were shortlisted for the second round of bidding;
- 30 shortlisted bidders submitted bids on 15 November 2013; and
- 13 bidders were awarded 10 shallow water blocks and 10 deep water blocks in March 2014 as follows:

Offshore block winners				
Company name	Country	Number of blocks		
Shallow water blocks				
BG Asia Pacific and Woodside Energy (Myanmar)	UK and Australia	2		
Chevron (Unocal Myanmar Offshore Co, Ltd)	USA	1		
Oil India Ltd, Mercator Petroleum Ltd and Oilmax Energy	India	2		
ROC Oil and Tap Oil	Australia	1		
Berlanga Holding	Netherlands	1		
Transcontinental Group	Australia	1		
Reliance Industries	India	2		
Deep water blocks				
BG Asia Pacific and Woodside Energy (Myanmar)	UK and Australia	2		
Ophir Energy Plc	UK	1		
Shell Myanmar Energy and MOECO	Netherlands	3		
Statoil and Conoco Philips	Norway and USA	1		
Eni Myanmar	Italy	2		
Total E&P	France	1		

The criteria for the award of the above blocks were the endorsement of respected Myanmar Embassies, experience of Oil and Gas extraction, technology and financial capabilities as per the Certificate of Incorporation, Articles of Association, Memorandum of Association, latest Annual Report, latest Financial Statement. Details of the bid criteria used for the evaluation of the bids are presented in the Appendix 20 of the report.

On 7 May 2015, MOGE announced that another bidding round would not begin until 2016 at the earliest but did not disclose how many onshore or offshore blocks it would make available. We understand that no Oil and Gas permits have been awarded since the bidding rounds of 2013.

According to the register of licenses made available by MOGE, the following contracts related to the above awards were signed during 2014 and 2015:

Company	Activity type (Study Period, Exploration, Production)
Ltd	Study
Ltd	Study
vanmar	Study
Myanmar Pte. Ltd	Study
anmar Energy Pte.Ltd	Study
Iyanmar Offshore Co.,Ltd	Study
oration&Production Myanmar Pte. Ltd / e Energy (Myanmar)Pte.Ltd	Study
oration&Production Myanmar Pte. Ltd / e Energy (Myanmar)Pte.Ltd	Study
e Energy (Myanmar) Pte. Ltd./BG on&Production Myanmar Pte. Ltd	Study
e Energy (Myanmar) Pte. Ltd.	Study
P Myanmar	Study
ergy Pte.Ltd	Study
nmar B.V/Total E&P Myanmar	Study
nmar B.V/Total E&P Myanmar	Study
Industries Ltd	Study
Industries Ltd	Study
yanmar Pte. Ltd	Study
Tap Energy(M-7) Pte Ltd Study	
nmar B.V	Exploration
nmar B.V	Exploration
&P Pte. Ltd	Study
&P Pte. Ltd	Study
South Asia Ltd.	Exploration
ïdesh Ltd	Exploration
idesh Ltd	Exploration
International B.V	Exploration
unt Energy Corporation	Preparation
unt Energy Corporation	Preparation
Garigali Myanmar Inc	Exploration
Carigali Myanmar Inc	Exploration
ational Petroleum Co., Sdn.Bhd. nmar Co., Ltd. / Petronas Carigali Myanmar	Exploration
te. Ltd	Exploration
	nmar Co., Ltd. / Petronas Carigali Myanmar

process.

Permits transfers

MOGE consent is required in order for a company to transfer its interest under a PSC⁴⁴. Consent will take 90 days. The government has no pre-emptive rights. For the year ended 31 March 2016, we understand that there were no interests that were transferred⁴⁵.

Technical and financial criteria used

For the bid rounds under the new process (bidding rounds of 2013), MOGE set out the following bid assessment criteria:

- Technical capability;
- Financial capability;
- Prior experience in Myanmar;
- Financial terms for the block; and
- Experience relevant to the block (e.g. deep-water).

MOGE's Shallow/Deep Offshore PSC Selection Criteria allocated scores as follows:

No	Description	%
1	Work Programme and Expenditure	60%
2	Production Split	20%
3	Signature Bonus & Working Experience	10%
4	Financial Standing	10%
Total		100%

Details of the bid criteria used for the evaluation of the bids are presented in the Appendix 20 of the report.

Moreover, for onshore and shallow water blocks, potential bidders must partner with at least one national owned company which is registered with the Energy Planning Department (EPD). Bidders for deep water offshore blocks are not required to partner with a national company. With regards to the 2011 bid round for onshore blocks, local partners are thought to have acquired between 5% and 15% in the new projects.⁴⁶ The 2013 bid rounds have also resulted in domestic companies holding significant economic interests in joint ventures and PSCs. According to a study conducted by Global Witness, 29 of the 36 blocks awarded by MOGE in the 2013-14 rounds featured a Myanmar company as a minority partner.⁴⁷

After agreement between MoEE and selected candidates, the Ministry of Energy requested comments from respective Ministries such as the Union Attorney General Office, Union Auditor General Office, the Ministry of National Planning and Economic Development, Ministry of Planning and Finance and Central Bank for the draft contract.

Once MoEE has received comments from the relevant Ministries, draft contracts are submitted to the Economic Committee Cabinet and Myanmar Investment Commission for authorisation. After approval and permission of Myanmar Investment Commission, successful bidders can enter into the PSC Contracts.

The list of the selected candidates was announced on the Ministry of Energy Website which held a press release for announcement of selected candidates on 26 March 2014. We were not able to find out this list in the actual Ministry of Electricity and Energy website.

⁴⁴ Clause 17.2 of the Model PSC

⁴⁵ Interview with officials from MOGE, 2017

⁴⁶ Chandler and Khin Cho Kyi, 2014.

⁴⁷ Global Witness, Who Are the Real Winners of Myanmar's Latest Oil and Gas Block Sales (2014),

http://www.globalwitness.org/sites/default/files/Myanmar/MBriefingUpdated.pdf, pp. 8 - 11

Efficiency and effectiveness of these systems

The competitive bidding rounds organised by in 2013 and 2014 provides a more transparent system of awarding petroleum contracts. MOGE plays a central role in the licensing process in Oil and Gas by cumulating the contractor and regulatory functions. The details on the process, other than final results, are rarely published. Moreover, there is a legal vacuum in that area.

We therefore recommend that public disclosure of detail of candidates, We also recommend the review of MOGE mandate and separate its current regulatory function into another part of the Ministry of Electricity and Energy, to remove conflicts of interests.

3.2.7 Contract types

The Oil and Gas sector in Myanmar is governed by three types of contracts, as set out below:

- Production Sharing Contracts (PSCs): for Offshore and Onshore projects
- Performance Compensation Contracts (PCC): for onshore projects; and
- Improved Petroleum Recovery Contracts (IPRs): for onshore projects

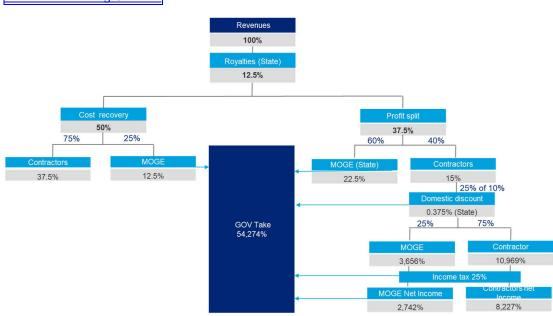
Only the terms and conditions of PSCs are published on the MoEE website⁴⁸. PSCs in Myanmar included the following terms:

	Onshore PSCs	Shallow water PSCs	Deep water offshore PSCs
Management	MOGE is responsible for management of operations. Contractor is accountable to MOGE for the execution of operations and the associated costs.	MOGE is responsible for management of operations. Contractor is responsible to MOGE for the execution of such operations and the associated costs.	MOGE is responsible for management of operations. Contractor is responsible to MOGE for the execution of such operations and the associated costs.
Preparatory Period:	Six months (after signing of contract), which may be extended.	Six months, which may be extended.	Six months, which may be extended.
Exploration Period	Initial term 3 years, 1 st extension 2 years, and 2 nd extension 1 year. Seismic and well commitments: negotiable	Initial term 3 years, 1 st extension 2 years, and 2 nd extension 1 year	Initial term 3 years, 1 st extension 2 years, and 2 nd extension 1 year
Production Period	20 years from completion of exploration or according to sales contract, whichever is longer	20 years from completion of exploration or according to sales contract, whichever is longer	20 years from completion of exploration or according to sales contract, whichever is longer
Signature bonus:	Amount agreed in the contract. Payment within 30 days of approval from MIC on EIA/SIA	Amount agreed in the contract. Payment within 30 days of entering Exploration Period	Amount agreed in the contract. Payment within 30 days of signing PSC [amended to 30 days after start of Exploration Period]
Relinquishment:	100% at end of Exploration Period, less Discovery Areas and Development and Production Areas.	100% at end of Exploration Period, less Discovery Areas and Development and Production Areas	100% at end of Exploration Period, less Discovery Areas and Development and Production Areas
Royalty:	12.5% of available petroleum (10% for PSC up to 2012)	12.5% of available petroleum (10% for PSC up to 2012)	12.5% of available petroleum (10% for PSC up to 2012)
Cost recovery	Limited to 50%	Limited to 50% in water depth of 600 feet or less; 60% for water depth exceeding 600 feet	Limited to 60% in water depth of 2,000 feet or less; 70% for water depth exceeding 2,000 feet
Production split:	Progressive depending on production. Ranges from 60 to 90% for crude oil and natural gases	Progressive depending on production. Ranges from 60 to 90/85% for crude oil and 65/60% to 90% for natural gases	Progressive depending on production. Ranges from 60/55% to 85/80% for crude oil and 60/55% to 90/80% for natural gases

⁴⁸ http://www.energy.gov.mm/

	Onshore PSCs	Shallow water PSCs	Deep water offshore PSCs
Production bonus	Progressive depending on production. Ranges from USD 0.5 million to 6.0 million	Progressive depending on production. Ranges from USD 1 million to 10.0 million	Progressive depending on production. Ranges from USD 1 million to 10.0 million
Domestic requirements:	20% of crude oil and 25% of natural gas from the contractor's share of profit realized from the sale of petroleum on the domestic market, at 90% of fair market prices	20% of crude oil and 25% of natural gas of contractor's share of profit realised from the sale of petroleum on the domestic market, at 90% of fair market prices	20% of crude oil and 25% of natural gas of contractor's share of profit realized from the sale of petroleum on the domestic market, at 90% of fair market prices
Training fund:	USD 25,000 pa during exploration USD 50,000 pa during production	USD 25,000 pa during exploration USD 50,000 pa during production	USD 50,000 pa during exploration USD 100,000 pa during production
State participation	15% with MOGE option to increase to 25%	Up to 20% with MOGE option to increase up to 25%	Up to 20% with MOGE option to increase up to 25%
Other	EITI implementation Contractor must include a company registered in Myanmar	EITI Implementation CSR Obligations. Contractor must include a company registered in Myanmar	EITI Implementation CSR Obligations. Contractor must include a company registered in Myanmar

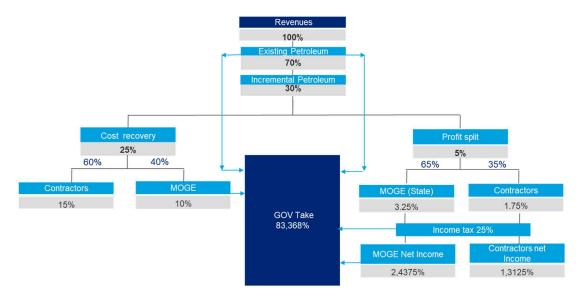
Graphic 9: below shows the production sharing mechanism for petroleum contracts ⁴⁹:



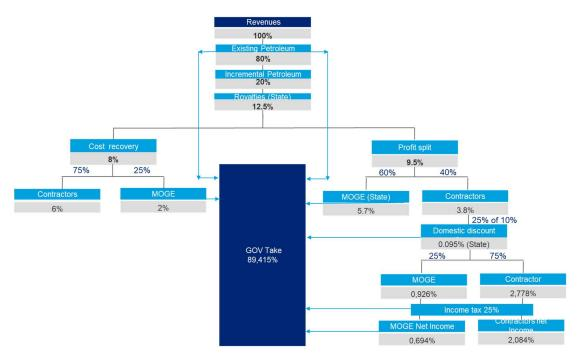
Production Sharing Contract

 $^{^{\}rm 49}$ For PSC up to 2012 royalties were 10% of available petroleum.

Performance Compensation Contracts (PCC)



Improved Petroleum Recovery Contracts (IPRs)



3.2.8 Tax regime applicable to Oil and Gas companies

Companies in the oil and gas sector are subject to a 25 % tax on profits under the Income Tax Law. There is a five-year tax holiday under the FIL of 2012 (the 2012 FIL), beginning when the commercial production period starts in respect of PSCs approved under the 2012 FIL.

Depreciation may be deducted in calculating a company's income tax liability at the following rates, subject to the applicable cost recovery limit:

Category	Depreciation rate
Plant and machinery, pipelines	5 %
Oil rigs, survey equipment	10%
Shaft drilling equipment	20%

The 2012 Foreign Investment Law (2012 FIL) was repealed by the 2016 Myanmar Investment Law (2016 MIL). Rules for the 2016 MIL have not yet been passed. It is uncertain about the tax holiday period under the 2016 MIL. Notification No. 10/2017 of the Myanmar Investment Commission (MIC) defines less developed regions, moderate developed regions and developed regions, and tax holiday periods are specified accordingly.

Under the 2017 Union Tax Law, Commercial Tax shall be levied at 5 % on exporting crude oil and Special Goods Tax shall be levied at 8 % on exporting natural gas.

Customs duties vary depending on the customs classification of the goods. Companies with projects approved under the FIL may receive either an exemption or relief from customs duty as an investment incentive.

3.2.9 Policy on disclosure of contracts

In Myanmar's oil and gas sector, operations are mainly governed by contracts between Myanmar Oil and Gas Enterprise (MOGE) – a 100% State Owned Enterprise– and private operators. The existing Oil and Gas contracts are predominantly PSCs entered into by MOGE and private operators. PSCs are all based on a model contract that MoEE has used for several years.

The typical model contract between oil and gas operators and MOGE (PSCs) includes a confidentiality clause by which the parties agree not to disclose "data and information purchased or acquired" or obtained "during the course of operations," but the clause does not expressly prohibit disclosure of the contracts themselves. Moreover, the Oil and Gas legislation does not include any express restrictions on the public disclosure of contracts and licenses by the government.

In practice, contracts are confidential, but a model short-form "terms and conditions for PSCs"⁵⁰ (which sets out the key financial and production sharing regime) is publicly disclosed by MoEE but does not include the full terms of the contracts.

Furthermore, we received the standard terms and conditions of PSC, PCC and IPR for onshore and offshore blocks from OGPD. These standards Terms and Conditions are presented in Appendix 12 of the report.

A copy of the PSC between MOGE and Total E&P for the Yadana project dated 9 July 1992 is also available on the MoEE website⁵¹ but no other long-form PSCs are publicly available. Under this contract, information regarding the exploration period, the work programme and expenditure, production periods, royalties, production shares, data fees, production bonuses for both crude oil

content%2Fuploads%2F2013%2F10%2FModel-Production-Sharing-Contract-Onshore.docx&usg=AOvVaw0X90Y78zuuIE4-E7ubta31

⁵⁰ https://www.google.tn/url?sa=t&rct=j&q=&esrc=s&source=web&cd=2&cad=rja&uact=8&ved=0ahUKEwjgnZbP-8rYAhXMDuwKHVdwBNUQFgguMAE&url=http%3A%2F%2Fcharltonsmyanmar.com%2Fwp-

⁵¹ http://archive.resourcegovernance.org/sites/default/files/Total%20PSC.pdf

and gas, domestic requirements, cost recovery provisions, training and research and development funds, state participation, income tax and tax holiday periods, profit sharing and arbitration, and governing laws are described. However, the contract does not include the amount of signature bonuses paid by Total.

We understand that the Myanmar EITI Leading Committee is currently discussing whether or not to follow the encouragement provided in the 2016 EITI standard and include disclosure of oil and gas contracts as a part of EITI work plan.

3.2.10 State's participation in the Oil and Gas sector

The Constitution of the Republic of the Union of Myanmar 2008, stipulates that the state is the ultimate owner of all-natural resources including Oil and Gas. The State's intervention in the Oil and Gas sector is made through the State-Owned Enterprise "MOGE" and the Production Sharing Contracts signed with contractors.

MOGE – a 100% State Owned Enterprise (SOE)

In 1989, Myanmar enacted its State-Owned Economic Enterprise Law, identifying key areas of economic activities where the State would exercise control via SOEs. Although this law remains in effect, the Foreign Investment Law largely determines, in practical terms, how GOUM exercises its involvement in the extractive industries sector. For example, in contrast to the State Owned Economic Enterprises Law, GOUM no longer exercises its right to monopolise the extraction of resources.

Myanma Oil and Gas Enterprise (MOGE) was established in 1963 after nationalisation of the Burmese petroleum industry. MOGE is a 100% state-owned economic enterprise (SOE) overseen by the Ministry of Electricity and Energy (MoEE).

MOGE appears to play a dominant role in all aspects of the state's management of the sector, including policy-making, regulation and oversight, commercial participation and revenues collection. It supervises mapping for the oil and gas sector, provides detailed maps of all oil and gas blocks, and sets procedures for bidding and licensing.

MOGE, which is responsible for E&P of petroleum within Myanmar, and has exclusive rights to carry out all oil and gas operations with private contractors. MOGE's most significant commercial obligations lies in its participation in oil and gas project groups. It is likely that this role generates the largest share of MOGE's revenues and accounts for the largest share of the company's expenditures. According to the Foreign Investment Law (2012)—which modelled on mandatory established in the State-Owned Economic Enterprises Law (1989)—any private company that wants to extract oil or gas must enter into a joint venture with MOGE or a private Myanmar company. The Foreign Investment law is currently being revised.

The natural gas sector is also under the responsibility of MOGE. MOGE is responsible for the upstream petroleum sub-sector, and has four basic responsibilities:

- to explore and produce oil and gas using its own resources;
- to supply domestic natural gas by constructing its own pipelines;
- to supply compressed natural gas (CNG) as a substitute fuel for vehicles; and
- to participate in and oversee production-sharing agreements in cooperation with foreign oil companies.

MOGE's Commercial role

Core features of MOGE's commercial role in oil and gas project groups include:

• "Equity participation," meaning that MOGE is at least a 15-25% owner of the ventures created to manage petroleum projects.⁵² MOGE 's equity participation in the year 2015-2016 is detailed in table 17 below. We understand that there are no mandatory requirements

 $^{^{\}rm 52}$ Clause 19.1 of the Model PSC

regarding the State's interest in JV. We also understand that MOGE does not hold any interests in the capital of Oil and Gas operators;

- Its role as the recipient of the State's share of profit oil and gas under contractual productionsharing arrangements (the share has been reported to range from 60 to 90% once allowable costs have been recovered);⁵³
- Formal power to "be responsible for the management of Petroleum Operations," principally via its chairmanship and majority membership in the Management Committee to be set up with its contractors for the project. The model contracts we have seen call for decisions by this Management Committee to be made unanimously, which gives both MOGE and the Contractor veto power over key decisions.⁵⁴

MOGE's role in revenues collection

Beyond its commercial responsibilities, MOGE plays major role as a recipient of revenues resulting from the oil and gas contracts provisions.

The model PSC provides MOGE with a significant role in the monitoring and collection of various payment streams. In accordance with the model PSC, MOGE is responsible for taking and marketing the State's share of profit oil, as well as collecting signature and production bonuses, data fees, and training funds that the contractor pays in cash. Section 3.6.2 provides details of the revenues collection process in the Oil and Gas sector including the transfers between MOGE and other Government Agencies.

MOGE's role in monitoring the contractor's performance and law enforcement

According to the model PSC, MOGE holds most of the important oversight powers associated with oil and gas projects, including:

- approval of contractor appraisal programmes, development plans, work plans and annual budgets (sections 6 – 8 of the model PSC);
- monitoring of contractor performance against agreed obligations during exploration periods (sections 4 – 5 of the model PSC);
- assessment of contractors' valuation of crude oil (section 12 of the model PSC); and
- Oversight of contractor training programs (section 15 of the model PSC).

MOGE also plays a central role in:

- supporting of extractive projects by providing logistical assistance, identifying subcontractors and service providers, and supporting contractor companies to obtain visas, work permits, approvals, transportation and security;
- strengthening of commercialisation capacities by setting up joint ventures with private companies to provide support services - in particular, seismic surveys, drilling support and pipeline development; and
- allocation of licenses; monitor of implementation of the country's legal regime; and efforts to develop commercial capacity (see Section 3.2.5 of this report).

MOGE ownership/partnership interests

MSG agreed that MOGE should disclose their level of beneficial ownership in oil and gas companies operating in Myanmar, including those held by SOE subsidiaries and joint ventures, and any changes in the level of ownership during the reporting period. Details of public interests reported by MOGE is set out in the following table.

⁵³ Clause 9.7 of the Model PSC

⁵⁴ Annex E of the Model PSC

	Project	Operator	%			Interes	t distr	ibution (ir	1 %)		
	Yadana	TOTAL	31.2	MOGE	15.0	UNOCAL	28.3	PTTEP	25.5		
	Yetagun	Petronas	40.9	MOGE	20.5	Nippon Oil	19.3	PTTEP	19.3		[
Offshore projects	Shwe	Daewoo	51.0	MOGE	15.0	ONGC Videsh Ltd	17.0	Gail JJ India Ltd	8.5	Korea Gas Corporation	8.5
	Zawtika	PTTEP	80.0	MOGE	20.0						[
	Chauk Oil Field	Goldpetrol	45.0	MOGE	55.0						
Onshore projects	YNG Oil Field	Goldpetrol	45.0	MOGE	55.0						
	Mann Oil Field	MOGE	65.0	MPRL	35.0						

Table 18: State participation in Oil and Gas projects as at 31 March 2016

Source: MOGE

Moreover, MOGE hold 7.3% and 49% in the SEAGP and SEAOP projects respectively.

According to the data provided by MOGE, there is no state participation in the equity of the Oil and Gas companies as at 31 March 2016. Furthermore, the percentage of participation in the JV has not changed between 31 March 2015 and 31 March 2016.

3.2.11 Financial relationship between MOGE and the State

MOGE earnings represent a major share of the State's revenues, ranging from 67% in fiscal year 2009/10 to a low of 13.2%⁵⁵ in 2015/16.

At the beginning of 2012, the Government of Myanmar enacted progressive changes to reduce the payments that profitable SOEs are obligated to pay to the State, and to increase these companies' abilities to keep these revenues. Prior to the 2012/13 fiscal year, SOEs were required to pay all of their net profits into the State Fund Account (SFA), split between 30% income tax and 70% as "SOE contributions.⁵⁶

The reforms launched in 2012/13 dramatically reduced these payment obligations. SOEs continue to receive allocations each year from the budget, which are designed to meet all of their running costs (including operational expenditure, capital costs, etc.), except for raw materials purchases. These raw materials costs are to be paid from the SOE's accounts, which can carry a balance from one year to the next⁵⁷. Government officials inform us that the raw materials costs represent a relatively small proportion of the costs of extractive industry SOEs, meaning that the large majority of their costs are covered by the annual budget allocations. For the case of MOGE, we noted that no budget allocation has been made for the fiscal year 2015-16. This is explained by the large profits made which broadly cover the costs incurred during the period.

Once the costs have been covered, SOEs are now required to pay 45% of net profits into SFA (income tax at a reduced 25% rate and 20% as "state contribution)⁵⁸.

These policy reforms are in line with the government's objective of making SOE revenue flows more akin to those of commercial companies operating in the normal course of business. They appear to allow profitable SOEs to keep large revenues in their Other Accounts, without clear limitations on what they can do with those funds. From the government perspective, the changes seek to "enable profitable SOEs to become financially independent." The Government's rationale suggests that the objectives of (a) increasing incentives in order to improve efficiency and commercial awareness by giving companies leadership more control over profits, and (b)

58 Budget Department, Ministry of Finance

⁵⁵ EITI figures

⁵⁶ Treasury Department, 2014.

⁵⁷ Responsibility to pay for raw materials costs has been transferred progressively to the SEEs over time. Beginning in fiscal year 2012/13, SEEs were required to cover 78 percent of their raw materials expenditures from their own accounts. Beginning in 2013/14, profit-making SEEs were required to cover 100 percent of their raw materials expenditures, while loss-making SEEs were required to cover 80 percent. Beginning in 2015/16, both profit-making and loss-making SEEs will be required to cover 100 percent of their raw materials expenditures. Source: consultations with Ministry of Finance, *Union Budget Law*, 2015, 9 April 2015, Part III

empowering the companies to undertake more ambitious investment programmes to widen their activities.

All residual revenues (after a profitable SEE pays these taxes and contributions) may be retained in the SEE's "Other Accounts" as the company's "own funds for the purpose of accumulation. The amounts from these Other Accounts is not transferred to any other Government Entity.

In 2015/2016, the sums retained by MOGE after the payment of transfers to the central government equalled 37% and 4% of total Oil and Gas revenues and public expenditure respectively. MOGE deposited approximately \$ 644.7 million (788.8 billion kyat) into its "Other Accounts" that year and the six leading upstream SOEs taken together deposited \$ 762.5 million (932.9 billion kyat) into these accounts.

The balance, receipts and expenditures of MOGE Other Accounts in FY 2015-2016 is as follows:

	Amount (in million MMK)
Opening balance as at 1 April 2015	4,062,632
Add: Total Received Amount	1,910,250
Crude	182,365
Gas	673,899
Other (CNG, Service, Other)	1,053,987
Less: Total Expenditure Amount	(1,121,369)
Material	(82,801)
Income Tax	(211,841)
State Contribution	(217,354)
Commercial Tax	(266,624)
Cash Call	(338,793)
CSR	(3,955)
Closing balance as at 31 March 2016	4,851,513
Source: MOGE	

Table 19: MOGE "Other Accounts," as at 31 March 2016, per EITI report

We understand that in the case of MOGE, MoEE exercises a degree of control over the ways in which MOGE may spend its funds. But, there is no clear rules governing MOGE expenditures and MOGE's use of its retained profits. This situation makes difficult to assess the balance between the retained profits and the SOEs' needs for funds to cover its administrative and operational charges. The excessive retained profits may in fact be used to cover the needs for other critical public programmes.

Control of MOGE accounts

We understand that the amounts held in the Other Accounts are verified and approved by the Union Auditor General's Office.

In keeping with the State Fund Accounts Directive, which was issued in 1989, SOEs (including MOGE) are required to submit a summary statement of revenues and expenditures to MoPF annually. However, data on the revenues, transfers or expenditures of the extractive sector SOEs (including MOGE) are not systematically published and what few data are available are often aggregated to a degree that makes them difficult to analyse. The MOGE statement of revenues and expenditures for the year 2015/2016 is detailed as follows:

Table 20: MOGE total revenues and expenditures in FY 2015-2016

		revenues and expendin	ules III F 1 2015-2010	In million MMK
	Current	Capital	Financial	Total
Revenues	1,951,665	37	39,335	1,991,036
Expenditures	(1,279,372)	(32,736)	(85,206)	(1,397,315)
Total Source: MoPF	672,293	(32,700)	(45,872)	593,721

Payments received, and transfers made by MOGE during the fiscal year 2015-2016 are summarised as followings:

In million MMK

Contractual and fiscal information	MOGE
Total payments made to the government	1,053,589
Transfers to IRD and Customs Department	493,163
State contribution declaration	217,354
Transfers to OGPD (formely EPD)	343,072
Transfer of funds, earnings, reinvestment, and third- party financing	Other than the transfer of funds through state contribution payment, there are no other fund arrangements with the government or third party.
Payments made to finance/ fund social services, public infrastructure, fuel subsidies and national debt (Quasi-fiscal expenditures) ⁵⁹	CSR expenditures: 3,955 Subsidies: None (MMK 181,176 million reported for FY 2014- 2015 as domestic gas subsidies
Loans/borrowings extended from the national government or department agencies	Please see Section 6.8
Loans or loan guarantees to mining, oil and gas companies operating within the country	Please see Section 6.8

Source: EITI declarations

3.2.12 Local contents and social payments

PSCs require the contractor to supply the domestic market with 20% of crude oil and 25% of natural gas of its share of profit on petroleum sales to the domestic market, at 90% of fair market prices.

PSCs in the 2013 bid rounds include specific obligations with regards to employment and training of Myanmar citizens, providing industrial training and education of Myanmar nationals selected by MOGE, and giving preference to Myanmar goods and services.⁶⁰ According to the new PSCs, contractors are required to make the following contributions:

- Training Fund: US\$25,000 per annum during exploration, US\$50,000 per annum during production;
- Research and Development Fund: 0.5% of the contractor's share of profit on petroleum

The model Production Sharing Contract (PSC) does not require a social investment programme but there is discussion within MIC of strongly encouraging all investors to put aside a budget for CSR programmes of 1-3% of their pre-tax profits, and to take decisions on spending this in cooperation with local communities and authorities.

Currently PSCs simply require the company signing the agreement with MOGE to "expedite the Corporate Social Responsibility in the area in accordance with the company's policy"⁶¹ which leaves the approach up to the individual company. This provides for flexibility in designing a programme but assumes that companies have the appropriate experience in designing useful CSR/social investment programmes. The tendency is for companies to contribute voluntarily to obtain a de facto "social licence to operate", especially in areas where there is conflict, competing land uses, relocation of people or economic activities.⁶²

⁵⁹ Details of the quasi-fiscal expenditure are presented in the Section 6.7 of the report

⁶⁰ Sections 15 of PSC

⁶¹ Clause 17.2

⁶²See CSR programme of MPRL E&P Pte Ltd as an example of voluntary community development contributions

3.2.13 Reforms in the Oil and Gas sector

Quasi-fiscal expenditures

Starting from the fiscal year 2015-2016, MOGE has set up a CSR fund. 2% of MOGE's net profit will be paid into this fund every year. According to MOGE, MMK 10.496.98 million which represents 2% of MOGE net profit were allocated to the CSR fund in 2015-2016. The total CSR expenditures amount to MMK 3,995.0 million. Details about these CSR expenditures are provided in the Section 6.7 of the report. Environmental rules

The Ministry of Environmental Conservation and Forestry issued the National Environmental Quality Emission Guideline (EQEG) on 29 December 2015 as Notification No. (615/2015). EQEG provides the basis for the regulation and control of noise and vibration, air emissions and liquid discharges from various sources in order to prevent pollution for the purposes of protection of human and ecosystems. EQEG applies to both onshore and offshore oil and gas sectors, including seismic exploration, exploratory and production drilling, development and production activities, offshore pipeline operations, offshore transportation, tanker loading and unloading, ancillary and support operations, and decommissioning.

3.3. Mining sector

3.3.1 General context of the mining sector

Myanmar has diverse and largely untapped geological resources which will make mining a significant driver of the country's economic development in the decades to come. Myanmar's mining sector is not as developed as its oil and gas sector as the level of foreign investment is much lower. However, the country has extensive mineral resources, which is attracting considerable interests from international mining companies.

Mineral deposits cover all sectors, including base metals (gold, copper, silver, lead, zinc, tin, manganese and antimony), industrial minerals (cement, clays, gypsum, fertilizer bases, dolomite, limestone, salt and barite), energy sources (coal and uranium) and gems (jade, rubies, spinel, period, sapphire, kyanite)⁶³.

Myanmar's mining sector is made up of large scale mining, small scale artisan extraction and a certain amount of informal mining. The mining sector operates both through granting concessions to private investors and through State Owned Mining Enterprises placed under the authority of the Ministry of Natural Resources and Environmental Conservation (MONREC).

In the precious gem subsector, around 90% of the world's supply of Rubies are sourced from Myanmar and the country is also the world's largest single source of Jade. The Government of Myanmar prohibits the extraction of precious gems by foreign investors.

Copper makes up the largest export metal in the mining sector, while silver, lead, tin, tungsten and antimony deposits are widespread across the country.

3.3.2 Mineral resources

a) Gems and Jade

Myanmar rubies and jadeite continue to command the highest prices on international markets, and Myanmar is the world's single largest source of jadeite (jade) globally, accounting for an estimated 90% of global production⁶⁴.

⁶³ 2012 Minerals Yearbook, Burma, U.S.Geological Survey

⁶⁴ Source: Gemstone Sector Review, Emma Irwin – July 2016

Coloured gemstones are mined in approximately 50 countries worldwide. Of these, Myanmar is renowned for its abundance of high quality gemstones, including world-class rubies, sapphires (ruby and sapphire are both a variety of corundum) and jadeite. Other gemstone varieties found in Myanmar include spinel, diamonds, tourmaline, period, topaz, garnet, moonstone, lapis lazuli, chrysoberyl, amber, quartz, and more. There are also a few extremely rare varieties of gemstone that are unique to Myanmar and which have never been found anywhere else in the world.

Myanmar's main gem-producing areas are geographically located along the North-Eastern mountainous regions, with jadeite deposits almost exclusively in Kachin state as well as Sagaing, and other coloured gemstones in Shan, Mandalay, Kachin, Kayin and Tanintharyi. Many of the known

gemstone tracts are in, or bordering, conflict zones. The major gemstone deposits in Myanmar include:

- the large jadeite areas in Hpakant (Kachin State) and Hkamti (Sagaing), and
- the Mogok Stone Tract (Mandalay Division) famous for its ruby and sapphire deposits

In Myanmar, gems and jadeite are sold to international buyers at the annual Gems Emporium, held in Nay Pyi Taw, as well as in shops and markets across the country. Foreigners are prohibited by law from extracting Myanmar's gemstones, including entering into joint venture partnerships with Myanmar citizens. Only Myanmar citizens are allowed gemstone permits.

While a number of geological surveys of Myanmar's gem-producing areas have been undertaken over the past decades, the quality and reliability of these is not known, and there is very little publicly available information. The lack of clear and up-to-date geological information leads to a considerable amount of speculation and misinformation about potential gem-yielding areas, makes the allocation of gemstone production permits more challenging, and is also therefore a deterrent to investors. This is an area requiring further attention and strengthening.

Coloured Gemstones

The Mogok valley in Mandalay Division, around 150 miles North East of Mandalay, is probably the most well-known of Myanmar's gem producing areas due to its famous ruby deposits, and the Mogok stone tract has been known throughout history as the 'Land of Rubies'. The allure of certain wealth in return for control of the gemstone mines has fuelled conflicts in this area throughout history. It is commonly estimated that 80 - 90% of the world's rubies come from Myanmar⁶⁵.

In the 1980s and 1990s rubies from newly discovered deposits in Mong Hsu in Shan State flooded the international ruby markets, mostly via Thailand. This was followed by promising ruby and sapphire deposits in Namya in Kachin State, near Hpakant and the Chinese border, particularly during the 1990s. The quality of rubies from these deposits is not considered as good as those from Mogok.

<u>Jadeite</u>

Jadeite (jade) is found predominantly in the Hpakant area of Kachin State as well as Mohnyin, and also in Hkamti Township in Sagaing Division. Myanmar is the world's main commercial source of jade although jadeite also occurs in Guatemala, Japan and the US. It is commonly estimated that up to 90% of the world's jade is now mined around the Hpakant area and sold to Chinese buyers¹⁸. Myanmar's 'imperial jade' is the most valuable in the world with its translucent to almost transparent bright emerald green colour.

b) Other minerals

Cathode Copper

Cathode Copper is produced from S & K Mine, Monywa in Sagaing division, Upper Myanmar. The mine started its commercial production in January 1999 and annual production in FY 2015-2016 was approximately 6,015 tonnes. The Mine is operated by Myanmar Ivanhoe Copper Company Ltd(MICCL) a 50:50 Joint Venture Company between the Ivanhoe Holding Ltd and the No. 1 Mining

⁶⁵ Source: Gemstone Sector Review, Emma Irwin – July 2016

Enterprise, a state-owned enterprise. Cathode Copper produced by MICCL is registered with London Metal Exchange.

Refined Lead/ Refined Silver and Zinc Concentrates

Mining operations in Namtu Bawdwin lead/zinc mine started since the 15th century. The mine was operated by the Burma Mines Ltd prior to Myanmar's independence from British Colonial rule and became a joint venture operation in 1951. The mine is currently operating under No.1 Mining Enterprise. Other lead/zinc mines under No. 1 Mining Enterprise are Yadanatheingi and Bawsaing mines all of which are located in the Shan States. Bawdwin underground mine has its own concentrating plant for upgrading of sulphide ores of lead, where after the concentrates are fed into smelter at Namtu to produce refined lead and refined silver and zinc concentrates. By- products are copper matte, nickel speiss, antimonial lead. There are privately owned lead/zinc mines in the same region. Major share of lead/zinc production are exported. Silver and lead produced by the No.1 Mining Enterprise are also registered with London Metal Exchange.

Refined Tin, Tin Concentrate, Tin Wolfram mixed concentrates

Mawchi mine, located in Kayah State was well known for its tin tungsten scheelite mixed concentrate in the world market until most of the installations were destroyed during the Second World War. Tin and Tungsten mixed concentrates are also produced from various mines in Taninthayi division. Heinda Kanbauk and Kalonta tin mine are major tin producing mines. All tin and tungsten mines have been privatised and at present there is no state operated tin and tungsten mines except for one tin smelter in Thanlyin.

Coal

In the State Sector Kalewa underground coal mine and Namma opencast coal mine operate under No. 3 Mining Enterprise. In the private sector, Mawdaung opencast mine in Taninthayi division produces over 500,000 tonnes annually which are exported across the border to Thailand. Private owned coal mines in Shan State are operated by local entrepreneurs for local consumption. A 120 MW coalfired power plant is being built at Tigyit in the Shan State and coal production will increase significantly in the near future.

<u>Gold</u>

The Kyaukpahto gold mine located in the Kawlin township Sagaing division is operated by No.2 Mining Enterprise, while private gold mines in Mandalay division, Sagaing division and Kachin States operate with production sharing contracts signed between private mining companies and No.2 Mining Enterprise.

The government is working in joint venture with three foreign companies for exploration of gold, while another company is already at the production stage.

Iron and Steel

No.1 Iron and Steel Plant at Pyin Oo Lwin smelts iron ore from Kyatwinye iron mine located 26 miles to the South East of Pyin Oo Lwin. No.1 iron steel plant produces sponge iron, pig iron and steel, steel grinding balls and steel round bars. The products are used locally for construction works.

Limestone

Two types of limestone are produced in Myanmar depending on the physical properties. Limestone which has a high calcium content with no outstanding physical appearance is used as raw material for cement production while limestone with inclusions giving rise to beautiful a texture and colour is used as decoration limestone, known as dimension stones. One of the outstanding decoration quality lime stone mine is situated near Loikaw. Limestone production is sufficient for the local cement industry.

c) Pearls

Pearls may be cultivated from either wild fished oysters or hatchery-produced shells. The Myanmar pearl industry has moved quickly to produce increasingly large quantities of pearls from hatcheries rather than from wild shells as in the old days. The British engaged in pearling for natural varieties in the Myeik Archipelago as early as 1891. The pearl industry was eventually nationalized under the socialist regime. In 1988 the government embraced a free market philosophy, and by 1996 foreign pearl companies began investing in Myanmar. The first was the Thai-owned Andaman Pearl Co.

In 1995 the Tasaki Co. signed a joint venture agreement with the government. After that The Myanmar Atlantic Pearl Co., based in Australia, in 1998; signed a joint venture agreement with the Myanmar Pearl Enterprise to culture pearls in the Myeik Archipelago. The company specializes in the culture of South Sea pearls. There are many varieties of pearls in the world today, including black pearls, tiny akoya Japanese pearls and freshwater pearls from China and India. But of all these, South Sea pearls are most valued and fetch the highest price⁶⁶. The product sharing agreement give the government of Myanmar 25% of the pearls produced and then free to dispose of 75 % for the Australian company that can sell them locally or export them without paying any further taxes.

In Myanmar there are five (5) companies - Nino Pearl, Myanmar Andaman, Tasaki Shinju, Atlantic Pearl and Aung Kyaw Si Jewellery Co, Ltd-involved in the business of pearl production.

The sector is regulated by the government's Myanmar Pearl Enterprise under the Ministry of Mines. In 2011-2012 the country produced 513,936 pearls, the next year 549,773, followed by 627,096, and 712,584 pearls in 2014-2015. The largest buyers of Myanmar pearls are Japan, Hong Kong, and China⁶⁷.

3.3.3 Context of the Artisanal Mining sector in Myanmar

Artisanal Ruby Mining

Artisanal mining, particularly for gold, has long been a traditional livelihood activity for people in areas where gold is present in alluvial systems. The equipment used in this process is very modest, requiring only a bamboo tripod mounted gravity riffle table, wooden gold pan and basic digging equipment.

In the mid-1990s Myanmar opened up to admit private interests and tourists from the outside world. Gemstone and jade mining were slightly liberalised and expanded. The major ruby mining areas of today, include the Mogok Stone Tract, and Mong Hsu in Shan State, while jade and the rarer jadeite are primarily mined in the Kachin State around Hpakant.

The mines of Mogok, and sub-mines in the surrounding areas have produced many of the finest rubies in the world. In addition to rubies, the land yields sapphires, spinel, period, aquamarine and a variety of other semi-precious stones.

Some smaller ruby mining areas also became official sources in the 1990s at Nawarat (also called Pyinlon) and Namhsa in Shan State, Sagyin (near Mandalay), Thabeitkyn and Kathe along the Irrwaddy River West of Mogok, Namya, which is located in the Kachin State a few miles from Hpakant near the Chinese border, and others.

Artisanal Gold Mining

Since the mid 1990s artisanal mining carried out mainly by locals, has gradually been replaced by mechanised equipment. These include riverbed mining with bucket and suction dredges as well as hydraulic mining of river banks and large open cast and shaft mines. On land, more and more areas are being deforested in order to make way for mining and to build the necessary infrastructures. Together with the mining activities, the use of the mining agent mercury has

⁶⁶ http://www.myanmargems.com/pearlproducers.htm

⁶⁷ https://www.mmbiztoday.com/articles/can-pearls-be-southern-myanmars-new-big-industry

increased. Methods of mining that disturb increasingly large areas of land are spreading, including employment of cyanide leaching, as the most easily accessible alluvial gold is depleted and deposits deeper in the ground and in hard rock are exploited.

There is very little available information about ASM of coloured gems or jade in Myanmar. ASM gold mining on the other hand remains extremely common in Myanmar, with hundreds of thousands of people thought to be involved across the country. It is known that historically ASM gemstone mining was common and practiced widely. However, the increase in larger scale mechanised gem production over the past few years, together with tighter government control of gem-producing areas, has left little room for informal subsistence miners to operate⁶⁸.

In May 2016 it was reported that following a visit to the area by the new minister for natural resources and environmental conservation, the government agreed to step up supervision of jade mining in Hpakant. The ministry is proposing that tailings/waste be discarded in old mine pits, and at the time of writing, discussions about this are continuing with the state government⁶⁹.

3.3.4 Main mining projects

Projects	Status (start-up vear)	Location	Ore reserve
Modi Momi Gold	Operating	Yamethin Township	A survey of the concession estimates it holds more than 2.3m oz of gold, and refined gold production reached 52,600 oz from September 2011 to March 2015.
Long Keng zinc mine	Operating	Township of Lashio	The Long Keng zinc mine covers 8km2 of highly prospective ground and hosted two surface outcrops of high-grade smithsonite with a historical Inferred Resource of 170,000 tonnes at an average grade of 37 % Zinc for a total metal content of 63,000 tonnes. The ore is presently being processed at the Lashio Zinc refinery.
Monywa Copper Project	Operating	Letpadaung, Salingyi Township, Sagaing Region	0.1% Cu (Letpadaung deposit) and 0.15% Cu (three other deposits) cut-off grades. 0.43 g/t Au and 6 g/t Ag reported in early estimations. This may not be a genuine porphyry copper deposit, but a high-sulfidation Cu(Au) deposit. A porphyry copper may well lie below.
Tagaung Taung Nickel Deposit	Operating (2011)	Mandalay Region, ThabeikkyinTownship,	It has been estimated at 40 million tons of lateritic nickel ore with an average content of 2.02 % Ni based on 1.40 % cut-off grade, in TagaungTaung area. Chromite is also associated with nickel silicate.
Kalewa Coal Mine	Operating	SagaingRegion, Kalewa Township, Thickchauk village west bank of Chindwin river.	New Energy and Industrial Technology Development Institute (NEDO) from Japan carried out check boring in limited area, approximately 5.5 square km (3.6km x 1.5 km) during 1999-2000 and estimated the in-situ ore reserves of 15.3 million tons for 9 feet, 6 feet and 4 feet coal seams. Ore reserves will be increased if more borings are carried out in the northern extension area. According to the feasibility study by UNIDO Mission, Mining method proposal was combination of Underground mining Longwall mining system and open cut mining. Estimated total production envisaged was 140,000 tons per mine annually for 2 mines.
BophiVum Chromite Deposit	2013-2015 Operating	Chin State, Tidim Township	 Joint research project between DGSE and Korea Institute of Geoscience and Mineral Resources (KIGAM) Irregular, Lenticular, Lenses, pockets. Podiform type, disseminates, leopard textured, nodular, massive. Demarcated 12 km² wide target area, drilled 6 drill holes totaling in 600 meters depth.

Ongoing mining projects in Myanmar can be summarised in the table below:

⁶⁸ Source: Gemstone Sector Review, Emma Irwin – July 2016

⁶⁹ Source: Gemstone Sector Review, Emma Irwin – July 2016

Projects	Status (start-up year)	Location	Ore reserve
			 15 primary chromite outcrops and 29 chromite float occurrences were observed. Measured reserve - 7780 tons Indicated reserve - 12080 tons Average grade - Cr- 12.61 %, Ni- 0.41 %
TaungNgalTaung Limestone Exploration	May 2013 to Oct. 2013	Bago Region, Padaung Township	 DGSE exploration project. Drilled 6 drill holes Measured reserve 31.43 million ton with CaO-45.26 %, MgO-1.68 %, SiO₂-13.53 % Indicated reserve 2.01 million ton with CaO-46.71%, MgO-0.83%, SiO₂-9.9 %
Loi Tom Coal Exploration	Feb.2013 to Mar. 2014	Shan State (North), Tang Yan Township.	 DGSE exploration project Drilled 10 drill holes (total depth 610 meters) Measured reserve 0.07 million tons. Indicated reserve 0.0056 million tons. Coal rank - Lignite Coal quality - F.C 4.48 % to 40.56 %, C.V 6690 - 10950 Btu/lb
Mawlaikgyi Chaung Coal Exploration	Nov. 2013 to Mar. 2014	Sagaing Region, Maw Laik Township,	 DGSE exploration project Hand Drill 42 Nos. (Total depth 440 meters) Measured reserve 0.37 million tons Indicated reserve 1.5 million tons Coal rank - Lignite to Subbituminus Coal quality - F.C 23.77% -52.92%, C.V 6710 - 12520 Btu/Lb.
YatkansinTaung Graphite Exploration	Jun. 2013 to Mar. 2014	Mandalay Region Singu/ Madaya Township	 DGSE exploration project 4 drill holes (Total depth 210 meters) Measured reserve 0.249 million tons, Indicated reserve 0.019 million tons Average carbon content of graphite is 20 %

3.3.5 Legal framework

The mining sector is governed by:

- the Myanmar Mining Law (1994) and the Law amending the Myanmar Mining Law (2015);
- the Myanmar Mining Rules (1996);
- the Myanmar Investment Law (2016) (MIL);
- the Myanmar Investment Rules (2017);
- MIC Notifications;
- Notification No. 10/2017(Designation of Development Zones);
- Notification No. 11/2017 (prescribed Investment Capital Amendments);
- Notification No. 13/2017 (Classification of Promoted Sectors);
- Notification No. 15/2017 (List of Restricted Investment Activities);
- the State-Owned Economic Enterprises Law (1989) (SEE Law);
- the Gemstone Law (1995) and the second amendment of the Gemstone Law (2016);
- the Myanmar Pearl Law (1995);
- the Environmental Conservation Law (2012);
- the Law amending the Myanmar Pearl Law (2014).

MONREC is principally responsible for administering mining and the Myanmar Investment Commission (MIC) oversees the MIL.

On 24 December 2015 Myanmar's parliament (the Pyidaungsu Hluttaw) passed Law No. 72 'An Act Amending the Myanmar Mining Law' (2015 Mines Law). The 2015 Mines Law amends Myanmar's outdated 1994 Mines Law. The main changes introduced by this amendment are detailed in Section 3.3.11 of the report.

On 29 January 2016 Myanmar's parliament (the Pyidaungsu Hluttaw) passed the second amendment to the Myanmar Gemstone Law (23/2016). The main changes introduced by this amendment are detailed in Section 3.3.11 of the report.

Currently, there is no formal written mineral policy that would be comparable to the GOUM Energy Policy. However, MONREC has a "policy direction"⁷⁰. This policy direction sets out the government's overall privatisation goals, which are to encourage private sector investment into the mining sector and to avoid reliance on public sector funds. It is the policy of the Ministry of Mines not to make new investment on its own, but to encourage foreign and local investors to invest in the mining sector.

Any application for the award of a mining permit is subject to the signing of a production sharing or profit sharing agreements with MONREC. The types of agreement may be generally on production sharing basis or profit-sharing basis, depending on equity contribution by both parties. Production sharing type of investment could either be straight split on total production or after cost recovery. The Ministry of Mines is flexible whether to have majority, minority or equal participation in equity participation joint ventures, depending on a case by case basis.

MONREC can enter into agreements with mining operators through joint ventures with state owned enterprises (Mining Enterprise 1, 2 or 3 etc.) on a production sharing basis. However, these joint ventures only happen for the most significant large-scale projects.

⁷⁰ http://www.mining.gov.mm/Minister_Office/3.Minister_Office/details.asp?submenuID=4&sid=59

3.3.6 Institutional framework

Mining sector

According to Myanmar Mining Law, all naturally occurring minerals found either on or under the soil of any land in the continental shelf are deemed to be owned by the State.

MONREC (formerly Ministry of Mines) regulates the mining sector. Under the former government, ruling until 30 March 2016, the Ministry of Mines comprised six enterprises and two departments as follows:

Department of Geological Survey and Mineral Exploration (DGSE)	DGSME is responsible for countrywide geological mapping, mineral prospecting and exploration using geological, geochemical, geophysical and exploratory drilling techniques.
The Department of Mines	The Department of Mines is responsible for administration of mineral policies and planning mineral legislations, mine inspections and safety, minerals conservation and environmental conservation. The Mining Law 1994 specifies responsibility for monitoring of all explorations and mining permits residing in the Ministry of Mines. Under the Myanmar Mining Law, the Director General is the Chief Inspector of Mines and also responsible for scrutinising applications and granting of permits.
The Mining Enterprises ⁷¹ :	
The State-Owned No. 1 Mining Enterprise	100% SOE responsible for mining, production and marketing of antimony, lead, zinc, silver, iron, nickel and copper ores.
The state-owned No. 2 Mining Enterprise	100% SOE responsible for mining, production and marketing of gold, platinum, tin, tungsten, molybdenum, niobium, columbium, heavy minerals and gold ores.
The state-owned No. 3 Mining Enterprise	100% SOE responsible for the production and supply of industrial raw minerals such as bauxite, bentonite, gypsum, limestone, dolomite, clay, manganese and coals.
Myanmar Gem Enterprise (MGE)	100% SOE responsible for mining and marketing of various precious gemstones and Jade.
Myanmar Pearl Enterprise (MPE)	100% SOE responsible for handling breeding and cultivating of mothers of Pearl, and Pearl production.
Myanmar Salt and Marine Chemical Enterprise (MSMCE)	100% SOE responsible for production and marketing of common salt, marine chemical and soda ash.

Graphic 9: Ministry of Mines Organisational Structure (now called MONREC)



In March 2016, it was announced that the Ministry of Mines and the Ministry of Environmental Conservation and Forestry (MOECAF) would be merged into one ministry with the new incoming government. Since the merger, the ministry is called the Ministry of Natural Resources and Environmental Conservation (MONREC).

⁷¹ According to the Myanmar Mines Law, 1994

MONREC comprises three departments, namely Union Minister's Office, the Department of Mines (DOM), Department of Geological Survey and Mineral Explorer, and four enterprises, namely No. 1 Mining Enterprise, No. 2 Mining Enterprise, Myanmar Gems Enterprise and Myanmar Pearl Enterprise.

The Ministry evaluates and processes all licence applications for the prospection and production of minerals (value added processing) in accordance with the 1994 Mining Law. It also monitors production operations and promotes investment in the minerals sector.

State Enterprises rely on a production sharing contract (PSC) system with private companies, by which 100% of the investments are borne privately and profits are shared between the two parties⁷². According to GOUM officials, all mines are now either JVs or have been privatised and State Enterprises are no longer involved in the mining operations.

Gemstone sector case

In addition to the Ministry of Mines (now under MONREC), the main government institutions and stakeholders relevant to the gemstone sector are:

- Myanmar Gems Enterprise;
- Leading Committee for Myanmar Gems Sector Development;
- The Valuation Committee;
- The Central Gemstone Supervisory Committee (Central Committee);
- Myanmar Gems and Jewellery Entrepreneurs Association (MGJEA);
- Gems Trading Centre/One Stop Shop; and
- Myanmar Gems and Minerals Development Bank.

Myanmar Gems Enterprise (MGE)

MGE is responsible for all functions relating to gemstones, including permitting, licensing, the regulatory framework, production/joint venture production partnerships with private companies, collection of royalties, production monitoring, oversight and marketing of jade and gemstones in Myanmar. MGE is also responsible for the Gems Emporiums. In 2015 one main international emporium, and one smaller local emporium were held in Nay Pyi Taw.

MGE's main roles are⁷³:

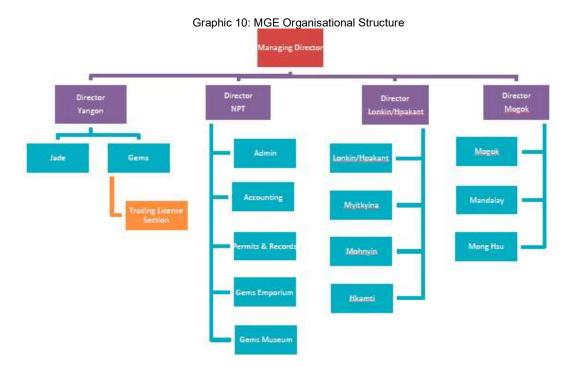
- participating in Joint Venture on behalf of the State;
- design of blocks at the tract areas;
- issue production permits to national entrepreneurs and cooperative societies;
- impose taxes under the Mines Law and Gemstone Law for Gems and Jade production or for the sale of rough and finished products; and
- organise the Emporium under the supervision of MONREC

MGE's head office is located in Nay Pyi Taw at the Gems Museum, and it also has offices in Yangon, in Mogok and in Hpakant, each managed by an MGE Director (4 Directors in total) as shown in the organisation chart below:

⁷² The average PSC provides 30% of profits for the government and 70% for the private contractor. Besides the PSC, there

is a 3% royalty levy, a 5% commercial tax, and a 2% income tax.

⁷³ MONREC website



Leading Committee for Myanmar Gems Sector Development

The Leading Committee for Myanmar Gems Sector Development (Leading Committee) is the highest level and most powerful decision-making body for the gemstone sector in government. It has ultimate oversight and decision-making power over all gemstone related matters in Myanmar, from the approval of gemstone production permits to gemstone valuation. It has been composed of the followings:

- Minister of Mines (Chairman);
- Deputy Minister of Mines;
- Deputy Minister of Home Affairs;
- Deputy Minister of Finance;
- Deputy Minister of National Planning and Economic Development;
- Deputy Attorney General;
- Director General (DG) Directorate of Water Resources and Irrigation;
- DG Department of Forestry; and
- DG Department of Mines.

The Valuation Committee

The Local Valuation Committee is responsible for the evaluation of the products being declared. This committee meets at the regional MGE office on a weekly basis. The product is assessed and its value is determined. The royalty on production is-determined according to the evaluation of the Local Valuation Committee.

The Local Valuation Committee comprises representatives from MGE, the Gems and Jade companies, an external gems expert and representatives from other relevant Government Agencies (IRD, Customs). The chairman of this committee is an MGE officer.

Myanmar Gems and Jewellery Entrepreneurs Association (MGJEA)

The Myanmar Gems and Jewellery Entrepreneurs Association (MGJEA) is the main association for the gemstone sector. It has 10,000 members, 65% of whom represent the jade sub-sector while 35% represent coloured stones. Members include all gemstone permit and license holders. MGJEA collaborates closely with MGE and plays a central role in the annual Gems Emporium and other trading forums⁷⁴.

MGJEA plays a very important role at the Gems Emporium, supporting government and monitoring the Emporium. The Gems Emporium Central Committee is comprised mostly of MGJEA members but also includes some government members. MGJEA is responsible for sending invitations to the Emporium and ensures government representatives are invited.

MGJEA also plays an important role in valuation at the Emporium, and also forms part of the Central Gemstone Supervisory Committee (which is also the main valuation body). MGJEA also intervenes when disputes relating to valuation arise at the Emporium. After a reserve price for auction has been set, and one day before the Emporium commences, MGJEA has an opportunity to check the agreed value one last time and to ensure the valuation is correct.

Gems Trading Centre/One Stop Shop

MGE has set up Gems Trading Centres in Mandalay, Myitkyina and Sagaing, and in early 2016 a Gems Trading Centre was also set up in Nay Pyi Taw, where trade in rough stones was allowed officially. These are managed by MGE together with MGJEA.

Market prices at the trading centres are set, making the trading centres more attractive to most traders, miners and buyers. MGE, MGJEA, Department of Customs, mining companies and traders are all under one roof together, and, in theory, the trading centres help support the legitimisation of the gems markets by ensuring that all involved have the correct paperwork and adhere to the agreed procedures, and therefore are in everybody's interest.

Myanmar Gems and Minerals Development Bank

The Gems and Minerals Development Bank received a formal banking licence in February 2016. The bank set up by MGJEA members with the aim of funding both small and large businesses in the gem industries, as well as helping entrepreneurs with business development projects. The bank is based in Yangon with branches in Mandalay, Mogok, Sagaing, Hpakant and Myitkyina.

3.3.7 Types of Mining permits

An organisation that wishes to carry out prospecting, exploration, large scale production or smallscale production activities in relation to gemstones, metallic minerals, industrial minerals or stones, must apply for a permit.

Different permits are issued by MONREC, depending on the type of activities, or on whether or not foreigners are involved, and each permit will specify the conditions and restrictions that the applicant is required to comply with.

The Mining Rules 1996, and the law amending the Myanmar Mining Law 2015, provide for the issue of prospecting permits, exploration permits, small, medium and large-scale mineral production permits, subsistence mineral production permits and integrated permits for prospecting, exploration and production.

⁷⁴ Source: Gemstone Sector Review - July 2016

The mining legislation specifies six types of permits that can be issued (prospecting permits, exploration permits, large scale production permits, small scale production permits, subsistence production permits and an integrated permits).

Permit Type	Definition	Validity period
Prospecting permit	This is issued to a person or organisation desirous of carrying out prospecting operations of metallic minerals, industrial minerals or stones The total area of land for which the permit is attributed must not exceed 4,200 km ²	Period not exceeding 1 year
Mineral Exploration Permit	This is issued to a person or an organisation desirous of carrying out exploration of metallic minerals, industrial minerals or stones. The total area of land for which the permit is attributed must not exceed 3,150 km ²	Period not exceeding 3 years.
Large Scale Mineral Production Permit	This is issued to a person or an organisation desirous of carrying out large scale production of metallic minerals, industrial minerals or stones.	Period not exceeding 25 years
Small Scale Mineral Production Permit	This is issued to a person or an organisation desirous of carrying out small scale production operation of metallic minerals, industrial minerals or stones. The total area of land for which the permit is attributed must not exceed 1 km ²	Period not exceeding 5 years (with possible extension for 1 year)
Subsistence Mineral Production Permit	This is issued to a person desirous of carrying out subsistence mineral production operation of metallic minerals, industrial minerals or stones.	Period not exceeding 1 year
Integrated Permit	This is issued to a person or an organisation desirous of obtaining an integrated permit for more than one operations out of the three operations of mineral prospecting, mineral exploration, large scale production or small-scale production of metallic mineral, industrial mineral or stones involving foreign or local investment.	

The law amending the Myanmar Mining Law added a provision to issue a permit to conduct a feasibility study, value-added process and sale and purchase permit.

Gemstone sector

According to the Myanmar Gemstone Law, there are two types of gemstone license in Myanmar:

- Gemstone production permit (for exploration, production, trading, processing and retail); and
- Gemstone trading license (for trading, processing and retail).

The 2016 amendments to the 1995 Gemstone Law allow for 4 kinds of permit:

- Large scale extraction and production permit 10 years;
- Medium scale extraction and production permit- 5 years;
- Small scale extraction and production permit- 3 years; and
- Very small scale (or subsistence) extraction and production permit 1 year

3.3.8 Contract types

The Mines Rules allow MOM to enter into agreements for prospection, exploration or production with mining operators and to set up joint-ventures between mining state-owned enterprises and operators (Rules 83 and 84). MOM can enter into such contracts on a production-sharing basis or profit-sharing basis (Rule 85).

Once a license application is approved, the investor is expected to negotiate and sign an agreement with the Department of Geological Survey and Mineral Exploration (in the case of prospecting, exploration, or feasibility study permits) or with the relevant mining enterprise (SOEs) (in the case of production permits).

Given the lack of strong legal framework and the large number of regulations, contracts play a key role in regulating company poliies. In practice, mining is usually conducted under production sharing contracts (PSCs), which are not mentioned in the Mining Rules 1996.

A profit-sharing arrangement is primarily used for current projects with active mines and plants. Parties may enter into a joint venture with a state-owned enterprise through competitive bidding or by entering into an agreement based on negotiated terms by both parties.

Under the current model of PSC, MoNREC provides two years for prospection. An exploration permit is granted for no more than three years with a one-year extension available upon submitting an application for extension. A production permit is generally granted for 25 years with four extensions of five years each. There are substantial delays in the issue of permits, compounded by complications by land acquisition problems.

The sharing of production costs may be fixed for the term of the agreement or on a sliding scale depending on the level of production. The government's share of production can be inclusive of royalties, valued upon a mutually agreed price, and sold back to the investor.

MONREC currently favours PSCs over joint venture agreements. A PSC is a straight split on total production. Alternatively, there can be a cost-recovery type of production sharing, where a certain percentage of total revenue is reserved for recovery of the production costs. A straight split of the total production is preferred in large-volume, low-price and low cost-of-production minerals, such as dimension stones, coal and other industrial minerals. For more valuable metallic minerals such as gold and copper, production sharing with cost recovery is preferred.

Gemstone sector case

The 1995 Gemstone Law does not provide for joint venture profit sharing arrangements, whereas the 2016 amendment does. In practice however, JV arrangements have been happening for some years. The legal basis for the joint venture system was until 2015 an agreement between MGE (40%) and the private operator (60%), and the split was based on the actual sale value of gemstone produced.

In June 2015 at the 52nd Gems Emporium in Nay Pyi Taw, it was agreed that the JV system would change from a 40%/60% production share split, to 25%/75%. All existing JV arrangements were amended during the Gems Emporium, so that since then all current JV permits are now split 25% MGE and 75% private company of the sale value of gemstones produced.

According to the 2016 amendments to the 1995 Gemstone Law it appears that all large-scale or medium-scale permits will now be issued on a JV production-sharing basis with MGE.

3.3.9 Taxes and Fees Collected from mining companies

The main taxes and fees collected from mining companies are detailed as follows:

Royalty	 The holder of a mineral production permit must pay royalties to the government according to the Myanmar Mining Law. The rates are as follows. for gold, platinum, uranium and other precious metallic minerals the Ministry may, with the approval of the government, prescribe and publish by notification from time to time at the rate of 5%; for silver, copper, tin, tungsten, nickel, heavy-earth, molybdenum, iridium, osmium, palladium, ruthernium, rhodium, tantalum, columbium, niobium, thorium, cadmium, rare earth element, beryllium, titanium and other precious metallic minerals the Ministry may, with the approval of the government, prescribe and publish by notification from time to time at the rate of 4%; for iron, zinc, lead, antimony, aluminium, arsenic, bismuth, chromium, cobalt, manganese, magnesium and other precious metallic minerals the Ministry may, with the approval of the government, prescribe and publish by notification from time to time at the rate of 4%; for iron, zinc, lead, antimony, aluminium, arsenic, bismuth, chromium, cobalt, manganese, magnesium and other precious metallic minerals the Ministry may, with the approval of the government, prescribe and publish by notification from time to time at the rate of 3 %; and for industrial mineral or stone, at the rate of 2 %.
Dead rent	The holder of the permit shall pay dead rent for the land related to the permit in accordance with the rate specified. Dead rent shall be paid yearly in two instalments, which shall be at the rates mentioned in the Mining Law. The rates are subject to the types of operation and minerals.
Income tax	Income tax rates depend on whether the joint venture company is a 'resident' (ie, formed under Myanmar law) or a non-resident formed under a law other than Myanmar law, such as a 'branch office'. For resident companies, the income tax rate is 25 % of profits. For non-resident companies, the income tax rate has been set at 25 % since April 2015. For companies or individuals permitted and operating under MIL, and foreign organisations engaged by special permission in a state-sponsored project, enterprise or

	undertaking, the income tax is 25%.
Commercial tax	Notification No. 117/2012, last amended in April 2015, prescribes commercial taxes of between 5 and 100 % depending upon the different goods and services businesses concerned. The application for registration must be in the prescribed form and filed one month before the commencement of business.
Stamp duties	Stamp duties collected from the sale of judicial and non-judicial stamps represent fees payable under the Court Fees Act. Non-judicial stamp duty is levied on various types of instruments required to be stamped under the Myanmar Stamp Act.

No tax stabilisation agreements are in force in Myanmar. However, MIL allows the Myanmar Investment Commission to grant exemptions from income tax including:

- exemption or relief from income tax if the profit realised by the company has obtained a
 permit or an endorsement that such profit will be reinvested in the same business or in any
 similar type of investment business within one year;
- right to depreciation for the purpose of income tax assessment, after computing such depreciation from the year of commencement of commercial operation based on a depreciation rate which is less than the stipulated lifetime of the machinery, equipment, building or capital assets used in the investment; and
- right to deduct expenses which are incurred for the research and development relating to the investment businesses carried out within the Union and actually required for the economic development of the Union from the assessable income.

3.3.10 State participation in the mining sector

State Owned Enterprises (SOEs)

The State-owned Economic Enterprise Law grants the government discretion to allow investment either as joint-venture between the government and the investor, or to allow the investor to pursue the enterprise independently under prescribed conditions.

Where the relevant Ministry considers that the application should be dealt with under Foreign Investment Law, the company will be required to obtain a Foreign Investment Law permit instead. Factors which suggest that Foreign Investment Law is applicable include: whether the Ministry believes the operation should be a joint venture with a State-Owned Enterprise and the size of the proposed operation.

Joint venture companies which partner with the State or a State Owned Enterprise must obtain a Foreign Investment Law permit along with a Companies Act permit. Foreign Investment Law permits are issued by the Myanmar Investment Commission (MIC). For joint-ventures, MIC has discretion to stipulate minimum equity participation requirements for each partner.

As is discussed in Section 3.2.10, all the mining SOEs appear to play a central role in the allocation of licenses, collection of revenues and management of local content, all of which are crucial determinants of how the state benefits from mineral activities. But these companies do not provide up to date information even on the list of joint ventures they participate in, much less their revenues, expenditures, or relationships with sub-contractors.

Unlike MOGE, the mining-sector SOEs do not exercise formal de jure power to award permits to large-scale and small-scale commercial mining projects. This power is vested in MONREC. Article 6 of the Mines Law of 1994 stipulates that a person or company seeking to engage in subsistence production of minerals (including gemstones) "shall apply to the relevant Mining Enterprise or to the officer authorised by the Ministry" for a permit. Article 10, in turn, empowers the "respective Mining Enterprise or the officer authorised by the Ministry" to issue such a permit. The term "subsistence" under this law is limited to production using "ordinary hand tools."

We also understand that the mining-sector SOEs do not play a formal role in the process of overseeing compliance by commercial companies with the country's laws or the execution of their work plans. In their roles chairing the Joint Management Committees for each project, however, SOEs are able to exercise influence on the execution of the projects.

As with the Oil and Gas sector, the mining-sector SOEs represent a key player as a recipient of revenues resulting from mining contracts provisions. The Mines Law, Mining Rules and Gemstone Law similarly to oil and gas legislation lack any explicit rules on the functioning of the SOEs or their reporting structure vis-à-vis government ministries. As shown in Table 21, the EITI figures for the year 2015-2016 indicate that upstream SOEs under MONREC taken together deposited approximately \$105.95 million (129.6 billion kyat) into its Other Accounts.

	Transfer to Other Accounts, million MMK	Transfer to Other Accounts, million USD
MGE	105,155	85.94
ME1	7,934	6.48
ME2	23,882	19.52
ME3	(7,333)	(5.99)
Total	129,638	105.95

Table 21: Transfers by mining sector SOEs into "Other Accounts," 2015 - 2016

Participation of MGE in the Gems and Jade Joint Ventures

In 2015-2016, MGE held 25% in all the Gems and Jade JVs. The list of Gems and Jade Joint Ventures is presented in the Appendix 10 of the report. The percentage of MGE participation was 40% in 2014-2015.

We understood that MGE did not hold any participation in the equity of mining companies in 2015-2016. Furthermore, we understood that there were no transfers of licences between 2014-2015 and 2015-2016.

Participation of ME1 and ME3 in the mining Joint Ventures

According to the data provided by ME1 and ME3 the following rules are followed for the participation in the mining Joint Ventures:

- For Lead, Zinc, Antimony, Iron, Chromium, Manganese Dioxide: 3% royalties are levied on the extracted products. The remaining minerals are split between ME1 (30%) and the contractor (70%);

Extracted Products	Royalties	Remaining Minerals
100%	3%	97%
Remaining Minerals	ME1	Contractor
100%	30%	70%

- **For Copper and Nickel:** 4% royalties are levied on the extracted products. The remaining minerals are split between ME1 (30%) and the contractor (70%);

Extracted Products	Royalties	Remaining Minerals
100%	4%	96%
Remaining Minerals	ME1	Contractor
100%	30%	70%

- **For coal and limestone:** 2% royalties are levied on the extracted products. The remaining minerals are split between ME1 (30%) and the contractor (70%);

Extracted Products	Royalties	Remaining Minerals
100%	2%	98%
Remaining Minerals	ME1	Contractor
100%	30%	70%

- **GPS Joint Venture Co., Ltd case** (production of lead): royalties are levied on the extracted products. The remaining minerals are split between ME1 and the contractor as follows:

If the refined lead LME price is lower than USD 3,000 per ton		
Remaining Minerals	ME1	Contractor
100%	13.5%	86.5%
If the refined lead LME price is above USD 3,000 and less USD 4,000		
Remaining Minerals	ME1	Contractor
100%	20.0%	80.0%
If the refined lead LME price is above USD 4,000 per ton		
Remaining Minerals	ME1	Contractor
100%	28.0%	72.0%

- **Simco Song Da Joint Company** case (production of marble): The extracted minerals are split between ME1 and the contractor as follows:

If the price of marble per cubic meter (F.O.B) is below USD 649		
Remaining Minerals	ME3	Contractor
100%	20.0%	80.0%
If the price of marble per cubic meter (F.O.B) is between USD 650 to USD 749		
Remaining Minerals	ME3	Contractor
100%	25.0%	75.0%
If the price of marble per cubic meter (F.O.B) is above USD 750		
Remaining Minerals	ME3	Contractor
100%	30.0%	70.0%

 Tagaung Taung Nickel project case (CNMC Nickel Company Ltd) (production of Nickel):

If the price of Nickel LME is USD 15,0	000 and below	
Remaining Minerals	ME1	Contractor
100%	1.0%	99.0%
If the price of Nickel LME is between	USD 15,001 and USD 20,000	
Remaining Minerals	ME1	Contractor
100%	50.0%	50.0%
If the price of Nickel LME is between	USD 20,001 an USD 25,000	
Remaining Minerals	ME1	Contractor
100%	12.00%	88.00%
If the price of Nickel LME is between	USD 25,001 and USD 29,000	
Remaining Minerals	ME1	Contractor
100%	15.75%	84.25%
If the price of Nickel LME is between	USD 29,001 an USD 35,000	
Remaining Minerals	ME1	Contractor
100%	20.00%	80.00%
If the price of Nickel LME is between	USD 35,001 and USD 42,000	
Remaining Minerals	ME1	Contractor
100%	23.75%	76.25%
If the price of Nickel LME is between	USD 42,001 and USD 50,000	
Remaining Minerals	ME1	Contractor
100%	28.00%	72.00%
If the price of Nickel LME is USD 50,0	001 and above	
Remaining Minerals	ME1	Contractor
100%	32.00%	68.00%

The list of mining Joint Ventures is presented in the Appendix 10 of the report. We understood that ME1 and ME3 did not hold any participation in the equity of mining companies in 2015-2016. Furthermore, we understood that there were no transfers of licences neither changes in the percentages detained in the JVs between 2014-2015 and 2015-2016.

Participation of ME2 in the mining Joint Ventures

The participation of ME2 in the mining Joint Ventures is presented in the Appendix 21 of the report. We understood that ME2 did not hold any participation in the equity of mining companies in 2015-2016. Furthermore, we understood that there were no transfers of licences neither changes in the percentages detained in the JVs between 2014-2015 and 2015-2016.

Military Holding Companies

Th two large military holdings companies, Union of Myanmar Economic Holdings (UMEHL) and (Myanmar Economic Corporation) MEC hold important positions in Myanmar's economy, including in the energy, mining and gems sectors. These two companies which report to directorates of the Defence Services are set up under laws that provide protections and privileges to state-based companies.

We understand that the activities of the two military associated companies are not included in the budget data. These companies are not considered as SOEs under Myanmar law. They are private companies which many believe are largely owned and managed by military officers and other public officials.

The purpose for setting up both companies was to generate funds for the welfare of both activeduty and retired Defence Services personnel and their families. This has been achieved through a combination of profit distribution and job provision for family members of military personnel as well as for veterans themselves.

Myanmar Economic Holdings Limited (UMEHL)

UMEHL was set up in 1990 under the Special Companies Act as the economic arm of the Burmese military, during a period of privatisation and transition from a socialist command economy, with an initial capital of USD 1.6 billion. Its objective was to generate profits from light industry and the trade in commercial goods.

In the mid-2000s it expanded into services and trading activities. Its current holdings include stakes in almost all sectors of the Myanmar economy.

UMEHL is jointly owned by two military departments; 40% of shares are owned by the Directorate of Defence Procurement while 60% of shares are owned by active and veteran defence personnel, including high-ranking military officials of the former ruling military junta, the State Peace and Development Council (SPDC) and veterans organisations.⁷⁵

UMEHL has monopoly on the country's gems sector and also holds a significant portfolio in various industries including banking, tourism, real estate, transportation, and metals.⁷⁶ With its affiliation to the Burmese military, which ruled the country for almost 50 years, UMEHL has exclusive access to secure preferential contracts with foreign firms.⁷⁷ Most FDI in Burma is done through joint ventures with UMEHL.

UMEHL classifies its holdings into three categories: fully-owned and-operated, affiliate subsidiaries and joint ventures. Fully-owned UMEHL companies have significant roles in extractives industries. Its subsidiaries include Myanmar Imperial Jade Company and Myanmar Ruby Enterprise, which operates mines at Mogoke, Mongshu, Nayar, Mawchi and Thabeikkyin. Some of these operations are subcontracted to other domestic companies. In spite of their apparent importance within the extractive industries, very little up to date information on the roles, performance, holdings or revenues of UMEHL is available.

Control or shareholding in other companies with strong links to the extractive sector is set out as follows:

⁷⁵ Win Min, "Burmese Military Government: Crony Capitalism in Uniform," *Virginia Review of Asian Studies* 6 (2004): 27 - 41.

⁷⁶ Callahan, Mary P. (2005). Making Enemies: War And State Building in Burma. Cornell University Press.

⁷⁷ Fujita, Kōichi; Fumiharu Mieno; Ikuko Okamoto (2009). *The Economic Transition in Myanmar After 1988: Market Economy Versus State Control*. NUS Press

Table 22: UMEHL mining interests (non-exhaustive)

Companies ⁷⁸	% of interest ⁷⁹
Myanmar Ruby Enterprises	N/C
Myanmar Imperial Jade Company Ltd	100%
Myanmar Rubber Wood Company Ltd.	N/C
Yadana Kadeikada Company Ltd.	N/C
Myanmar Jade International Ltd.	N/C
MG Ruby Company Ltd.	N/C
Myanmar Posko Steel Company Ltd.	N/C
Myanmar Nouveau Steel Company Ltd.	N/C
Myanmar Daewoo International Ltd	N/C
Kayar Mine Production Co., Ltd	100%

The Myanmar Economic Corporation (MEC)

MEC was set up in 1997, during the Asian financial crisis. MEC is one of the two major holding companies operated by the Burmese military forces. Founded in 1997 to set up profitable heavy industries that can provide the Burmese military access to supplies of important materials (e.g. cement and rubber).

MEC is operated under the Ministry of Defence's Directorate of Defence Procurement (DPP), with its private shares exclusively owned by active-duty military personnel.⁸⁰ The corporation's capital was issued through revenues generated from the public auctioning of State-Owned Enterprises throughout the 1990s. Through joint ventures with foreign companies and mergers with smaller companies, MEC has positioned itself as one of Burma's largest corporations.

Along with UMEHL, MEC is widely observed to generate most of the Burmese military's operating revenue, which are not held accountable to the Burmese parliament.⁸¹ Although less is publicly known about MEC than UMEHL, OAG has the power to request audits from MEC but not from UMEHL.

MEC was selected in the EITI scope and was asked to report its legal and beneficial ownership as well as its level of ownership in mining companies operating in Myanmar. However, MEC has failed to provide any of the requested information. MEC's website82 pledges the company's support for economic development, higher living standards and the eradication of poverty in Myanmar. Nevertheless, we note that according to MEC's website, the companies operates in strategic sectors ranging from manufacturing to telecommunication; but there is no indication that MEC holds interests in the mining sector.

According to MEC's EITI reporting, the total payment made to the government during 2015-2016 period amount to Kyat 130,381,120.

3.3.11 Financial relationship between mining SOEs and the State

The financial relationship between mining sector SOEs and the State is the same as that governing the relationship with MOGE. The rules governing the relationship were included and presented in Section 3.2.11 of this report.

In 2015/2016, the amounts retained by mining sector SOEs after the payment of transfers to the central government were 71% and 3% of total mining revenues and public expenditure respectively. Mining sector SOE's deposited approximately \$560 billion (557 billion kyat) into its "Other Accounts". The detail of revenues collected and transferred by mining SOEs and the balance of their respective Other Accounts are shown in the succeeding.

⁷⁸ Gilded Gatekeepers: Myanmar's State-Owned Oil, Gas and Mining Enterprises, NRGI, 2016.

⁷⁹ % of ownership as reported by companies selected in the EITI scope

⁸⁰ Singh, Ravi Shekhar Narain (2005). Asian Strategic And Military Perspective. Lancer Publishers. p. 209.

⁸¹ "Junta stocking up on weapons for rainy day: observer". *Mizzma*. 24 December 2009. Retrieved 3 October 2012.

⁸² http://www.mecwebsite.com/

Table 23: Balance of SEEs "Other Accounts," as at 31 March 2016, per EITI report

MGE	
	Amount (in million MMK)
Opening balance as at 1 April 2015	529,259
Add: Total Received Amount	210,960
Trading Income	83,386
Income by Myanmar Gems Law	101,457
Sales Commission	10,602
General Income	15,514
Less: Total Expenditure Amount	(105,804)
Purchases	(418)
Income Tax	(53,788)
State Contribution	(46,834)
Commercial Tax	(15)
Lower gemstone sales income issue to owner	(4,749)
Closing balance as at 31 March 2016	634,414

Source: MGE

ME1	
	Amount (in million MMK)
Opening balance as at 1 April 2015	17,836
Add: Total Received Amount	11,717
Production Split	4,733
Application Fees	5,600
Sale	1,142
Other	243
Less: Total Expenditure Amount	(3,783)
State Contribution	(1,629)
Income Tax	(2,036)
Other	(118)
Closing balance as at 31 March 2016	25,770

Source: ME1

	Amount (in million MMK)
Opening balance as at 1 April 2015	72,374
Add: Total Received Amount	32,628
Gold and Mineral Sale	28,315
Signature (Application Fee)	1,058
Other Income J. V	553
A/c transfer	37
Before year ending surplus for State Contribution	2,664
Arrest, Reagent of Sale	0
Less: Total Expenditure Amount	(8,745)
State Contribution	(3,596)
Income Tax	(4,495)
A/c transfer	(62)
Raw materials	(45)
Petrol, Oil and Lubricants	(94)
Commercial Tax	(453)
Closing balance as at 31 March 2016	96,256

ME3	
	Amount (in million MMK)
Opening balance as at 1 April 2015	35,908
Add: Total Received Amount	7,909
Production Split	6,658
Application Fees	252
Rent	396
Other	604
Less: Total Expenditure Amount	(15,243)
State Contribution	(5,892)
Income Tax	(7,360)
Other	(1,992)
Closing balance as at 31 March 2016	28,574
Source: ME3	

	Amount (in million MMK)
Opening balance as at 1 April 2015	17,095
Add: Total Received Amount	25,371
Sales of Pearl	22,651
Sales of Shell	242
Other income	76
Received for Treasury Bill (24 Nos)	2,400
Received for T-bill Service (10%)	2
Less: Total Expenditure Amount	(10,899)
Raw Material	(380
Commercial Tax	(237
Income Tax	(3,347
Payable Income Tax	(2,364
Contribution	(2,678
Payable Contribution	(1,892
Closing balance as at 31 March 2016	31,56

Mining SOEs statements of total revenues and expenditures for the year 2015/2016 are as follows:

Table 24: SOEs total revenues and expenditures in FY 2015-2016

MGE

In million MMK				
Total	Financial	Capital	Current	
207,554	-	-	207,554	Revenues
(106,054)	-	(31)	(106,023)	Expenditures
101,499	-	(31)	101,530	Total
		(31)	(106,023)	Expenditures

Source: MoPF

ME1

				In million MMK
	Current	Capital	Financial	Total
Revenues	11,684	0.02	-	11,684
Expenditures	(7,065)	-	-	(7,065)
Total	4,619	0	-	4,619
Source: MoPF				

ME2

				In million MMK
	Current	Capital	Financial	Total
Revenues	33,166	31	-	33,196
Expenditures	(20,072)	(15)	-	(20,087)
Total	13,094	16	-	13,109
Total	13,094	16	-	

Source: MoPF

ME3

				In million MMK
	Current	Capital	Financial	Total
Revenues	7,767	0.30	-	7,767
Expenditures	(15,277)	(4)	(14)	(15,295)
Total	(7,510)	(4)	(14)	(7,528)
Source: MoPF	• • •			

Payments received, and transfers made by mining SOEs during the fiscal year 2015-2016 are summarised as followings:

Contractual and fiscal information	MGE	ME 1	ME2	ME3
Total payments made to the government	122,228	3,663	11,938	13,250
Transfers to the government	75,395	2,035	8,342	7,359
State contribution declaration	46,833	1,628	3,596	5,891
Transfer of funds, earnings, reinvestment, and third-party financing	None	None	None	None
Payments made to finance/ fund social services, public infrastructure, fuel subsidies and national debt	None	None	None	None
Loans/borrowings extended from the national government or department agencies	None	None	None	Please see Section 6.8
Loans or loan guarantees to mining, oil and gas companies operating within the country	None	None	None	None
Quasi-fiscal expenditures Source: SOEs	None	None	None	None

3.3.12 Policy on disclosure of contracts and licenses

Contracts disclosures

Contract terms in mining sector remain largely unknown, thanks to confidentiality clauses included in most mining agreements. Companies inform us that under existing contractual terms they are unable to disclose contracts without government consent, even where they are willing to do so.

We understand that the main type of model contract between mining operators and mining enterprises includes a confidentiality clause which prevents the parties not to disclose any information relating to the Operations to third parties, except for information which is required to be disclosed by law to financial institutions for the purpose of funding. However, that clause does not expressly prohibit disclosure of the contracts themselves. Moreover, the mining legislation does not include any specific restrictions on the public disclosure of contracts and licenses by the government.

The Department of Geological Survey and Mineral Exploration has since made public and updated a sample agreement for prospection, exploration and feasibility study operations.⁸³ The agreement includes information on fiscal terms and operational commitments. It also outlines the companies' administrative and legal responsibilities and the formation of a joint coordination committee for oversight of mining operations.

Contract allocation and transfer disclosure

The Mining Legislation does not restrict the disclosure of the award or transfer of mining permits or the criteria used for the granting of a licence.

In practice, MONREC does not publicly release any information on the award or transfer of mining permits and there may be restrictions on disclosure of such information in mining contracts signed with operators.

3.3.13 Register of mining permits

The EITI Standard requires countries to maintain publicly available registers of extractive sector licences and concessions (EITI Requirement 2.3). The Mining Legislation does not prohibit the disclosure of licence information required by the EITI Standard.

However, there is presently no public register of mining permits/concessions in Myanmar and limited information is available on mining permit holders, permit areas and duration of the permits.

The Mining Enterprises under MONREC maintains a list of mining permits that includes the following information:

- Service Contract No;
- License holder;
- Type of license;
- Date of application (except for ME1, ME2 (small scale), ME3 and DoM);
- Date of award;
- Date of expiry;
- Commodity;
- Location;
- Area (in Km2); and
- Coordinates of license area (except for ME3 and MGE).

Similar to the observation on license register in oil and gas sector, the list is not publicly available and had to be obtained directly from the Mining enterprises. As a result, MoNREC is now working

⁸³ Department of Geological Survey and Mineral Exploration, "[Sample] Agreement for prospecting, exploration and feasibility study of _____ and associated minerals at _____ area, ____township, _____ region" (web date 2012) and Department of Geological Survey and Mineral Exploration, "[Sample] Agreement for prospecting, exploration and feasibility study of _____ and associated minerals at _____ area, ____township, _____ region" (web date 2016).

with support from international development partners to develop a mining cadastre, with a view to make key information publicly available online.84

The list of the active licenses provided to us by MoNREC is attached in Appendix 10 of the report.

3.3.14 Award procedures for mineral concessions and licenses

Award procedures

The award of mining permits and licenses is governed by the Mining Rules 1996. There is a strict requirement that a person shall not prospect for minerals or carry on mining operations or mineral processing operations without the authority of a mining permit or mineral licence.

Mineral licenses are currently awarded on a first-come, first-served basis (even if it not clearly stated in the mining legislation), although the Myanmar Mines Amendment opens the door for future tenders. The right to the production permit is guaranteed in the event of discovery of a deposit by the holder of prospection permit.

A document published by the Ministry of Mines in July 2012⁸⁵ outlines procedures for foreign investors interested in conducting mineral prospection, exploration or feasibility study activities, including:

Stages ⁸⁶	Procedure		
Field visit	Meeting with the Ministry of Mines, accessing geological data supplied by DGSME, assessing historical records of previous activities in the area, studying mineral maps and gathering local knowledge by the investor.		
Proposal	 Submit a proposal or letter of intent to the Ministry of Mines copied to DGSE. The proposal should clearly mention the area of interest and include coordinates, types of minerals, proposed activities (prospecting, exploration and feasibility study), amount of capital investment, technical capacity, methods that apply for the specific mining operation, duration and general terms preferred by the company. The following documents are required with the proposal: Company Registration Company Profile and other relevant information about the company Recommendation and endorsement of the respective Embassy in Myanmar Evidence of financial capacity Evidence of technical competency List of the Board of Directors Details of any mineral permits held within the preceding four years in Myanmar Initial work programme Map of the proposed area with coordinates Financial estimates for exploration extracting or processing operations Measures for mitigating negative environmental, health and social effects (Environmental Impact Assessment (EIA) or initial environmental examination (IEE) based on the mineral /size of the project. 		
Evaluation	Assessment by the Ministry of Mines and approval of the proposal		
Draft agreement	Preparation of a draft agreement (either the technical terms and conditions of ar exploration permit or a PSC) including all relevant information about financia requirements (Signature Bonus, Dead Rent, Performance Bank Guarantee and minimum expenditure)		
Approval Submit the draft Agreement to MONREC's "Scrutinising Committee" for assess Upon approval by the Scrutinising Committee, submit the application to the Min approval. Submit the application approved by MONREC to the Attorney General's Office of the Auditor General for legal endorsement.			

⁸⁴ https://eiti.org/sites/default/files/documents/cadastre_tor_phase_1.pdf 85 Myanmar Ministry of Mines, "Facts of JV Procedures," July 2012.

⁸⁶ Facts of Joint Venture Procedures, Mom, July 2012

Stages ⁸⁶	Procedure
	Multiple external approvals are required throughout the licensing process: Applicants must generally seek the endorsement of the relevant state or regional government, township administrative department, township forestry department and township land record department. Other entities such as the Ministry of Agriculture and Irrigation or the Ministry of Finance may also be required to sign off on the project. ⁸⁷ The 1996 Mining Rules stipulate that additional approval for mining projects should be obtained from the Ministry of Environmental Conservation and Forestry (MOECAF). Foreign companies entering into a joint venture with the state or a state-owned enterprise must obtain a special permit from the Myanmar Investment Commission (MIC) as stipulated in the Foreign Investment Law (2012). MIC has the authority to set minimum equity participation for partners in joint venture agreements (JVAs). In practice, the approval process may take six months or more on average to complete.
Final negotiation with relevant MONREC Enterprise	 Negotiation with the relevant MONREC Enterprise the economic, social and other benefits to be realised by both parties. MONREC is flexible on negotiating the terms of each arrangement. The sharing of production costs may be fixed for the term of the agreement or on a sliding scale depending on the level of production. The government's share of production can be inclusive of royalties, valued upon a mutually agreed price, and sold back to the investor.
lssue of mining permit	

It is unclear whether, or how significantly, this process has been modified since 2012. The Ministry of Mines has not published the application procedures established for other types of permits, including prospecting, exploration, and feasibility study activities with citizen investment and mineral production permits of any scale.

During the fiscal year 2015-16, there are 662 awarded mining permits covering an area of 1,248 Km². The complete list of the awarded permits as well the data required by the EITI standard may be found in Appendix 11.

Renewal and transfer of mineral licences

Renewal of permits

MONREC may renew a permit for prospecting, exploration or production. Applications for renewing a permit must be submitted to MONREC three months before the expiry of the permit.

Transfer of permits

Permits may be transferred with the consent of MONREC and the approval of the MIC. To transfer a permit, a permit holder must submit a transfer application with a copy of the draft transfer agreement. The Myanmar Gemstone Law prohibits the "sublease or in any way transfer" of gemstone permits. Due to the large number of permits and limited capacity of MONREC, we understand that mineral and gemstone licenses are often transferred unknown to MONREC's knowledge.

A licence is not considered a capital asset and is thus not subject to capital gains tax in Myanmar. However, the sale of a permit could be considered as an 'other source of income' and under Union Tax Law (2017), the net profit realised would be taxed at 25 per cent.

Licences application' approval and review process

The Myanmar Mining Rules (1996) stipulate that subsistence production permit applications should be submitted to the relevant state-owned mining enterprise or to "the person empowered by the Ministry." However, it is unclear based on available information what other entities, if any, have been engaged in subsistence mineral production licensing to date.

⁸⁷ Ministry of Mines, "Facts of JV Procedures," July 2012 and stakeholder interviews conducted in January 2016.

Under the amended Myanmar Mining Law and amended Myanmar Gemstone Law, we understand that the review of the small-scale mining permits will be devolved to the state and regions. We understand that members of the state or region scrutinising committees will be appointed by the Union Ministry of Mines or other relevant ministries. However, it remains unclear how these subnational entities will be incentivised and capacitated to carry out their duties efficiently, or how their activities will be coordinated with the Union-level ministry.

We understand that mineral and gemstone licenses are currently reviewed and approved by a leading committee from the Ministry of Mines, which includes the Minister, the Deputy Minister and General Directors from the Ministry's departments and State-Owned Enterprises (SOE). We also understand that the Ministry of Mines accepts input from the Department of Mines, the Department of Geological Survey and Exploration and the relevant mining enterprise during its evaluation. However, the respective roles of Myanmar's mining departments and SOEs are not specified within the existing legal framework.

Neither the original nor the amended version of the Myanmar Mining Law specify what financial, technical or other criteria should be evaluated for the allocation of mineral permits. We understand that applications are evaluated by the above-mentioned committee which takes into account a number of factors when scrutinising mineral license applications, including:

- Exploration data;
- Minimum investment capital;
- Infrastructure plans;
- Extraction and processing methods;
- Fiscal terms;
- Bank guarantees.

However, how these data should be weighed and measured remain unclear. Moreover, from our discussion with MONREC representatives, it does not appear that criteria such as past operational experience or financial capabilities are comprehensively assessed in the review of new license applications.

Gemstone sector case

The Gemstone Law stipulates that only "a company formed as a Myanmar company under the Myanmar Companies Act or a company formed solely with Myanmar citizens under the Special Company Act, 1950" may be awarded a gemstone production permit. Furthermore, the Myanmar Companies Act (1914) stipulates that companies must be wholly owned and controlled by Myanmar citizens. Therefore, foreign investors are completely prohibited from extracting gemstones, cannot apply for a permit and cannot even enter into a joint venture partnership with a local company.

The 1995 version of the Myanmar Gemstone Law set up a single category of gemstone production permits to be awarded through competitive bidding. In practice, JV profit sharing permits were issued on a first-come first-served basis for concessions of up to 160 acres maximum until March 2016 (and since the 1990s). However, in March 2016, in line with the 2016 amendments to the Gemstone Law, it was decided that the maximum concession size under the JV partnership system would be 50 acres, but depending on the potential volume of gemstones produced.⁸⁸

The 2016 amendments to the Gemstone Law specify that large and medium scale permits would be awarded on the basis of competitive tenders⁸⁹. The Myanmar Gems Enterprise (MGE) publishes new opportunities to tender in local newspapers and allows prospective investors one month to survey the concession site.

According to the data provided by MGE, the process and criteria of granting **licences for the common benefit with the State** is as follows:

 The Myanmar citizen company who wish to carry out the jade/gems mining in cooperation with the State for common benefit conducts field visits and checks the land plot which they would like to apply for and draws a map and shall apply to the Myanma Gems Enterprise

⁸⁸ Source: Gemstone Sector Review – July 2016

⁸⁹ Source: Gemstone Sector Review – July 2016

with the application letter with the company letter head and duly signed by the Managing Director of the Company himself;

- 2. In applying so, the applicant shall apply according to the rules and regulations provided and to be followed by the applicants who apply for the worksite for common benefit with the State;
- 3. MGE shall assign a team comprising personnel from other regional authorities such as Township General Administration Department, Forestry Department, Land Records Department, relevant regional administrator, the executive committee member from Myanma Gems Entrepreneurs Association to pay a field visit and check whether the land plot applied to the regional mining department in the relevant gems area is meeting the (11) points provided in applying worksite or not. The license should be granted or not, and the field findings shall be reported back;
- 4. After receiving the field findings report, it shall be presented to the Gems Worksites Licenses Granting, Inspection and Supervision Committee headed by the Minister for the Ministry of Mining and with the participation of Director-Generals and Managing Directors. The Supervision Committee shall discuss and decide whether the license for the worksite applied for should be granted or not and it is presented to the Myanma Gems Development Leading Committee headed by the Secretary;
- 5. Presentations shall be discussed and coordinated at the meeting of the Leading Committee and the worksites which are meeting the provisions are granted licenses; and
- 6. For the worksite for common benefit granted, Kyats (10) lakhs each for (1) acre of worksite must be deposited as worksite proposal fees. Deposit is pre-paid for the work to be carried out.

According to the data provided by MGE, the process and criteria of granting licences for Designated/Revealed Worksites and Vacant Worksites is as follows:

- Out of the worksites in the gems area working and producing gems by obtaining licenses according to the Myanma Gems Law by the national citizen private, company and cooperative societies, the designated worksites, revealed worksites and vacant worksites to be expired within January, February and March 2016 are to be issuing licenses through the competitive price system performed according to the Myanma Gems Law (Section-12), (Section-13) and (Section-15);
- 2. The proposed company for the worksites shall apply the proposal together with the Bank Statement from the Myanma Economic Bank (or) any Private Bank recognized by the State proved to be financially viable and validity;
- 3. Work registration, taking out the proposal application and submission of the proposal has to be communicated and performed with the Myanma Gems Enterprise as follows:
 - a) Work registration and taking out proposal application: Since (14th) October 2015, according to the Myanma Gems Law, registration fees can be paid to the Myanma Gems Museum, Myanma Gems Enterprise (Headquarters), Nay Pyi Taw and work registration can be made, taking out the proposal application form and seeing and studying the worksite map
 - b) Submission of the proposal application: The person who wants to submit the proposal shall fill up all necessaries completely in the designated worksite proposal form (MaKaLa-2) and Attached Form (ThaMa-1) for the designated worksite, in the revealed worksite proposal form (MaKaLa-5) and Attached Form (PhaHta-1). Such proposals shall be separated into one by one and put one each inside two envelopes sealed inner and outer and submitted to the Myanma Gems Museum, Myanma Gems Enterprise, Nay Pyi Taw within (14th October 2015) and (13th November 2015) according to the provisions;
- 4. In the submission of sealed proposal with competitive price system for the gems worksites, guarantee deposit Kyats (ten lakhs only) for one proposal (for one worksite) shall be paid to the Myanma Gems Enterprise);

- 5. The floor price for one worksite of gems worksites to be proposed and applied for is Kyats. 1,000,000 (Kyats ten lakhs only);
- 6. The persons and companies put in the black list shall never (never) be allowed to propose and apply for jade and gems worksites; and
- 7. As the list of gems worksite advertised and all worksite map is stick/advertised on the notice/advertising board at the Myanma Gems Enterprise (Headquarters), Nay Pyi Taw, the list of worksite and worksite map by relevant gems area wise is stick/advertised on the notice/ advertising boards at the gems mining departments at Mogok and Mine- Shuu town and jade mining camps at Phar-Kant, Moe-Hynin and Khann-Tee town and the persons who want to know the details can go, communicate and see the advertisement there.

According to the data provided by MGE, the process and criteria of granting **licences for Expired Worksites and Designated Worksites** is as follows:

- The expired worksites and designated worksites (new) in various gems areas are called by advertising in the daily newspapers. If the entrepreneurs wish to apply for the worksites called by advertising, they shall propose and apply for within the prescribed period with the sealed tender system. The list of expired worksites is stick at the notice/advertising boards at the office of MGE, Nay Pyi Taw and respective department offices of the Mining Department;
- 2. Proposal application must only be submitted for the worksites advertised. The worksites not included in the advertisement must not be proposed and applied;
- The renewal application for the expired worksite must be one proposal each for one worksite. For purchasing proposal application form, the following evident documents must be presented:
 - c) Company Registration Certificate (Original/Copy);
 - d) Form 6/ 26 (Original/ Copy);
 - e) Membership Certificate of Gems Entrepreneurs Association (Original/ Copy);
 - f) The Citizenship Scrutiny Card of the entrepreneur who wish to apply (Copy);
 - g) Letter of the Representative if it is represented;
 - h) The Citizen Scrutiny Card of the Representative (Copy); and
 - i) Bank Statement.
- 4. If the company is not included in the black list and the company is live company (not expired) the company by showing above-mentioned evident documents and pay Kyats. 1000 for registration fees and must purchase the total number of application forms, one proposal application form each for one worksite and pay Kyats 300 per application form, based on the total required worksites to be applied for.
- After purchasing the proposal application forms, guarantee deposit Kyats (1,000,000) (Kyats Ten Lakhs only) for each proposed worksite wish to be applied for must be paid to the Myanma Economic Bank by obtaining Deposit Chalan;
- 6. After depositing the guarantee deposit, the deposit chalan must be exchanged with the voucher;
- 7. After filling up the points contained in the application correctly and completely, the applicant shall put application form attached with the bank statement into an envelope and addressed to the Chairman, Myanma Gems Worksite License Granting, Inspection and Supervision Committee and write the name of the company applied on the envelope and sealed it and shall present to the Proposal Acceptance Team;
- 8. The Proposal Acceptance Team shall write the guarantee deposit voucher No. and registration No. on these sealed envelopes and enter it into the register;
- 9. The envelopes entered into the register shall be checked by the officer-in-charge and relevant entrepreneurs shall be assigned to put into the tender boxes differentiated according to the region/worksite/ jade mine;

- 10. The proposal boxes have had two covers and each cover has been locked with two keys each and inner cover is locked with two keys and sealed these locks and the keys are given to the Director. The outer cover's keys are handled by the Proposal Acceptance Team and the boxes are open when the proposals are put into the boxes;
- 11. The period for proposal submission is fixed a total of (30) days;
- 12. The tender boxes in which the applications for the worksites proposed are put shall be open and checked at the meeting of Myanma Gems Development Leading Committee and presented according to the similarity of worksite and in order of money from less to more;
- 13. The Myanma Gems Development Leading Committee grants the license according to the Law, Rules and prescribed procedures
- 14. The original entrepreneur is given priority to be granted by paying proposed money as the highest price proposed. If the original entrepreneur cannot pay the money, the competitive entrepreneur (who pays the highest price) is granted the license;
- 15. The licenses for the worksite granted against with the list of the names of entrepreneur who got the license is stick at the advertising/notice board. Besides, the entrepreneurs are acknowledged for the deposit of proposal money for the worksites to be granted and for getting license card; and
- 16. The guarantee deposits paid for the worksites not granted for licenses are refunded.

During the fiscal year 2015-16, there are 43 awarded gemstone permits covering an area of 43 hectares. The complete list of the awarded permits as well the data required by the EITI standard may be found in Appendix 11. According to MGE these permits were awarded following the above procedures and criteria. As mentioned in Appendix 11, the list of applicants for the permits awarded on the basis of competitive tenders is not available.

Efficiency and effectiveness of these systems

The decision on whether to allow natural resource extraction requires the consideration of a range of factors including among others the technical and financial capacity of the licence holder, the revenues and other benefits that the project will bring and the potential social and environmental risks associated with the mining project.

Currently, information such as the assessment criteria for the award, renewal and transfer of mining permits is not disclosed. How the applied criteria are weighed and measured and the evaluation processes are unclear. This situation may lead favouritism or corruption.

MONREC receives numerous applications for mining permits/licenses which need to be processed within the required timeline including those applications that are still under appeal. However, due to the limited manpower resources available, the processing of these requests could be delayed, which may result in a backlog of pending applications from various stakeholders.

It is important for Myanmar to carry out an assessment of the current legal and regulatory framework in order to ensure that best international practices on responsibility and transparency are taken into account. We also recommend to improve the evaluation and the award process and make information on award criteria public and accessible. The role of Government Agencies including SOEs should be also clarified and included in the legislation governing the mining sector.

3.3.15 Local contents and social payments

We understand that currently, there is no specific law relating to CSR for the mining companies in Myanmar. Some extractive companies are engaged in quite substantive CSR initiatives on a voluntary basis. In the absence of any kind of legal requirement or framework for community development, such as a Community Development Agreement (CDA); an Impacts and Benefits Agreement (IBA); or a Social and Labour Plan (SLP), companies are only required to mitigate negative impacts around the extractive industries (as per the Environmental Conservation Law, 2012), not to contribute to development. However, there is little availability of data on voluntary social payments, still less public domain budgets or audited reports.

3.3.16 Reforms in mining sector

Myanmar Mining Law

Recent amendments to the Myanmar Mining Law of 1994 through the enactment of Law N°. 72/2015 on 24 December 2015 (the "Mining Law Amendments") constitute some progress towards addressing areas of concern to potential investors.

The changes brought by the Mining Law Amendments include:

- increasing the maximum production permit period to 50 years for large scale production projects only;
- giving exploration permit holders a clear right to production permits;
- allowing joint ventures, between foreign investors and local investors, in the case of small and medium scale production projects upgraded to become large scale production projects;
- specifying the criteria for determining the size of individual production permit areas; and
- providing a guaranteed right to extraction/production permit for those who have successfully carried out prospecting and exploration and completed a feasibility study.

A summary of the other major amendments under the Mines Law Amendments is provided in the table below:

N°	Торіс	Amendment
1	Large Scale Extraction/Production (Section 2(k))	Permit term is now 15 to a maximum of 50 years
2	Foreign Investment (Section 4(a))	 Specifically allowed for any of: (a) prospecting (b) exploration & testing (c) feasibility study (d) Large Scale Extraction/Production only (e) processing (f) trading and selling
3	Joint Ventures (Section 4(f))	Joint ventures with foreign investment are allowed for large scale extraction/production by way of conversion or upgrading of existing locally owned small or medium sized projects depending upon: (a) survey reports (b) quality and volume of deposits
4	Permits (Section 7(a) & (c))	 Ministry of Mines with consent of Union Government authorised to grant permits for: (a) all permitted mining projects with foreign investment (b) conversion/upgrade of locally owned small/medium scale projects to large scale extraction/production projects operated as joint ventures with foreign investment (Section 11(a)) - All permits for other non-foreign investment projects to be granted by newly formed Regional or State Permitting Boards.
5	Classification of Production (Section 11)	Classification of production scale will be made taking into account: (a) operating conditions/area (b) distances (c) amount of investment required (d) equipment and machinery usage
6	Right to Extraction/ Production Permit (Section 11(a))	A guaranteed right to extraction/production permit for those who have successfully carried out prospecting and exploration and completed a feasibility study
7	Availability of Buying/Selling	Non-producers wanting to carry out purchasing and processing of minerals may obtain buying/selling permits

N°	Торіс	Amendment
	Permits	
8	(Section 11(b)) Royalty Payment Currency (Section 12(g))	Foreign investors must pay royalties: (a) in Myanmar currency (b) calculated using exchange rate published by central bank
9	Royalty Rates (Section 18)	 Applicable rates change as follows: (a) gold, platinum, uranium etc now 5%, previously 4% to 5% (b) silver, copper, tungsten etc now 4%, previously 3% to 4% (c) iron ore, zinc, lead, aluminum, manganese etc now 3%, previously 3% to 4% (d) industrial minerals and stone - now 2%, previously 1% to 3%
10	Calculation of Royalty Amount (Section 19)	Royalty amount to be calculated based on: (a) percentage of pure metallic mineral content (b) using prevailing international prices
11	Environmental Obligations (Section 13(e)(1))	Obligation to set up a reserve fund for environmental conservation
12	Reclamation Obligations (Section 13(e)(2)	Obligation to prepare and carry out mine exit/reclamation plan re post mining period
13	Exclusion of Gemstones (Sections 2(b), 19 and 21)	Gemstones and gemstone mining are no longer part of Mines Law and will, presumably, be separately regulated
14	Offences and Penalties (Sections 30(a) and 32-A)	Large increases in prison terms and fines for Mines Law offences
15	State Participation (Section 35(A))	Ministry of Mines may carry out mineral extraction/production with permit holders jointly/in joint venture Ministry production joint ventures shall be in the form of: (a) production sharing with allowance for certain expenses (b) equity sharing (c) profit sharing based on parties' respective contributions

Myanmar Gemstone Law

The second amendments to the Myanmar Gemstone Law (23/2016) were passed by the Pyidaungsu Hluttaw on 29 January 2016. The first amendments were made in 2003 and were minimal. The second amendments (2016) update approximately 75% of the 1995 Law.17. Notable changes include:

- 1. Clearer categorisation of gemstone products (previously not clarified):
 - a. rough gemstones;
 - b. finished cut, polished, refurbished, shaped and sculpted out of rough gemstones and gemstones that have not been turned into jewellery yet;
 - c. jewellery; and
 - d. items made of gemstones.
- 2. Gemstone Production Permits (previously just one permit type 'gemstone production permit' now categorized as follows):

- a. large-scale exploration and production commercial scale, technology and machinery to be used as designated by MONREC, tenure = 10 years, awarded via competitive bidding;
- medium-scale exploration and production commercial scale, technology and machinery to be used as designated by MONREC, tenure = 5 years, awarded via competitive bidding;
- c. small-scale exploration and production 'a business without needing much capital', technology and machinery to be used as designated by MONREC, tenure = 3 years, awarded via application; and
- d. very small-scale exploration and production using manual operation equipment or a machine with very low horsepower, as designated by MONREC after discussing with the State or Division Government, tenure = 1 year, awarded via application.

The amended law does not provide any further clarity or definition for these categories.

- 3. A new 'Permit to Use Land' will be awarded for the building of temporary structures, warehouses and accommodation relevant to gemstone extraction and production, for keeping vehicles, machinery, for sorting, producing and cutting rough gemstones, for washing waste material, and for dumping waste material.
- 4. Strengthened requirements regarding how a gemstone tract and block is identified and designated (Chapters 3 and 4), including:
 - a. large scale and medium scale MONREC retains control, determines floor price, invites competitive bids, issues permit to company with the highest bid, shares profit with permit holder; and
 - setting up of State or Division 'Scrutinising or Permitting Bodies' with power to evaluate applications, issue Small Scale or very Small Scale permits, and to determine their floor price and tenure
- 5. New Royalty /Service Charge (Replaces 10% Foreign Currency Sales Royalty, of which 3% is retained by MGE and 7% goes to IRD):
 - a. 3% service charge on sale value of rough gemstones (after the stone has been registered and production royalty paid); and
 - b. 1% service charge on sale value of finished gemstones, jewellery or any items made of gemstones.
- 6. Strengthened responsibility for MGJEA (Central Supervisory Committee and Gems Emporium)
- Inspection role of Chief Inspector as DG of Ministry of Mines remains the same, however with clarified responsibility for MGE officers to be designated inspectors as well as officers from the Department of Mines.
- 8. Penalties and Offences reduction of some terms e.g. number of years of imprisonment
- 9. Slightly strengthened environmental and social considerations
- 10. 2% of permit-holder profits to 'go toward a fund for the development of health, education, transportation and other items where necessary for the operation region'. No further elaboration on this is provided.

Myanmar Mineral and Gemstone Cadaster

A project for the development of a unified Mineral Cadaster System has been initiated in 2017. The objectives of this project are to:

- provide a robust and transparent system for the management of mineral and gemstones licenses consistent with the Minerals and Gemstone Laws;

- provide guidelines for appropriately formatted data, maps and reports for internal and external clients. This includes national natural resource and land management;
- provide various levels of security and access to the information, reflecting the various functional roles in license administration;
- provide reports and statistics for internal use and external dissemination;
- provide systems for dealing with issues of non-compliance and notices to companies for minor breaches; and
- provide a client-focused and user-friendly interface with the investing community.

The phase 1 of this project consists on initial diagnostics and data gathering and the development of a conceptual design of the proposed Mineral Cadaster System (including resource estimates: financing, timing, staffing, etc.). The preliminary diagnostic report with regards to the phase 1 has been issued in November 2017.

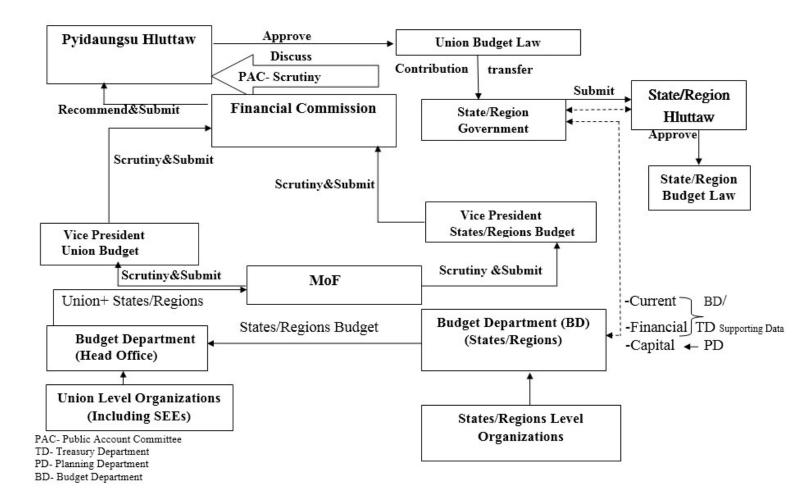
Following ministerial approval of Phase 1, a consulting firm will be recruited by MONREC for a period of approximately 24 months to compile data, design, install and train local staff in the management of the Mineral Cadaster System. This will constitute the phase 2 of the project.

3.4. Budget process and public finance and revenues management reforms

3.4.1 Budget process

In Myanmar, the fiscal year is from 1st April to 31st March. The Ministry of Finance issues the Budget Calendar to the Government agencies. The Union level Organizations (including SEEs) submit their budget proposal to the budget department (Head Office). Budget Department is responsible for current expenditures. Planning Department is responsible for capital expenditures and Treasury Department is responsible for financial expenditure. After that Budget Department compiles the current, capital and financial expenditure and submits to Deputy Minister of Finance. The Deputy Minister scrutinizes the budget for each department after preliminary scrutinizing. Then, Minister of Finance scrutinizes and submits to Vice Presidents for scrutinizing. After scrutinizing by Vice Presidents, the proposed budget is submitted to the Financial Commission for further scrutinizing and discussion. The Ministry of Finance on behalf of the Union Government submits the Union Budget Bill and Budget Proposal to Pyidaungsu Hluttaw with the recommendation of Financial Commission. After discussing and approving by the Pyidaungsu Hluttaw, the President sign the Union Budget Law and it is enacted. It is published in newspapers and MoF website (www.mof.gov.mm).. The Budget Department issues the Budget sanction to government agencies according to Union Budget Law. The Union Budget Law includes the funds transfer from Union to States /Regions. Parliamentary discussions on Budget Saction can be found on TV channels and local Newspapers.

The budget preparation process can be presented as follows:

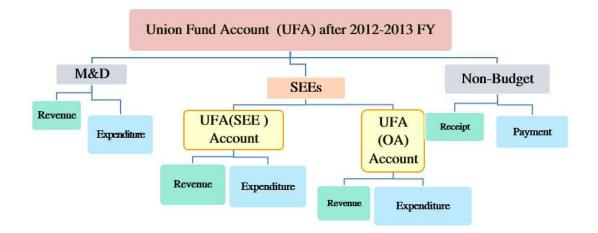


Budget Preparing Process

In Myanmar, Government accounting is on a cash basis, following the single entrysystem. The budget of Myanmar is financed by funds from four primary sources: tax revenues; revenues from natural resources; income from State Economic Enterprises (SEEs); and other non-tax revenue (various government fees and charges).

Starting from 2012-2013 Fiscal Year, there have been significant budgetary developments in Myanmar which include changes in the ways in which State Economic Enterprises (SEEs) are financed and how they contribute to the budget. Fiscal decentralization has also begun albeit on a limited basic. SEEs are required to find their own funding to finance raw materials, fuel and other direct costs of production, and they can borrow the money with 4 percent interest rate from Myanma Economic Bank when they needed. This is expected to increase overall fiscal space, as well as fiscal space of the social sector.

Although State Economic Enterprises (SEEs) budget is included in State Budget, some portions of their budgets run with their own funds. Financing of the budget deficit of SEEs will be provided or loaned from Union Fund which approved by cabinet of Union Government⁹⁰. According to our interviews with MoF representatives, the structure of the Union Fund for 2012-2013 Fiscal Year can be presented as follows:



In 2015-2016, if SEEs get profit, 100% of the purchase of raw materials, Commercial Tax, Income Tax and State Contribution under the current expenditure shall be carried out their own fund and the rest of current expenditure, capital expenditure and financial expenditure shall be carried out the Union Fund. If SEEs get loss, 100% of the purchase of raw materials and commercial tax under the current expenditure shall be carried out their own fund and the rest of current expenditure, capital expenditure shall be carried out their own fund and the rest of current expenditure, capital expenditure and financial expenditure shall be carried out their own fund and the rest of current expenditure, capital expenditure and financial expenditure shall be carried out the Union Fund.

Moreover, according to the Union Budget Law 2015⁹¹, Section 16 (a) "the State-owned Economic Organizations shall, with their own budget programmes, carry out the expenditure for the purchase of raw materials, income tax, contribution to the State and commercial tax under the required current expenditure for production of goods, services and trading according to the organizations as the working capital for carrying out their functions in accord with the stipulation of the Ministry of Finance in carrying out commercially and in accord with the principle of subsistence on their own fund. If the working capital for carrying out their functions is not sufficient to carry out with their own budget programmes, it may be taken loan from the State-owned banks established under the Myanmar Financial Institutions Law".

⁹⁰ Source: http://www.mof.gov.mm/en/content/budget-department

⁹¹ http://www.mof.gov.mm/en/content/laws-and-regulations

The Section 16 (b) of Union Budget Law 2015 stipulates that "The State-owned Economic organizations shall carry out other current expenditures other than the expenditures contained in section 16 (a), the expenditures for repayment of loans to abroad and capital expenditures with the Union Budget Programme".

The Section 17 of Union Budget Law 2015 stipulates that "For the purpose of compiling the debit and credit of the State-owned Economic Organizations, it shall be shown in the accounts of the Union Fund".

From the above section of the Union Budget Law and according to our interviews with representatives from MoF, we understand that all the receipts and expenditures of the SEEs, including those carried from their Other Accounts are consolidated under the Union Budget.

Since 2011, the Parliament has set up two specialised committees for the purpose of providing oversight of the Government's public finances. The Public Accounts Committee (PAC) has a bipartisan membership and vets the budget bill and the audit report. The Planning and Finance Development Committee is responsible for reviewing the national development plan and legislative matters relating to the financial sector. Since 2012-2013 these committees have reviewed and rationalized the executive budget proposal significantly and have been instrumental in having the approved Budget Law published in the local press.

In order to coordinate and integrate state and regional budgets with the Union Budget, the government has also set up the Financial Commission and the National Planning Commission. Since 2011, the new planning and budgeting practices has resulted in a decentralization of Public Financial Management (PFM) policy functions from the President's Office to the Ministry of Finance and the Ministry of National Planning and Economic Development (MNPED) respectively.

When it comes to the account of the Union Government, Union Fund Account or UFA is opened and kept at Myanma Economic Bank and Union Government Deposit Account or UGDA is opened and maintained at Central Bank of Myanmar.

All the branch offices of Myanma Economic Bank have to consolidate the balance of the accounts of the Government. Thus, the Head office of Myanma Economic Bank has to consolidate the UFA surplus or deficit balances, prepare a total consolidated balance of UFA surplus and deficits and go through the accounts with Central Bank of Myanmar weekly and monthly.

The funds that are deposited or drawn from Union Government Deposit Accounts at Central Bank of Myanmar are:

- Net surplus or deficit of Union Fund Accounts;
- State Contributions or refunds of State owned Economic Enterprises;
- Sales and redeemable of Treasury Bills;
- Sales and redeemable of Treasury Bonds;
- Financing the budget deficits of Regions and States; and
- Accounts opened at Central Bank of Myanmar to process the net surplus and deficits of the sub-national vaults.

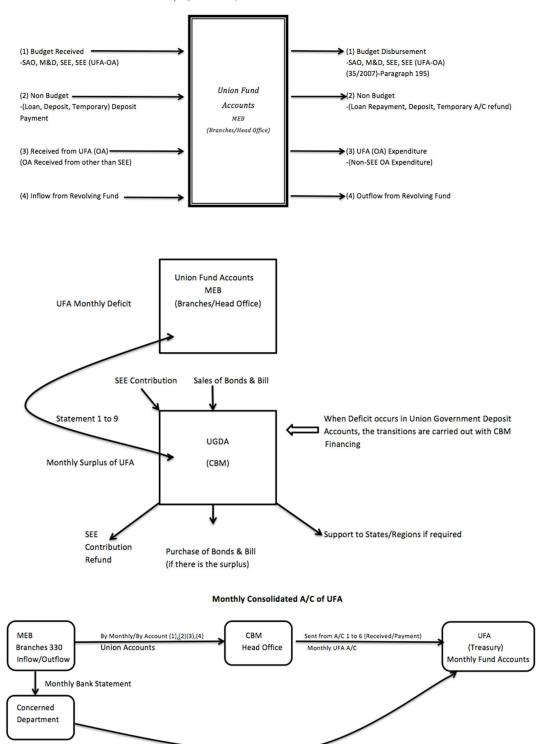


Diagram of the operation of Union Fund Accounts

Monthly Received & Payment Accounts (From Saya 1- 5 parts)

3.4.2 Public finance and revenues management reforms

Public Finance Management (PFM) reform in Myanmar

The objective of the PFM is to support efficient, accountable and responsive delivery of public services through the modernization of Myanmar's PFM systems and strengthening institutional capacity.

- Implemented PFM reform process in accord with the Framework of Economic and Social Reform (FESR) since 2011;
- Conducted an assessment on Public Expenditure and Financial Accountability in Myanmar and successfully published Public Financial Management Performance Report at 2013 collaborating with World Bank
- Established PFM Strategy (2013) for PFM reform
- Conducted Public Expenditure Review(PER) in order to analyze the resulting expenditure patterns and related sector outcomes from PFM System with the aim of assessing public resources achieving the desired development objective. There are six areas in PER's first phase: Macro Fiscal Context, Broad Revenue and Expenditure, Intergovernmental Fiscal Relation, Electric Power and Energy, Health and Education
- Cooperated with IMF for strengthening PFM System, Treasury Function and for analyzing Budget formulation;
- Organized PFM Sub-Sector Working Group(SWG) under Public Administration Working Group among 17 SWGs (Nay Pyi Taw Accord);
- Myanmar Modernization of Public Finance Management Project (MMPFMp) is 5 years project from 2014 to 2019

The implementation of the PFM modernization project will be done through the following 5 areas:

- Revenue mobilization;
- Budget preparation and planning;
- Budget execution;
- External oversight; and
- Capacity building.

Revenue mobilization

The following reforms are in progress:

- Conducting Tax Policy and Tax Administration Reform;
- Establishing Large Taxpayer Office (LTO) and Medium Taxpayer Office (MTO 1, 2 & 3);
- Transformed Official Assessment System (OAS) into Self-Assessment System (SAS) and started to practice at LTO and MTO;
- Identified Specific Goods Tax and Enacted Specific Goods Tax Law in 2015;
- Changed Commercial Tax to Value added tax and special commercial tax;
- Updated information technology system;
- Installing IT Equipment; and
- Increased Tax to GDP ratio year by year.

Budget preparation and planning

The following reforms are being implemented in the budget preparation and planning:

- Separateed the consolidated State Fund into the Union Fund and States/ Regions Fund since 2011;
- Practiced Medium Term Fiscal Framework (MTFF) since 2015-2016 Fiscal Year in order to improve the budget formulation process year by year and to support macroeconomic stability and development
- Allocated more expenditure to Social Sector such as Education & Health by setting up the top point in Expenditure Policies with respect to prioritized areas of the country;
- Provided subsidies and fiscal transfers to the States/Regions by practicing MTFF (six indicators :total population, poverty index, area, per capita GDP, urban population as percent of total state population and per capita tax collection);
- Developed a system of top-down budgeting and bottom-up planning;
- The Budget Department is the implementer of MTFF process;
- Improved fiscal decentralization;
- Improved fiscal transparency (Enacted Budget Law has been publishing in newspapers and MoF's website, Citizen's Budget has been publishing starting from 2015-2016 FY)
- Updated Financial Rules and Regulation.

IRD Strategic plan 2014-2020

The following objectives were set up in IRD strategic plan 2014-2020:

Objectives	Description
Develop a robust legal Framework within which the IRD can operate effectively	Legislation will be reviewed and updated to support the new administrative approaches such as self-assessment. A tax administrations procedures code will be developed and the revenue acts will be re-written. VAT legislation system will be introduced.
Re-organize IRD to fit with the new administrative approaches	The organization will be restructured based on functions (taxpayer service, return and payment processing, return filing compliance and arrears, Audit, Disputes resolution, Legal and tax rulings) with a strong taxpayer segment (LTO, MTO and STO) orientation. Headquarters will be reorganized to better guide and direct the organization.
Modernize the process for assessing taxation	Move from an official assessment system (OAS) where the IRD calculates the tax to a self-assessment system (SAS) where the taxpayer calculates the tax payable within strict guidelines. introduce a VAT system of indirect taxation.
Streamline and simplify all business process and procedures and make full use of technology	All business processes will be reviewed and technology will be utilized throughout the tax administration functions.
Balance services and enforcement approaches to address revenue risk	Develop capacity to focus on the management of systemic and segment-related risks. A range of taxpayer services will be developed based on the needs of taxpayers and the revenue. Enhance enforcement activity to ensure those who do not comply will be identified and dealt with.
Develop our people and maximize their potential	All human resource systems, processes and procedures will be reviewed and modified to support the new administrative approaches. Development programs will be established for segments, functions and individuals to bring skill levels in line with the changes.

Objectives	Description
Develop and implement leadership and governance arrangements to manage the changes	Capacity will be developed and put procedures in place to manage these significant changes as they impact on our systems, our people and stakeholders. Processes will be put in place to ensure engagement occurs with our people and key stakeholders in particular.
Build transparency and accountability into all aspects of the administration	External and internal transparency and accountability structures will be built. These structures will help create an environment of public trust in the integrity of the tax system.

IRD use the use the following approaches to manage the reforms:

- Reforms will be managed and led by the Republic of the Union of Myanmar Revenue Department;
- New approaches will be implemented progressively;
- All reforms will be implemented in LTO initially before being applied to the rest of IRD;
- Headquarters will be re-organized to better support the new approaches, and guide and direct the organization;
- International best practices adjusted for Myanmar environment will be applied to the reforms;
- All projects and activities will be planned;
- Project management disciplines will be applied to all activities; and
- All projects when completed will have a post implementation review undertaken so lessons can be learned.

IRD reform journey – a plan to mobilize domestic revenues 2017-18 to 2021-22

IRD commenced the process of transforming to a modem tax administration in 2012. The main changes are as follows:

- the national headquarters have been restructured along functional lines;
- a reform program governance mechanism has been introduced;
- the Large Taxpayer Office has been established to manage high value taxpayers under a system of self-assessment;
- preparations have commenced for the first of our Medium Taxpayer Offices to expand the self-assessment system to more taxpayers
- changes have been made to the tax policy and legislation framework with: an excise tax (known as specific goods tax (SGT)); a unified Tax Administration and Procedures Law (TAPL) has been drafted; and proposals are underway to modernize the Income Tax law;
- an interim IT system has been developed (Tax Revenue Management System) to support the Large Taxpayer Office;
- implementation of a data center to network key IRD offices and provide email, desktop applications and document sharing is nearing completion;
- Improvements in service to taxpayers;
- Improvements in enforcement activity; and
- Steps taken to combat corruption.

The IRD reform journey sets out the IRD Strategic Outcomes as follows:

Outcomes	Description
Maximize revenue	Maximize revenue collection over time and within the law
Broaden the tax base	All those who should be in the system, are in the system. Indirect taxes in the form of VAT will be a feature of the tax system
Maintain and improve compliance	Taxpayers will understand their obligations and comply voluntarily. Enforcement activity is targeted at those who choose not to comply. Systems and processes are aligned to ensure all taxpayers are treated equally and information is available.
Modernize Tax administration	Tax administration IS modernized and based on international best practice tailored for the needs of Myanmar

Integrity, transparency and accountability

Integrity, transparency and accountability will be achieved through a number of programs such as modem tax laws, human resource management, technology and streamlined processes and procedures. The work outlined will build on the work done to date within IRD to address integrity issues. However, expanding the focus of Internal Audit and establishing the Internal Affairs Unit are tangible steps IRD will take to ensure the integrity of its operations.

The outcomes expected by 2022 are as follows:

- Internal Audit Directorate established and focused on ensuring integrity of accounting and operational procedures and manage enterprise risks;
- Internal Affairs unit established to identify and take action against conapt behavior;
- Separation of duties to minimize opportunities for conapt behavior;
- Public perceptions of integrity have improved;
- the operational activities are monitored against an agreed set key performance indicator;
- Extensive use of data to monitor IRD' s core tax functions; and
- A taxpayer charter and staff code of conduct in place

Modern Tax Laws

The tax laws need to be updated to meet good practice in tax administration and to support a system of self-assessment. The laws need to help taxpayers understand their obligations and compliance responsibilities. They must also ensure that we have the authority to collect taxes due under the law. Enacting a uniform tax procedure law, an updated income tax law and in time a new value added tax law will position Myanmar as a truly modern tax regime.

The outcomes expected by 2022 are as follows:

- Tax Administration and Procedures Law enacted
- Income Tax Law rewritten
- VAT policy developed

Functional based organization with segmentation

Modem tax administrations have strong direction and management from the central headquarter group. IRD has made some important changes to organize our headquarters along functional lines. New directorates are building their capacity and capability. Further units/directorates will be added to our headquarters and we will enhance our management of both the delivery of our current operations, but also delivery of the changes detailed in this plan.

The outcomes expected by 2022 are as follows:

- Headquarters structure and governance mechanisms strengthened;
- New headquarters units will be established: DDG Reform, Internal Affairs, Communications, Office of the Director General, Risk and Intelligence Unit;
- Taxpayer segments accurately identified; and
- Proposal for expansion of self-assessment to small and micro taxpayers developed.

Large Taxpayer Office

IRD established a Large Taxpayer Office based in Yangon. This group has paved the way for implementing a system of self-assessment for a selected group of large companies. They have also developed new processes and procedures for administering the tax laws. These processes and procedures will form the basis for the Medium Taxpayer Offices. However, over time the Large Taxpayer Office needs to evolve to be the group responsible for all aspects of tax liabilities for the highest value taxpayers in Myanmar.

The outcomes expected by 2022 are as follows:

- Large Taxpayer Office (LTO) strengthened to manage all large taxpayers for all key tax types.

Medium Taxpayer Office

Building on the success of the Large Taxpayer operations IRD is establishing the Medium Taxpayer Offices. The first of the Medium Taxpayer Offices will start assessing returns based on the same approach as the LTO for the 2017/18 processing year (2016/17 income year).

The outcomes expected by 2022 are as follows:

- Medium Taxpayer Office's operating on functional basis in Yangon, Mandalay and other key sites.

Effective change management

Delivering the changes set out in a systematic and timely manner is crucial for the integrity of IRD going forward.

The outcomes expected by 2022 are as follows:

- Reform strategy, operational plans and key performance indicators reflect changes needed;
- Progress is monitored and used to help decision making; and
- Staff and key stakeholders (members of parliament, tax agents and taxpayers).

People and Human Resources

A key focus is the development of human resources. As IRD become a more modem tax administration so too does the needs and capabilities of staff change. Recruiting new staff, developing existing staff and providing clear statements of our expectations of the roles and responsibilities of the staff of IRD are critical aspects for our next phase of reform.

The outcomes expected by 2022 are as follows:

- HR strategy for recruitment and retention of skilled staff, appropriate remuneration policies and practices to reduce corrupt behavior will be developed and implemented; and
- Workforce planning and training programs will be in place.

Streamlined processes and procedures

IRD need to move away from paper-based processes and leverage the opportunities that technology provides for the IRD. Streamlining processes will allow IRD to work in more rewarding jobs and ensure that its services and operations are effective and efficient.

The outcomes expected by 2022 are as follows:

- Efficiencies in key areas -taxpayer services unit established, centralized data capture team, and telephone services especially for Large Taxpayer Office and Medium Taxpayer Office taxpayers;
- Processes and procedures reflect good international practice and leverage technology; and
- Headquarters monitoring compliance across IRD with mandated processes.

Risk based service and enforcement

A self-assessment tax regime is supported by education of taxpayers who want to do the right thing and strict enforcement of the law where taxpayers do not comply with their legal obligations. To encourage compliance, IRD need to have a balance between service and enforcement, a key characteristic of self-assessment systems. A Compliance Improvement Strategy, based on analysis of data received directly by the IRD and sourced from third parties will guide our service and enforcement strategies.

The outcomes expected by 2022 are as follows:

 Risk based compliance improvement strategies (based on accurate data) are used to improve on-time filing, on-time payment and accurate reporting of tax liabilities for selfassessed taxpayers.

Technology

Technology improvements will be a key feature of this phase of the reform journey. Implementation of a data centre and networking the computers will enable staff to utilize an internal email domain(name@ird.gov.mm). share documents and communicate electronically. The implementation of the new core IT system (ITAS) will provide the platform for registration, processing, accounting, and case work.

The outcomes expected by 2022 are as follows:

- Integrated tax administration system operating in key sites headquarters, Yangon, and Mandalay; and
- New and updated e-services: IRD intranet and email domain, website, telephone services, e-file and e-pay mandated for large and medium taxpayers.

System of Self-Assessment

A key feature of modern tax administrations is the shift to self-assessment. We commenced this with our Large Taxpayer Office and are in the process of expanding this to the first of our Medium Taxpayer Offices. A future Value Added Tax will depend on our ability to manage a system of self-assessment couple with a good information technology system.

The outcomes expected by 2022 are as follows:

- Self-assessment taxpayers account for 80-90 percent of revenue collection; and
- more public information material is available in a variety of media (brochures and website).

Custom Reform and Modernisation Strategy 2017-2021

This reform and modernisation strategy is intended to guide the Myanmar Customs Department towards fulfilling its vision and mission, and thus to contribute to Government outcomes. The strategy promotes the progressive development of organisational capability in all of the functions for which the Department is responsible, supported by the modernisation of systems, resources, and working practices. This will be achieved through a well-trained, flexible workforce that meets the highest standards of integrity and public service. The strategy reflects the reform objectives of the Government of the Republic of the Union of Myanmar and is aligned with all relevant legislative frameworks.

The strategy, and the strategic action plan, will together enable the Myanmar Customs Department:

- To enhance revenue collection, and prevent evasion and loss of revenue, by implementing effective fiscal control measures on the one hand, whilst introducing a range of measures to facilitate trade on the other;
- To protect society and the environment by implementing effective control measures to prevent smuggling of prohibited and restricted goods;
- To modernise and standardise Customs procedures so as to bring them in line with international standards and best practices;
- To collect data for compilation of statistics on foreign trade;
- To co-operate and co-ordinate with other customs administrations and law enforcement agencies; and
- To promote public trust by enhancing the integrity of Customs personnel.

The focus areas and strategic objectives set out in the Custom Reform and Modernisation Strategy are as follows:

- Implementation of modern international customs practices:
 - To Achieve Compliance with the Standards of the Revised Kyoto Convention:
 - To Introduce an Authorised Economic Operator Scheme;
 - To Introduce a Post Clearance Audit;
 - To Develop and Apply a Comprehensive and Coherent System of Risk Management in All Areas of Customs Control;
 - To Introduce an Effective System of Prevention, Deterrence, Investigation and Enforcement;
 - To Implement Controls over the Value of Imported Goods which are Fully and Consistently Compliant with the World Trade Organization's Valuation Agreement;
 - To Meet the Customs Standards in the WTO Trade Facilitation Agreement; and
 - To Develop and Introduce a Modern System of Customs Warehousing.
- Establishment of a Modern IT Environment:
 - To Establish, Staffs and Equip a New IT Division within the Department;
 - To Continue the Rollout of MACCS and MCIS;
 - To Contribute to the Development of a National Single Window;
 - To Upgrade the Myanmar Customs Department Website;
 - To Develop and Introduce a range of New IT Systems and Applications; and
 - To Develop a Myanmar Customs Intranet.

- Reforming the Organization, and Developing its Human Resources
 - To Introduce and Progressively Allocate Staff to a New Organisation Structure;
 - To Develop and Introduce Human Resource Management (HRM) Systems and Procedures which win Support the Implementation of the Strategy and Organisation Structure; and
 - To Develop and Introduce Human Resource Development (HRD) Systems and Procedures which will Support the Implementation of the Strategy and Organisation Structure.
- Creating and Nurturing Effective Partnerships:
 - To Develop Effective Relationships with the Private Sector;
 - To Develop Effective Cooperation Arrangements with Other Government Departments and Customs Administrations;

Myanmar Sustainable Development Plan (MSDP)

The draft of Myanmar Sustainable Development Plan (MSDP) has been issued in February 2018. The MSDP is conceived as an overarching national development policy framework for the government that localizes the global SDG agenda along with Myanmar's other regional and global commitments. It is also strategically linked to the development of general project screening and prioritization framework for national development projects under the rubric of the new initiative known as Public Investment Program (PIP)."

The Myanmar Sustainable Development Plan (MSDP) is founded upon the objective of giving coherence to the policies and institutions necessary to achieve genuine, inclusive and transformational economic growth. The product of the work of multiple agencies and individuals in Myanmar, and the active consultation of a myriad of stakeholders.

The Ministry of Planning and Finance (MoPF) will serve as the focal entity responsible for overseeing implementation of the MSDP, and for housing the MSDP Implementation Unit (MSDP-IU), which shall oversee the creation of necessary implementation structures, coordination frameworks and monitoring mechanisms.

The MSDP sets out an action plan for improving land governance and sustainably managing resource-based industries. Speeding up the compliance with the EITI requirements was defined as one of the actions to be implemented.

Myanmar Development Assistant Policy (MDAP), which is available online - Ministry of Information (MOI) web portal, has been prepared by the Development Assistance Coordination Unit together with the Foreign Economic Relations Department of MOPF. MDAP is the policy to implement the Sustainable Developments Goals, which are stated in the Myanmar Sustainable Development Plan.

3.5. Fiscal devolution

Under the current system, as Union government spending is recorded in the budget by sector ministry rather than by location, the total levels of Union government expenditure in each state or region are not available.⁹²

State and regional governments in Myanmar were created by the 2008 Constitution and set up in March 2011. Myanmar today comprises seven states and seven regions, five self-administered zones, one self-administered division, and Nay Pyi Taw as a Union territory. State and regional governments are led by chief ministers who are appointed by the President from among members of the state/region Hluttaw (parliament).

Under the 2008 Constitution, state and regional governments are empowered to enact laws and collect taxes from the extractive sector, but only for marginally significant types of operation. In each state or region, there is a unicameral Hluttaw (with two elected members per township, and 25% of the parliament sourced from the Defense Services), as well a Chief Minister and a Cabinet. The Chief Minister is selected by the President and confirmed by the Hluttaw. The sub-national Hluttaw is entitled to set its own budgets (under Article 252), based on the threshold set by the annual Union budget.

Under the 2008 Constitution, subnational involvement in natural resource management and revenue collection is limited. The legislative areas and administrative responsibilities of state and region governments are listed in Schedule Two of the 2008 Constitution. Oil and gas and mining are not included in Schedule Two, with the exception of a few areas such as salt products, firewood and gemstone cutting and polishing.

Myanmar is subdivided into seven states, seven regions, five self-administered zones, one selfadministered division and one union territory. Below regions and states are several layers of subnational authorities, including districts, townships, towns, villages and urban wards. These lower layers of administration have vague mandates and are controlled by the central government's General Administration Department (GAD) of the Ministry of Home Affairs (MOHA).93

Schedule Five of the 2008 Constitution stipulates the taxes collected by states and regions. These include land and mineral taxes collected by the General Administration Department, taxes on allowed timber species and forest products collected by the Forestry Department and electricity charges from small hydropower stations.

State and regional governments may levy excise taxes, land taxes, water taxes, road tolls and taxes, and royalties on fisheries. In the extractive sector, they may only collect mineral taxes from gravel and sand producers. They may also sell or lease state or regional government property and make profits on state or regional government-owned enterprises. In practice, there is no taxes collected from extractive industries at sub-national level⁹⁴.

Self-administered zones and divisions function differently according to Schedule III of the 2008 Constitution. Revenues for self-administered zones and division are drawn from Union, regional and state budgets.

In addition to the formal decentralization process initiated by the 2008 Constitution, since 2011 the Union government has undertaken several reforms in the direction of fiscal decentralization. For instance, state and regional budgets for public services and development projects have increased substantially. In FY 2013/14, the Union allocated 3.4 percent of the national budget to state and region loans and grants. The budgeted amount increased to 7.6 percent of the budget in the FY 2014/15 and 8.7 percent of the budget, or MMK 1.8 trillion, in FY 2015/16⁹⁵.

Natural resource-related payments to Union ministries or the Internal Revenue Department are not generally reported to the Ministry of Planning and Finance according to their region of derivation.

⁹² The deconcentrated channel of funds for states and region departments of union ministries are not presented in national budget documents; the parent union ministry is the primary budget unit, and there is not currently a secondary budget classification that clearly breaks out state/region spending at union level. Together, these factors mean that it is currently very difficult to answer the most basic question about fiscal decentralization: how much of Myanmar's public spending is decentralized, and to what levels?' (Nixon and Joelene, 2014)

⁹³ World Bank (2015) Myanmar Public Expenditure Review 2015. World Bank Group, September 2015

⁹⁴ Discussions with General Administration Department representatives

⁹⁵ https://www.mmtimes.com/national-news/13864-u-thein-sein-govt-s-last-budget-approved.html

A company, for example, would pay profit tax from its company headquarters to the township officer of the Internal Revenue Department, not at the site of resource extraction.

Actually, the transfers made to the regions are note based on a revenue sharing formula. The only exception to this principle has been the 5% of fiscal transfers allocated to 'development funds' which are divided on the basis of poverty incidence rates⁹⁶

3.6. Revenues collection, revenues allocation and subsidies

3.6.1. Public financial management

The Assembly of the Union (Parliament) and the Union Government are the main entities that oversee the management of the state financial system. GoM prepares the projection of revenues and expenditures in the annual budget proposal and presents it to Parliament.

According to the Budget Law, the national budget revenue consists of tax and non-tax revenues. Non-tax revenues include:

- Receipts from theState-owned Economic Organizations;
- Current Receipts;
- Interest receipts;
- Grant receipt;
- Capital receipts;
- Receipts from Foreign Aids;
- Receipts from Investment in Organizations; and
- Receipts from saving.

In Myanmar, there is no single system for public financial management (PFM). Instead, government agencies and institutions each maintain separate systems, generating redundancy. For example, there is no internal audit system in most ministries, meaning that in many cases there is no way to verify compliance of applied process and transaction. Subnational governments are not informed of the size of fiscal transfers in a timely manner, meaning they cannot plan their budgets.

According to the World Bank's Public Expenditure and Financial Accountability (PEFA) assessment and the International Budget Partnership's Open Budget Survey, Myanmar's budgeting process has traditionally been one of the World's most opaque. Basic information regarding revenues and expenditures, debt stocks, financial assets and budget outcomes has not been disclosed to the public. Audits and contracts on large capital projects have generally remained secret.

The ongoing Modernization of Public Financial Management project—supported by the World Bank and the Australian and UK governments—is working to address many of these issues. Among the initiatives underway are:

- Establishing a Large Taxpayers' Office;
- Implementing a medium-term fiscal framework that includes the subnational level;
- Establishing a single computerized financial management system to store and organize information;
- Establishing common procurement rules and practices;
- Establishing a Public Account Committee Office to undertake independent analysis of the budget; and
- Enhancing the capacity of OAG.

3.6.2. Revenues collection

Currently, Myanmar employs a range of tax instruments. The most important are the Commercial Tax on Consumption and the Income Tax levied on both SOEs and the private sector. Together, these instruments generated around 90% of total tax revenues.

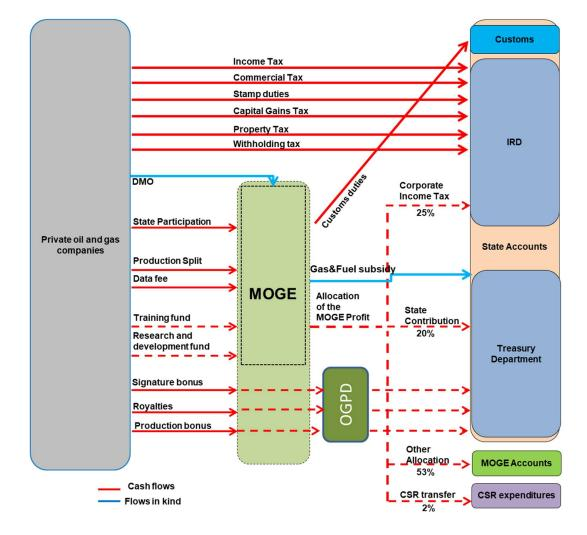
⁹⁶ https://asiafoundation.org/publication/local-development-funds-in-myanmar/

Currently, a large share of government revenues is directly or indirectly related to natural resources, in particular gas and jade. The government benefits from a broad range of revenues from extractive projects, including entitlements, royalties, allocations of shares, transport fees, transit fees, training and education funds, and income taxes. Precise figures on the total value of such revenues are available in Section 5 of this report.

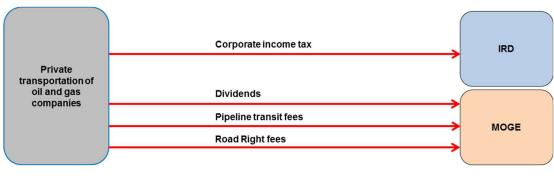
Most of extractive revenues are collected in cash. Some of the revenues from extractive projects are passed on to the union government and some are retained by SOEs such as the MOGE, MGE, ME1, ME2 and ME as shown in graphics below.

All revenues from the extractive industry sector other than those directly collected by SOEs are recorded in the national budget. Union government revenues may be classified based on source and based on collecting department/agency, and not necessarily on the consideration expected to be collected.

The SOEs contribute to the Union's budget through two main fiscal instruments. The first is the profit tax applicable to all enterprises (both public and private) at a 25% rate. The second instrument is a form of Union Dividend, consisting in a direct transfer of 20% of the profits of SOEs to the government budget. The remaining share is either used to self-finance investment or is transferred to the Union.



a) Oil and Gas payments flow

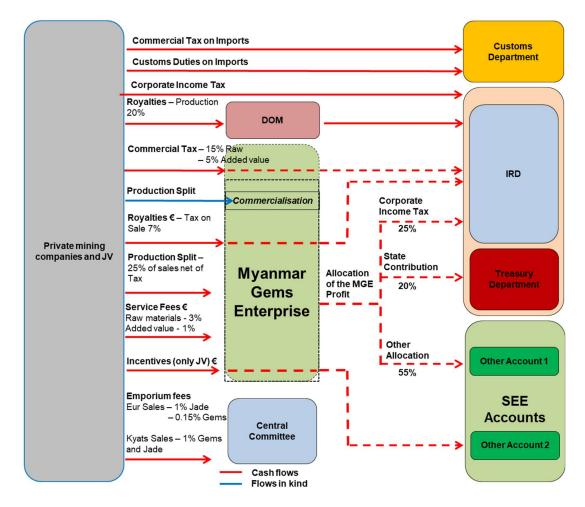


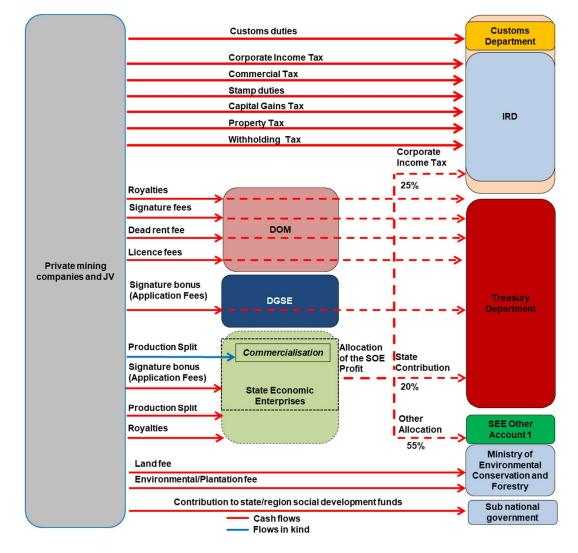
b) Transportation of Oil and Gas payments flow



c) Mining sector payments flow

Jade and Gemstones





Other minerals

3.6.3. Revenues allocation

In the diagrams above, the Budget and Treasury Departments within the MoPF coordinate the receipt of information on the types on tax and non-taxes received from the, MoEE and MONREC respectively.

Meanwhile, IRD and Customs Department within the Ministry of Finance collects taxes such as Income Tax (including withholding taxes), commercial tax, capital gains tax, stamp duties and customs duties either in local or foreign currency.

All government SOEs including MOGE, Mining Enterprises 1,2,3 and the MGE, are required to submit reports about their revenue sources and expenditures in cash and in kind at the time of the budget review on an annual basis.

SOE's are in charge of collecting most non-tax revenues such, production sharing split, land fees, signature bonuses and other compulsory payments mandated by contracts as per the corresponding extractive operation.

Oil, gas and mining revenue payments in cash are transferred by the taxpayer or the contractually responsible entity to the Myanmar Economic Bank (MEB) when the payment is in national currency and to the Myanmar Foreign Trade Bank (MFTB) when it is in foreign currency. Both MEB and MFTB are state owned commercial banks and are controlled by the Central Bank of Myanmar as well as by the MoPF through its reporting line process.

Allocation of SOE other accounts

According to the EITI data, over 79% of extractive revenues, are collected by SOEs through "Other Accounts".

After the financial year 2012-2013, UFA (OA) has been allowed to open with the notification No. 547/2012 of Ministry of Planning and Finance. Since then, State Economic Enterprises have been allowed to open SEE Accounts and Other Accounts – OA. It was mainly based on two policies. One policy is to operate their business activities more commercially and the other is to be stand financially on their own. These policies were established and implemented so that SEEs will act more commercially in line with the market economic system and not be a financial burden on the State. It differs in the fact that SEE account has strict regulations for transactions and SOE OA can facilitate transactions quickly.

The SOE other account is opened at Myanma Economic Bank and it should include all the incomes including the revenues generated the Oil&Gas and mining contracts and all the expenditures related to these contracts while calculating the profit and loss accounts in "Other accounts". For the case of the MOGE, the incurred expenditures include the oil and gas subsidies for the domestic market.

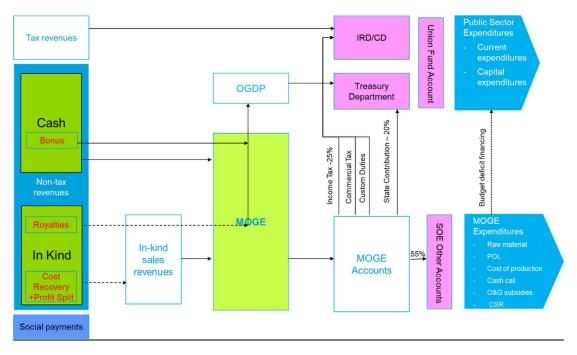
We understand that all expenditures debited on the SOE other account are submitted to the prior approval of of the Union Government to Pyidaungsu Hluttaw (Union Parliament). If SOEs need modifying their expenditures estimates as required by their operations, they can make modifications after submitting them with the agreement of the Union Government to Pyidaungsu Hluttaw (Union Parliament) for approval. We also understand that SOEs other accounts are used under the supervision of the Ministry of Planning and Finance.

After paying income tax according to the Income Tax Law, State contribution, the remaining balance of SOE "Other Accounts" can be carried forward to the next financial year. If SOEs have surplus and if they want to make these funds as financial investment, they can only invest in Treasury Bills. But they can only invest after they have already paid in full the working capital or any revolving funds borrowed from Myanma Economic Bank, State contribution and taxes. An Economic Enterprise cannot lend the funds to another.

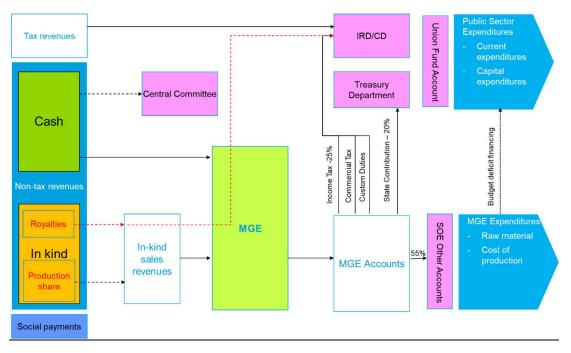
According to the MoPF, SOEs other account arepart of the Union Fund and therefore are part of the Union Budget. Thus, SOEs other accounts are consolidated with the budget accounts and are used for the budget deficit financing which means that Other accounts surplus are in fact spent for SOEs as well as the expenditures of non-revenue making ministries such as Education, Health and Sport, Social Welfare, Relief and Resettlement.

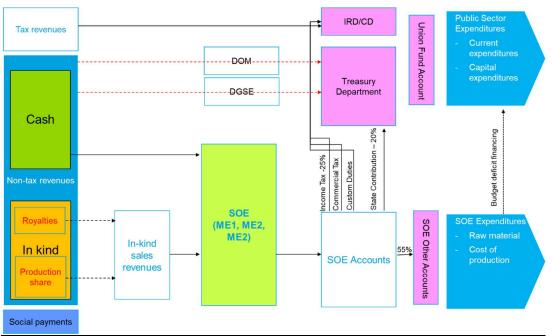
The allocation of extractive revenues can be summarised as follows:

Oil and Gas sector



Gems and Jade sector





Other minerals sector

3.6.4. The Oil and Gas Subsidy

The Oil and Gas subsidy for domestic consumption is a medium through which Oil & Gas revenues are shared with citizens. Oil and gas subsidies absorb a part of the total cost of petroleum fuels as a means of protecting consumers from high fuel/energy prices and sharing of the petroleum wealth.

Oil and Gas Subsidy is supported by both the producing companies and the Government. According to the Oil and Gas contracts, 20% of crude oil and 25% of natural gas of contractor's shares should be sold by the latter on the domestic market, at 90% of fair market prices.

The government also subsidises gasoline and other fuels by selling them locally at a price below the comparable international market price, and this subsidy is channelled through MOGE.

Myanmar Oil and Gas Enterprise (MOGE) supplies 250–300 MMCFD of natural gas to domestic consumers. Of this, about 60 MMCFD is from MOGE's onshore production. The remaining amount is from the Yadana gas field, operated by Total E&P; the Shwe gas field, by Daewoo International; and the Zawtika gas field, by PTT International. Yadana gas is priced at the same level as the export price to Thailand; Shwe and Zawtika gas is priced at the level set for the domestic market obligation. The domestic market obligation price is at a 10% discount of the contract price to foreign buyers. Consumers include EPGE for its power plants (run by both independent power producers [IPPs] and EPGE), other government industries, private industries, and compressed natural gas vehicles.⁹⁷

⁹⁷ Myanmar, Energy Sector Assessment, Strategy, and Road Map, ADB, Dec. 2016

3.7. Beneficial ownership

3.7.1. Legal and regulatory framework governing companies

The legal framework governing companies incorporated in Myanmar is the Companies Act 1914 and subsidiary legislation, Myanmar Companies Rules 1940, Myanmar Companies Regulations 1957) and Special Companies Act (1950) (if joint venture with government enterprise) (together, the "Companies Legislation").

The Companies Legislation provides guidelines for the formation, administration, and winding up of registered corporate bodies. The Companies Legislation is expected to be reformed in the near future to include further transparency and disclosure provisions in the law.

There are various types of companies which can be formed in Myanmar; namely limited by shares, limited by guarantee and unlimited companies. Furthermore, in Myanmar a company can be classified either as a private company or a public company. A "private company" means a private company limited by shares, a company limited by guarantee or an unlimited company. On the other hand, a "public company" means a company incorporated as such, being a company satisfying §13A of the Companies Act 1914.

3.7.2. Beneficial ownership in Myanmar's legal and regulatory framework

Disclosure requirements for private companies

The definition of "beneficial ownership" should not necessarily be linked to share ownership. Owning more than a certain percentage of shares certainly gives a meaningful indication of beneficial ownership. However, in identifying the real beneficial owner, the focus should also be on contractual and informal arrangements.

The notion of control or beneficial ownership has not been treated by the Companies Legislation and there is no requirement to disclose information about the ultimate beneficial owners.

Disclosure requirements for mining companies

There are no obligation or restrictions on the disclosure of beneficial ownership information by the Government, State Owned Enterprises and private companies under the Mining Legislation. MONREC and mining companies do not currently disclose such information publicly.

It should be noted that beneficial ownership details can be fairly sensitive information for private companies to disclose, and the mining industry in Myanmar is dominated by smaller privately-owned companies with limited experience in transparency standards.

Disclosure requirements for Oil and Gas companies

On the same terms as per the mining sector, the notions of beneficial ownership and control have not been covered by the oil and gas legislation.

Many of the private operators in the Myanmar oil and gas sector are wholly owned by listed companies which would not be subject to BO disclosure. The other main group of industry players in the Myanmar oil and gas sector are foreign government owned enterprises for which disclosure of ownership details should not present too much difficulty with regards to BO disclosure. A potential group of industry players that this reporting requirement would impact are private companies registered in Myanmar which have been set up to partner with foreign companies in the bids for onshore and shallow water offshore blocks.

Disclosure requirements for Government officials

Currently, there are no specific rules for government officials to disclose their interests, incomes or assets in/from the extractive sector.

Only the members of the Anticorruption Commission are required to disclose money, property, assets and liabilities of their respective families including beneficial ownership to the President according to the provisions of the Anticorruption law 2013.

3.7.3. Definition of Beneficial Ownership

Based on the review of Myanmar's legal framework which does not include provisions relating to the beneficial ownership definition or disclosure and taking into account EITI Requirement 2.5, the following definition of Beneficial Ownership was agreed by MSG:

Proposal for a definition of beneficial ownership

A beneficial owner is a natural person(s) who, directly or indirectly, ultimately owns or controls a public or private company or corporate entity. A person is automatically considered to be a beneficial owner if they own or control 5% or more of the public or private company or corporate entity.

- The individual holds, directly or indirectly, 5% and above of the shares within reporting period which is 2015-2016 in the public or private company or corporate entity.
- The individual holds, directly or indirectly, 5% and above within reporting period which is 2015-2016 of the voting rights in the public or private company or corporate entity. Voting rights held by the public or private company or corporate entity, itself are disregarded for this purpose.
- The individual holds, directly or indirectly, the voting rights in the public or private company or corporate entity. Voting rights held by the public or private company or corporate entity, itself are disregarded for this purpose.
- The individual holds the right, directly or indirectly, to appoint or remove a majority of the board of directors of the public or private company or corporate entity.
- The individual has the right to exercise, or actually exercises, significant influence or control over the public or private company or corporate entity.

Reference to "ultimately owns or controls" refer to situations in which ownership/control is exercised through a chain of ownership or by means of control other than direct control. This definition should also apply to a beneficiary under a life or other investment."

The following definition of Politically Exposed Persons (PEPs) was agreed by the MSG:

Politically Exposed Persons (PEPs)

PEPs are defined as individuals belong to one of the following categories:

- <u>Domestic PEPs:</u> individuals who are or have been entrusted domestically with prominent public functions, for example, Cabinet Members at Union level & State and regional level, Members of Parliament both Union level and state and regional level, senior government (Deputy Ministers, Permanent secretaries, DGs, DDGs, Directors, Auditor General, Central Bank, etc..), judicial or military officials including Ethnic Armed Organizations' senior leaders and officials, senior executives of state owned corporations, important political party central committee members and key influencers.
- <u>Foreign PEPs:</u> individuals who are or have been entrusted with prominent public functions by a foreign country, for example Heads of State or of government, senior politicians, senior government Officials, judicial or military officials, senior executives of state owned corporations, important political party officials and diplomats.
- <u>International organization PEPs:</u> persons who are or have been entrusted with a prominent function by an international organization, refers to members of senior management or individuals who have been entrusted with equivalent functions, i.e. directors, deputy directors and members of the board or equivalent functions, International Financial institution's leaders and senior staffs.

PEPs shall also be defined to include:

- <u>Family members</u> who are related to a PEP in one of the categories above either directly (consanguinity) or through marriage or similar (civil) forms of partnership, to the second degree of relation.
- <u>Close associates</u> who are closely connected to a PEP in one of the categories above, either socially or professionally.

As the country moves towards compliance for this EITI requirement, a roadmap was developed by the MSG that would address the definition of beneficial ownership and the threshold or percentage of ownership to be considered material. Details of the roadmap can be found in the following link: https://eiti.org/sites/default/files/documents/bo roadmap - myanmar.pdf

3.7.4. Beneficial ownership declaration

According to the above proposed definition, the companies selected in the scope were required, on a voluntary basis, to submit a beneficial ownership declaration according to the format approved by the MSG. Accordingly, the following information should be made available:

- **Name of beneficial owner.** full name(s) of the company's beneficial owner(s) and information on their identity (ies) including:
 - Name of any politically exposed person, where any owner is also a 'politically involved person', this should be mentioned.
 - Identifying details. Additional details are required in order to narrow down a beneficial owner to one individual.
- **Contact.** A means of contacting the beneficial owner such as a business address.
- **Means of control.** A description of how the beneficial owner and any politically engaged persons exercise control over the company. If there is a chain of companies between the beneficial owner and the natural resource asset, for example, this would mean the name of every company within the chain. In some cases, there may be an additional link, such as a private agreement between the beneficial owner and the owner of the last company in the chain, in which case this additional link should also be declared. Third parties should then be in a position to verify some, if not all, information declared in the shareholder registers.
- **Signed statement of accuracy: a** senior official from the company should sign a statement to confirm that the information provided is accurate.

None of the selected companies submitted its beneficial ownership declaration.

In February 2014, Global Witness sent information requests on beneficial ownership to each of the companies that were awarded Oil and Gas onshore blocks in October 2013, or which were involved in the bidding for offshore blocks. Of the 47 companies contacted, 18 provided responses to Global Witness' ownership questions. Survey results can be found in the following link: https://www.globalwitness.org/fr/archive/real-winners-myanmars-oil-and-gas-blocks-remain-hidden/

3.8. Audit and assurance practices in Myanmar

3.8.1. Private companies

Under the Myanmar Companies Act (MCA) companies must keep proper books of accounts at their registered office. Financial statements must be prepared in accordance with Myanmar Accounting Standards (MAS).

Accounting practices in Myanmar have been historically based on British accounting standards and Generally Accepted Accounting Principles (GAAP). For several years, Myanmar adopted International Accounting Standards for reporting purposes, while the Myanmar Accountancy Council (MAC), through the Myanmar Institute of Certified Accountants (MICPA) has adopted the majority of International Accounting Standards that existed in 2003 and 2004. In 2010, MAC withdrew all 30 of International Accounting Standards and replaced them with 29 new Myanmar Accounting Standards and 8 new Myanmar Financial Reporting Standards that were identical to the 2010 International Financial Reporting Standards (IFRS). Such standards were published in the Official Gazette and became effective on 4 January 2011.

Public companies and financial institutions are required to apply MFRS (Myanmar Financial Reporting Standards, which are a word-for-word equivalent of IFRS). SMEs must apply MFRS for Small and Medium Enterprises (SMEs) (word-for-word equivalent of IFRS for SMEs).

Recently, Myanmar Accountancy Council has signed the agreement for the Supply of Data for the Adoption and Publication of IFRS Standards between Myanmar Accountancy Council and IFRS Foundation Cooperation in order to adopt International Financial Reporting Standards (IFRS) in Myanmar. Notifications on adoption IFRS will be issued later. After issuing the notification, all Public Interest Entities (PIEs) are required to apply IFRSs from effective date.

The tax assessment year runs from 1 April to 31 March. This is mandatory even for branches of foreign companies which may have a different financial year-end.

The Myanmar Companies Act 1914 and subsidiary legislation (Myanmar Companies Rules 1940 and Myanmar Companies 18 Detailed Report Regulations 1957) (together, the Companies Legislation) govern the conduct of companies and company affairs in Myanmar today. The Companies Legislation contains annual reporting requirements for companies registered in Myanmar, including the preparation of statutory reports setting out the share capital and details of the receipts and payment of a company (Section 77 of the Companies Act) and financial reports containing balance sheets and profit and loss statements (Section 131 of the Companies Act). Such reports are required to be audited and sent to the Companies Registrar as well as members of the companies. The Companies Legislation also imposes certain auditing requirements for companies in which the Government holds shares (Section 145A of the Companies Act). The Myanmar Companies Act also requires companies to appoint an auditor and companies are required to submit audited financial statements to the tax authorities annually by 30 June.

Section 145(1) of the Myanmar Companies Act requires an auditor to report to the members of a company on the financial statements examined by the auditor at the annual general meeting. The auditor's report must state, amongst others, whether or not in their opinion the balance sheet and profit and loss account referred to in the auditor's report are drawn up in accordance with law, whether or not the balance sheet gives a true and fair view of the state of affairs of the company. The opinion should also state whether the company's accounting records have been kept by the company as required by law.

In practice, however, the financial reporting and auditing provisions of the Companies Legislation are not comprehensively or consistently applied and there is limited transparency on the financial affairs of companies in Myanmar today.

Myanmar Companies Law was enacted by the Pyidaungsu Hluttaw on December 6, 2017, replacing the Myanmar Companies Act of 1914. The requirements of Financial Reports and Audit are prescribed in Division 24 of the Law. The requirement of Repeal of certain existing Regulations and continued effect of others is prescribed in Article 471,472 of the Law.

The companies selected in the EITI scope were asked to confirm whether their financial statements for the period covered by this report had been audited. Details on the confirmations received can be found in Appendix 1.

3.8.2. Public sector and SOEs

In Myanmar there is a special Government Agency – Office of the Auditor General of the Union (OAGM) – the supreme audit institution of Myanmar, which is accountable to the President and the Parliament simultaneously. This body carries out controls over the execution of the State's budget and payment of taxes and other mandatory payments, including payments from SOEs and partners.

OAGM was set up under the 2008 Constitution as an independent agency, for the appointment of the Auditor General. This was made by the President with the approval of the Parliament.

OAGM performs audits consistent with Generally Accepted Auditing standards comparable with International Organisation of Supreme Audit Institutions (INTOSAI) audit standards.

All SOEs are required to submit bi-annual financial reports which have been prepared in accordance with Generally Accepted Accounting Standards to OAGM. According to OAGM, the annual audit includes all tax and non-tax payments made by all partners to the extractive industries sector project. Other Accounts, held by the SEEs, are state fund accounts that are audited by the OAGM, as are all the state accounts held at MEB.

	Period		
SOE	From April to September 2015	From October 2015 to March 2016	
MOGE	✓	✓	
MGE	\checkmark	\checkmark	
ME1	✓	✓	
ME2	\checkmark	✓	
ME3	✓	✓	

We have received from the respective SOEs the following SOEs audit reports:

However, we note that these audit reports are not publicly available.

Union Auditor General has the authority to audit government ministries, SOEs and to give comment on the appointment of their Joint Ventures auditors. According to the amendment of Union Auditor General Law (2018), Union Auditor General has a duty to audit the Joint Ventures companies jointly owned by the Government if necessary. The Myanmar Economic Corporation (MEC), a military-affiliated company, remains exempt from auditing or taxation. Union Auditor General also has a duty to re audit the accounts of private companies which have been already audited by a certified public accountant and practicing accountant relating to taxes and revenues to be paid to the Union if necessary, but currently lacks the capacity and the resources to do so. OAG's effectiveness and capacity to hold government ministries, SEEs and the Parliament to account has yet to be determined, and its reports are not disclosed to the public.

OAGM sends bi-annual summary reports both to the President and the Parliament simultaneously. However, there are no penalties for delayed submissions.

The Union General is also Chairman of the Myanmar Accountancy Council which deals with accounting standards in Myanmar. Accounting standards have been developed for the commercial sector which is also applicable to SOEs in the "commercial" form of their accounts. But, to date, there are no standards or statements of practice that apply to the Government's financial statements which include SOEs activities prepared on a cash basis in parallel.

Government departments maintain their accounting system on cash basis and SOEs maintain their accounting system in accrual basis, however, the current form of the financial statements does not fully reflect the IPSAS requirements.

3.9. Contribution to the Economy

3.9.1. GDP Contribution

The most widely used indicator of how well a country is performing economically is the Gross Domestic Product (GDP). In simple terms, the GDP of a country refers to the total value of all of the goods and services produced within the borders of that country in a given year.

In fiscal year 2015-2016, the total value of goods and services produced in Myanmar stood at MMK 72,714,021.2 million⁹⁸, of which 6.1% or MMK 4,447,498⁹⁹ million was accounted for the extractive sector. This figure not include midstream, downstream and transportation contribution and available data does not allow a systematic analysis by subsectors (e.g. exploration and production, refining, petrochemicals, service contractors, transportation, distribution and production).

3.9.2. Revenues contribution

The extractive sector contributes significantly to the revenues received by the Government. EITI Data reported by government shows that in fiscal year 2015/2016, the extractive sector generated MMK 3,404,469 million, which amounted 20% of total Government revenue. The analysis of contribution by sector is detailed as follows:

	Amount (in million MMK)	%
Oil & Gas	2,579,917	15.18%
Gems & Jade	707,808	4.16%
Other minerals	98,583	0.58%
Pearl sector	18,161	0.11%
Total extractive sector	3,404,469	20.03%
Total budget of the Union	17,000,051	100%

We note that the contribution to the revenues above was calculated on the basis the budget revenues as per the Union Budget 2015-2016 because we were not able to obtain the actual executed revenues for 2015-2016. We note also that information about the actual executed revenues for 2015-2016 are not available online in English version.

According to the Union budget in Myanmar, revenues are organised by category such as Ministries and department revenues, State Owned Enterprises Revenues and NPT development committee and not by sector. Accordingly, there's no available data of the contribution of the extractive sector in the State revenues. The detail, by category, of the Union budget for the year 2015-2016 is as below:

⁹⁸ Source: Central Statistical Organization

⁹⁹ Source: Central Statistical Organization

Collecting Government Agency	Amount (in million MMK)	%
Ministries and department revenues	8,639,129	50.82%
Of which tax on income and ownership	2,135,435	12.56%
Of which Commercial Tax	2,324,565	13.67%
Of which tax on State Owned Properties	857,846	5.05%
State Owned Enterprises Revenues	7,874,871	46.32%
Of which SOE Energy	3,635,188	21.38%
Of which SOE Mines	320,341	1.88%
Other SOE	3,919,341	23.05%
NPT development committee	49,787	0.29%
Central Bank of Myanmar	388,853	2.29%
Social Security Board Employment and Social Security	43,477	0.26%
Others	3,935	0.02%
Total	17,000,051	100%

Source: Union Budget Law 2015

3.9.3. Export contribution

The extractive sector accounts on average for almost 47.6% of exports earning over the period 2015-2016 with a large contribution of oil and gas subsector which accounts for over 39% of the total exports as shown in the table below:

	Amount (million US\$)	Amount (million MMK)	% contribution
Total Exports	11,136.88	13,626,811	100%
Extractive sector exports	5,304.03	6,489,880	47.6%
Oil & gas	4,343.27	5,314,318	39%
Gems and Jade	586.34	717,431	5%
Other minerals	374.42	458,131	3%

(Source: Central Statistical Organization)

It is worth to noting that export statistics published by CSO above are different from those reported by SOE's in their reporting templates. Details of export figures reported are set out in the Section 6.1 of the present report.

3.9.4. Labour Contribution

We did not find any recent statistic concerning the employment by sector in Myanmar during the period covered by the present report. (See recommendation n°7). The only statistic available was the total employment in Myanmar in 2015-2016 is 21,79 million¹⁰⁰.

¹⁰⁰ Source: Central Statistical Organization

According to reporting instructions approved by MSG, companies selected in the scope have reported the number of employees. The detail by sub-sector is set out in the table below:

Sub-sector	Average number of direct local employees	Average number of direct foreign employees	Average number of direct employees
Extractive companies	23,068	1,390	25,119
Oil & Gas	1,547	263	1,810
Transport Oil and Gas	261	26	287
Gems & Jade	9,632	-	10,185
Other minerals	11,628	1,101	12,837
SOEs	-	-	10,484
MOGE	-	-	8,971
MGE	-	-	616
ME1	-	-	349
ME2	-	-	548
Total	23,068	1,390	35,603

Due to the lack of statistics, only data reported by selected companies was used for the estimation the labour contribution of the extractive sector. The selected companies employ directly about 35,603 people representing 0.2% of total employment in 2015-2016.

4. DETERMINATION OF THE RECONCILIATION SCOPE

4.1. Selection of payment flows

The financial flows to be included in the reconciliation and the Government Agencies and companies which were required to report were determined by the MSG based on the scoping study performed before the reconciliation work.

The description of each payment flow detailed as follows, are set out in Appendix 9 of this report.

4.1.1. Common law taxes

The Internal Revenue Department (IRD) and Custom Department (CD) within MoPF are responsible for the collection of tax revenue streams. The list of taxes collected by IRD and CD from the extractive sector (Oil and Gas and mining) and identified through the review of regulations and the interviews held with Government Agencies is as follows:

N°	Payment flows (IRD)
1	Commercial Tax
	Income Tax
2	2.1 Capital Gains Tax
	2.2 Withholding Tax
N°	Payment flows (Customs)
1	Customs duties
2	Commercial Tax

The MSG has decided to include all the identified tax revenue streams in the scope for the 2015-2016 EITI Report without applying a materiality threshold.

4.1.2. Non-tax revenue streams for the Oil and Gas sector

The non-tax revenue streams determined to be within the scope of the 2015-2016 MEITI Report by the MSG are those payments made to the MOGE. The MSG has decided to include all the non-tax revenue streams in the scope of the 2015-2016 EITI Report without applying a materiality threshold.

Based on the above, the payments below were selected in the scope of the 2015-2016 Report:

N°	Payment flows
1	Signature Bonus
2	Royalties
3	Production Split
4	Production Bonus
5	State Participation
6	Baseline payment (IPR/PCC)
7	Risk compensation (IPR/PCC)
8	Payment out of production (-)
9	Dividend
10	Training Fund
11	Research and Development Fund
12	Domestic Market Obligation (DMO)
13	Data fee
14	Land fees/Dead rent fee

4.1.3. Non-tax revenue streams for the Oil and Gas transportation sector

The non-tax revenue streams determined to be within the scope of the 2015-2016 MEITI Report by the MSG are those payments made to the MOGE. The MSG has decided to include all the non-tax revenue streams in the scope of the 2015-2016 EITI Report without applying a materiality threshold.

Based on the above, the payments below were selected in the scope of the 2015-2016 Report:

N°	Payment flows
1	Profit Sharing Oil and Gas transportation
2	Transit fees Oil and Gas transportation
3	Road right fee Oil and Gas transportation

4.1.4. Non-tax revenues streams for the Gems and Jade sector

The non-tax revenue streams determined to be within the scope of the 2015-2016 MEITI Report by the MSG are those payments made to MGE. The MSG has decided to include all the non-tax revenue streams in the scope of the 2015-2016 EITI Report without applying a materiality threshold.

Based on the above, the payments below were selected in the scope of the 2015-2016 Report:

N°	Payment flows
1	Commercial Tax (*)
2	Sale Split
3	Royalty on Sale - 7%/10%
4	Royalty on Production - 20%
5	Permit Fee (*)
6	Service Fees - 3%
7	Emporium Fees - 1%
8	Incentive - 1%, 2% (*)
(

(*) New payment flow, not included in the reconciliation scope of 2013-2014 MEITI report

4.1.5. Non-tax revenues streams for the other minerals sector

The non-tax revenue streams determined to be within the scope of the 2015-2016 MEITI Report by the MSG are those payments made to ME1, ME2 and ME3. The MSG has decided to include all the non-tax revenue streams in the scope of the 2015-2016 EITI Report without applying a materiality threshold.

Based on the above, the payments below were selected in the scope of the 2015-2016 Report

N°	Payment flows
1	Royalties
2	Signature Bonus / Application Fees (*)
3	Production Split
4	Dead Rent Fees
5	Land fees
6	Environmental Conservation Fees to Forest Department
7	Licence Fees

(*) New payment flow, not included in the reconciliation scope of 2013-2014 MEITI report

4.1.6. In kind payments

The EITI Standard requires disclosure of the sale of the State's share of production or other revenues collected in kind where such flows are material. This includes transfers between State-owned enterprises and other Government Agencies.

As recommended by the Standard, the MSG required that these flows should form part of the reconciliation and templates were issued to Government, State-owned enterprises and companies. The PSCs in Oil and Gas and mining sectors permit the Government to receive certain payments in kind or in cash, as follows:

- Sale of the State's share of production or other revenues collected in kind; and
- Royalty oil and gas and mining: MOGE under MoEE and MEs under the MONREC may choose to receive royalty in kind or to nominate an amount under an agreement with the producing company.

The in-kind payments included in the 2015-2016 MEITI Report scope were:

Ν	In kind payments for oil and gas	In kind payments for mining sector
1	State production entitlement	Production Split (Government and SOEs share)
2	MOGE production entitlement	Royalties
3	Royalties	
4	Baseline payment (IPR/PCC)	
5	Risk compensation (IPR/PCC)	
6	Payment out of production (-)	

For the sale of the State's Share of production, the MSG decided to disclose the revenues received by SOEs without reconciling with the trading companies.

4.1.7. Transfers from SOEs to the MoPF

According to the MSG decision, the revenue streams in scope for reconciliation include all the transfers made or reported SOEs and revenues received by or reported to the Government Agencies during the fiscal year 2015-2016, accordingly the payments below have been selected in the reconciliation scope:

N°	Transfers from MOGE		
Tran	Transfers to budget accounts		
1	Income Tax (IT)		
2	Commercial Tax		
3	Customs Duties		
4	Stamp Duties		
5	Capital Gains Tax		
6	Withholding tax		
7	State contribution		
8	Signature Bonus		
9	Royalties		
10	Production bonus		
11	Other material transfers (> 50,000 USD)		
Othe	r accounts - MOGE Other Accounts		
12	Transfers to MOGE other accounts (+)		
13	Transfers from the Government Budget to MOGE (-)		
N°	Transfers from MGE		
Transfers to budget accounts			
4			

- 1 Income Tax (IT)
- 2 Commercial Tax
- 3 Royalties on Sales
- 4 Royalties on Production
- 5 State Contribution
- 6 Other material transfers (> 50,000 USD)

Other accounts - MGE Other Accounts

7 Transfers to MGE other accounts (+)

8 Transfers from the Government Budget to MGE (-)

N°	Transfers from ME1, ME2, ME3						
Tran	Transfers to budget accounts						
1	Income Tax (IT)						
2	Commercial Tax						
3	State Contribution						
4	Royalties						
5	Signature Bonus/ Application Fees						
6	Production Split						
7	Dead Rent Fees						
8	Licence Fees						
9	Other material transfers (> 50,000 USD)						
Othe	r accounts - SEEs Other Accounts						
10	Transfers to other accounts (+)						
11	Transfers from Government Budget to MONREC, Department of Mines, ME1, ME2, ME3 (-)						

4.1.8. Other information

Social payments and infrastructure provisions

Companies were asked to disclose any social expenditures and infrastructure provisions. According to the MSG decision, these payments were declared by the companies and were not included in the flows to be reconciled.

Other significant payments flows

To avoid omissions that may be considered significant, MSG has decided to include a separate line entitled "Other significant payments flows" in the reporting template for extractive companies to report any significant payment exceeding USD 50,000 including any payment flows which are not shown in the reporting template.

Quasi fiscal expenditures

According to the MSG decision, Government Agencies and SOEs selected in the scope were asked to disclose any quasi fiscal expenditures. These payments were declared by Government Agencies and SOEs and were not included in the flows to be reconciled.

Loans /Loan guarantee granted to Entities operating in extractive sector

EITI requirement 3.6 (c) states where the government and SOE (s) have provided loans or loan guarantees to mining, Oil and Gas companies operating within the country, details on these transactions should be disclosed in the EITI Report. Accordingly, the MSG has decided to disclose loans /loan guarantee granted by SOE's to entities operating in the extractive sector.

4.2. Selection of reporting entities

4.2.1. Selection of Oil and Gas and transportation companies

Oil and Gas companies

The MSG decided to include all the operators and partners in producing fields and exploration companies without applying a materiality threshold.

On this basis, 36 Oil and Gas companies were included in the reconciliation scope for the EITI Report 2015-2016. These companies are presented as follows:

		Company				
SOE	1	MOGE (*)				
	2	Petronas Carigali Hong Kong Ltd (PCML) (*)				
Oneratora in	3	TOTAL (*)				
Operators in producing fields	4	Daewoo International Corporation (*)				
producing lields	5	Goldpetrol Co Ltd (*)				
	6	MPRL E&P Pte Ltd (*)				
	7	Nippon Oil (*)				
	8	PTTEP International Ltd.				
Partners in the	9	ONGC Videsh Ltd (*)				
producing fields	10	Gail JJ India Ltd (*)				
	11	Korea Gas Corporation (*)				
	12	Unocal Myanmar Offshore Co., Ltd (*)				
	13	Petronas Carigali Myanmar Inc (PCMI) (*)				
	14	Geopetrol International Holding Inc				
	15	Jubilant Oil & Gas Pte.Ltd				
	16	PTTEP South Asia Ltd				
	17	IsTech Energy EP5 Pte				
A 1 1	18	Asia Orient International Ltd				
Operators in	19	CNPC International Ltd				
exploration phase	20	SNOG Pte Ltd (*)				
phase	21	Eni Myanmar BV				
	22	Central Asia Oil and Gas (CAOG) Pte. Ltd				
	23	Pacific Hunt Energy Corporation				
	24	Bashneft International B.V				
	25	Brunei National Petroleum Co				
	26	Petrovietnam Exploration Production Corporation				
	27	Oil India Ltd				
	28	Ophir Myanmar Ltd				
	29	Barlanga Myanmar Pte. Ltd.				
Operators	30	Shell Myanmar Energy Pte.Ltd				
awarded O&G	31	BG Exploration & Production Myanmar Pte. Ltd.				
Blocks in 2015	32	Woodside Energy (Myanmar) Pte. Ltd.				
and 2016 (in Study phase)	33	CFG Energy Pte.Ltd.				
oldy phase)	34	Reliance Industries Ltd				
	35	Statoil Myanmar Pte. Ltd.				
	36	Tap Energy Pte. Ltd.				
(*) In almala d in (reconciliation scope 2013-2014				

(*) Included in the MEITI reconciliation scope 2013-2014

Oil and Gas transportation companies

Given the limited number of companies in Oil and Gas transportation sector, MSG decided to include all the operators in the reconciliation scope without applying a materiality threshold.

On this basis, five oil and gas transportation companies were included in the reconciliation scope of the EITI Report 2015-2016. These companies are presented as follows:

N°	Company	
1	Andoman Transportation Limited (ATL)	

Andaman Transportation Limited (ATL)
 Moattama Gas Transportation Company (MGTC)

- 3 Taninthayi Pipeline Company (TPC)
- 4 South-East Asia Gas Pipeline Co (SEAGP)
- 5 South East Asia Crude Oil Pipeline Co, Ltd (SEACOP)

4.2.2. Selection of mining companies

Gems and Jade

The MSG identified 51 companies to be included in the reconciliation process for the 2015-2016 MEITI Report. The companies listed in table below meet the materiality threshold of **MMK 1.0 billion** revenues collected in FY 2015-2016 and were included in the reconciliation process.

2015/16	Threshold (in bn Ks)	Cov by Gov Ag	_Overall Cov	Nbr entities
MONREC	1.0	72%		
IRD	1.0	40%	68%	51
CD	1.0	74%		

For companies which have made payments below **MMK 1.00 billion**, the MSG decided to include through unilateral disclosure by Government Agencies of the combined benefit stream from the companies.

The MSG has also decided to include all payments and transfers made by the MGE to the MoPF regardless of whether they are recorded in the budget accounts or in off-budget accounts.

Gems and Jade companies proposed for the re	conciliation scope 2015-2016
Great Genesis Gems Co; Ltd. (*)	Jade Mountain Gems Co;Ltd. (*)
Sein Lom Taung Tan Gems Ltd. (*)	Phyo Thiha Kyaw Gems
Wai Aung Gabar Gems Co; Ltd. (*)	Silver Elephant Gems
Ayar Jade Co; Ltd.	Yadanar Yaung Chi Gems Co;Ltd. (*)
Shwe Pyi Tha Gems Trading & Faceting	Myanmar Sithu Jewellery <mark>(*)</mark>
Kyaing International Gems (*)	Pang Huke Duwa Co; Ltd.
Linn Lett Win Yadanar Gems (*)	Kyay Sin Phyu
Richest Gems Co;Ltd. (*)	SEIN THURA SAN GEMS COMPANY
Myat Yamon Gems Co;Ltd. (*)	Lucky Star
Yadanar Taung Tann Gems	San Taw Win Gems & Jewellery
Khin Zaw Aung & Brothers Gems & Jewellery (*)	Yadanar Kaung Kin Gems &JewelleryCoLtd
Yar Za Htar Ne Gems Co;Ltd. (*)	Mega Stone Co;Ltd
Kachin National Development	Yadanar San Shwin Gems Co., Ltd
Myanmar Imperial Jade(Gems & Jewellery) (*)	Golden Wallet Jewellery Co.,Ltd
Myo Nwe Gems & Jewellery	SHWE BYAIN PHYU CO
Shining Star Light Gems & Jewellery (*)	NILAR YOMA TRADING
Khun Pa-Oh Gems & Jewellery	Kyay Lin
Myanma Gon Yi Gems & Jewellery	Ayar Yadanar
Kan Pwint Oo Gems & Jewellery	Kaung Myat Thukha

Green Comet Gems	Unity Gems Co;Ltd.
Thi Raw Mani Gems & Jewellery (*)	Thiha & Three Brothers Gems & Jewellery
Myanma Seinn Lei Aung Gems	Emerald Garden
Nay La Pwint Gems Co; Ltd. <mark>(*)</mark>	Shwe Gaung Gems
Myanmar Win Gate Gems & Jewellery Mining	Green Light Treasure Co.,Ltd
Khaing Lon Gems Co;Ltd.	Xie Family Co.,Ltd (*)
Chaow Brothers Gemstone	

(*) Included in the MEITI reconciliation scope 2013-2014

Other minerals

In the materiality decision adopted by the MSG, 28 companies were to be required to report payments to Government for the 2015-2016 Report. These companies meet the one of the following materiality thresholds:

- **MMK 0.25 billion** of total revenues collected by SOEs and Government Agencies in fiscal year 2015-2016; or
- **17 MT** of in-kind payments (Tin/ Tungsten Mixed Ore) collected by ME2 in fiscal year 2015-2016.

Further, Given the limited number of companies which made in-kind payments (Gold) to ME2, MSG decided to include all the operators in the reconciliation scope without applying a materiality threshold.

For companies which have made payments below the materiality thresholds above, MSG decided to include them through unilateral disclosure of Government Agencies of the combined benefit stream from the companies in accordance with EITI Requirement 4.2.b.

The MSG has also decided to include all payments and transfers made by the SOE's (ME 1, ME 2 and ME 3) to the MoPF regardless whether they are recorded in the budget accounts or in off-budget accounts.

The companies selected in the reconciliation scope for the 2015-2016 MEITI Report are listed below:

N°	Company	Type of mineral
1	San Na DiCo. Ltd.	Iron Ore
2	Myanmar CNMC Nickel Co; LTD (*)	Ferronickel
3	Ruby Dragon Mining Co., Ltd.	Antimony
4	Thein Than Mining Co.,Ltd.	Lead Zinc
5	Shwe Sapar Mining Co.,Ltd.	Antimony Mineral
6	Cornerstone Resources Myanmar Co.	Zinc
7	Myanmar Golden High Land Mining Co.,Ltd.	Lead Ore
8	Win Myint Mo Industries Co.,Ltd. (*)	Lead /Zinc concentrate
9	Ngwe Yi Pale Mining Co., Ltd (*)	Lime Stone
10	Shwe Taung Mining Co., Ltd.	Lime Stone / Coal
11	Tha Byu Mining Co.,Ltd (*)	Antimony Ore
12	Myanmar Golden Point Family Co.,Ltd	Gold
13	Myanmar Economic Corporation	Gypsum
14	Max Myanmar Co., Group. (*)	Lime Stone
15	Than Taw Myat	Lime Stone
16	Myanmar Yang Tse Copper Ltd (*)	Copper
17	Swan Min Htet Mining Co;Ltd	Gold

N°	Company	Type of mineral					
18	Sea Sun Mining Production & Marketing Co.,Ltd	Gold					
19	Eastern Mining Co.,Ltd	Tin & Tungsten					
20	National Prosperity Gold Production Group Ltd.	Gold					
21	Shwe Moe YanCo., Ltd.	Gold					
22	Eternal Mining Co., Ltd (*)	Gold					
23	Geo Asia Industrial and Mining Co., Ltd.	Gold					
24	Myanmar Pongpipat Co.,L td (*)	Tin/ Tungsten mixed Ore					
25	Delco Co.,Ltd (*)	Tin/ Tungsten Mixed Ore					
26	Kayar Mine Production Co., Ltd	Tin/Tungsten Sheelite/ Mixed					
27	Ye Htut Kyaw Mining Co.,Ltd	Tin/Tungsten Sheelite/ Mixed					
28 (*) Inclu							

4.2.3. Selection of Government Agencies

The MSG determined that Departments under the MoPF and MONREC and the SOEs under the MoEE and the MONREC that receive extractive-related revenues from companies are in-scope and included for reporting and reconciliation. Based on these criteria, the MSG has identified the following Government Agencies to be in-scope for the MEITI reconciliation:

Government Agencies
Ministry of Electricity and Energy (MoEE)
1. OGPD (formerly EPD)
Ministry of Natural Resources and Environmental Conservation (MONREC)
2. DOM
3. DGSE
4. Forest Department
Ministry of Planning and Finance (MoPF)
5. IRD
6. Customs Department
7. Budget Department
8. Treasury Department
SOEs
1. Myanmar Oil and Gas Enterprise (MOGE)
2. N°1 Mining Enterprise (ME1)
3. N°2 Mining Enterprise (ME2)
4. N°3 Mining Enterprise (ME3)
5. Myanmar Gems Enterprise (MGE)
6. Myanmar Pearl Enterprise (MPE)
Central Committee

5. RECONCILIATION RESULTS

We present below detailed results of the reconciliation exercise, as well as differences noted between amounts paid by extractive companies and amounts received by Government Agencies. We have highlighted the amounts initially reported and the adjustments made following our reconciliation work, as well as the final amounts and unreconciled differences.

5.1. Payments of Oil & Gas companies

5.1.1. Cash flows reconciliation by company

The tables below summarise the differences between the payments reported by extractive companies and receipts reported by Government Agencies.

The tables include consolidated figures based on the reporting templates prepared by each extractive company and Government Agency, adjustments made by us following our reconciliation work and residual, unreconciled differences.

							,	
N°	Compony		Per Company			Per Government		Final difference
	Company	Original	Adjust	Final	Original	Adjust	Final	Final unterence
1	Petronas Carigali Hong Kong Ltd (PCML)	454,420,727,870	(9,536,036,823)	444,884,691,047	447,796,108,166	(2,911,417,322)	444,884,690,844	203
2	TOTAL	716,759,294,795	(740,840,210)	716,018,454,585	464,472,972,253	279,896,939,741	744,369,911,994	(28,351,457,409)
3	Daewoo International Corporation	424,768,170,170	151,849,089,262	576,617,259,431	424,921,006,428	151,723,673,916	576,644,680,344	(27,420,913)
4	Goldpetrol Co Ltd	661,026,147	-	661,026,147	533,494,990	5,173,627	538,668,617	122,357,530
5	MPRL E&P Pte Ltd	-	-	-	-	-	-	-
6	Nippon Oil	-	-	-	8,226,969,741	-	8,226,969,741	(8,226,969,741)
7	PTTEP International Ltd.	436,975,740,097	(119,271,408,870)	317,704,331,227	22,109,758,716	295,594,572,515	317,704,331,231	(4)
8	ONGC Videsh Ltd	4,524,624,797	-	4,524,624,797	4,519,885,649	-	4,519,885,649	4,739,148
9	Gail JJ India Ltd	-	-	-	-	-	-	-
10	Korea Gas Corporation	-	-	-	-	-	-	-
11	Unocal Myanmar Offshore Co., Ltd	18,402,064,280	-	18,402,064,280	18,269,604,254	-	18,269,604,254	132,460,026
12	Petronas Carigali Myanmar Inc (PCMI)	-	6,117,876,448	6,117,876,448	24,266,303,596	(18,148,427,148)	6,117,876,448	-
13	Geopetrol International Holding Inc	62,070,751	-	62,070,751	-	5,157,370	5,157,370	56,913,381
14	Jubilant Oil & Gas Pte.Ltd	-	-	-	-	-	-	-
15	PTTEP South Asia Ltd	8,910,666,089	-	8,910,666,089	8,910,666,089	-	8,910,666,089	-
16	IsTech Energy EP5 Pte	-	-	-	-	-	-	-
17	Asia Orient International Ltd	-	-	-	-	-	-	-
18	CNPC International Ltd	16,699,239	-	16,699,239	-	-	-	16,699,239
19	SNOG Pte Ltd	-	-	-	-	-	-	-

N°	0	-	Per Company			Per Government		
N	Company	Original	Adjust	Final	Original	Adjust	Final	Final difference
20	Eni Myanmar BV	3,548,948,813	-	3,548,948,813	3,548,948,813	-	3,548,948,813	-
21	Central Asia Oil and Gas (CAOG) Pte. Ltd	2,600,335,090	-	2,600,335,090	2,677,657,735	-	2,677,657,735	(77,322,646)
22	Pacific Hunt Energy Corporation	-	-	-	-	-	-	-
23	Bashneft International B.V	6,246,279	-	6,246,279	-	6,246,279	6,246,279	-
24	Brunei National Petroleum Co	3,665,990,065	-	3,665,990,065	3,665,990,065	-	3,665,990,065	-
25	Petrovietnam Exploration Production Corporation	-	-	-	-	-	-	-
26	Oil India Ltd	-	-	-	25,514,240	-	25,514,240	(25,514,240)
27	Ophir Myanmar Ltd	1,362,412,800	73,439,463	1,435,852,263	1,435,852,264	-	1,435,852,264	(1)
28	Barlanga Myanmar Pte. Ltd.	514,002,901	-	514,002,901	525,692,768	-	525,692,768	(11,689,867)
29	Shell Myanmar Energy Pte.Ltd	319,815,013	-	319,815,013	319,815,013	-	319,815,013	-
30	BG Exploration & Production Myanmar Pte. Ltd.	3,386,172,024	-	3,386,172,024	3,386,172,024	-	3,386,172,024	-
31	Woodside Energy (Myanmar) Pte. Ltd.	663,354,709	-	663,354,709	660,662,079	-	660,662,079	2,692,630
32	CFG Energy Pte.Ltd.	-	-	-	446,964,138	-	446,964,138	(446,964,138)
33	Reliance Industries Ltd	-	-	-	1,294,095,997	-	1,294,095,997	(1,294,095,997)
34	Statoil Myanmar Pte. Ltd.	59,041,783	-	59,041,783	-	-	-	59,041,783
35	Tap Energy Pte. Ltd.	-	-	-	448,441,219	-	448,441,219	(448,441,219)
	Total payments	2,081,627,403,712	28,492,119,270	2,110,119,522,982	1,442,462,576,236	706,171,918,978	2,148,634,495,214	(38,514,972,232)

5.1.2. Cash flows reconciliation by revenue stream

The table below shows the total Basic Payments reported by extractive companies and Government Agencies, taking into account all adjustments:

							F	Amounts in MMK
N10			Per company			Per Governement		F :
N*	Descrjptjon of payment	initial	Adjust	Final	initial	Adjust	Final	Final difference
	Payments in cash							
	MoPF-IRD-Customs Department	93,268,296,207	(26,709,010,828)	66,559,285,379	90,816,864,039	(18,046,358,616)	72,770,505,423	(6,211,220,043)
8	Income Tax (IT)	55,273,101,158	(22,627,135,724)	32,645,965,434	80,127,754,721	(39,387,279,572)	40,740,475,149	(8,094,509,715)
9	Commercial Tax	-	-	-	533,494,990	(533,494,990)	-	-
10	Stamp Duties	2,652,445,076	-	2,652,445,076	-	2,619,827,259	2,619,827,259	32,617,817
11	Capital Gains Tax	-	-	-	-	-	-	-
12	Withholding tax	34,843,013,723	(4,081,875,103)	30,761,138,620	10,128,193,415	18,754,852,437	28,883,045,852	1,878,092,768
13	Commercial Tax on Imports	499,736,250	-	499,736,250	-	499,736,250	499,736,250	-
14	Customs Duties on imports	-	-	-	27,420,913	-	27,420,913	(27,420,913)
15	Other significant payments (> 50,000 USD)	-	-	-	-	-	-	-
	MOGE	1,988,359,107,505	55,201,130,097	2,043,560,237,602	1,351,645,712,198	724,218,277,594	2,075,863,989,792	(32,303,752,189)
16	Signature Bonus	23,370,898,800	6,117,876,448	29,488,775,248	29,488,775,248	-	29,488,775,248	-
17	Royalties	387,219,281,538	32,928,137,964	420,147,419,501	467,523,364,043	(41,930,726,749)	425,592,637,294	(5,445,217,793)
18	Production Split (State share- Gas&Oil sales)	1,212,317,987,721	(99,182,369,281)	1,113,135,618,440	305,627,315,325	827,996,341,099	1,133,623,656,424	(20,488,037,984)
19	Production Bonus	-	-	-	-	-	-	-
20	MOGE share (Profit and Cost- G&O sales)	356,778,863,427	116,384,218,999	473,163,082,426	539,288,257,530	(61,847,336,756)	477,440,920,774	(4,277,838,348)
21	Dividend	-	-	-	-	-	-	-
22	Training Fund	550,608,880	(428,251,351)	122,357,529	-	-	-	122,357,529
23	Research and Development Fund	-	-	-	-	-	-	-
24	Domestic Market Obligation (DMO) (-)	-	-	-	-	-	-	-
25	Data fee	7,502,984,459	-	7,502,984,459	9,718,000,052	-	9,718,000,052	(2,215,015,593)
26	Land fees/Dead rent fee	-	-	-	-	-	-	-
27	Dividend/Profit Sharing on Oil & Gas transportation	-	-	-	-	-	-	-
28	Transit fees on Oil & Gas transportation	-	-	-	-	-	-	-
29	Road right fee Oil & Gas transportation (Right of way)	-	-	-	-	-	-	-
30	Other material payments (> 50,000 USD)	618,482,681	(618,482,681)	-	-	-	-	-
	Total payments in cash	2,081,627,403,712	28,492,119,270	2,110,119,522,982	1,442,462,576,236	706,171,918,978	2,148,634,495,214	(38,514,972,232)

5.1.3. Unreconciled discrepancies

Following our adjustments made (see Appendix 3), the total unreconciled discrepancies amounted to MMK (38,514,972,232) representing (1.79%) of total payments reported by Government Bodies. This is the sum of positive differences of MMK 2,033,068,114 and negative differences amounting to MMK (40,548,040,346). These unreconciled differences are summarised below:

Reasons for differences	Amount in MMK
Cut-off error	(30,211,094,325)
Reporting template not submitted by the extractive company	(10,441,985,335)
Tax not reported by the extractive company	(116,433,426)
Tax not confirmed by the Govt Agency	2,247,108,874
Not material difference	7,431,978
Total Differences	(38,514,972,232)

(a) Cut-off errors

In fact, Oil and Gas companies pay the tax before the end of March and flag receipt are issued in April due to the lengthy process between the transfer date and the date of the receipt. This is explained by the fact that the transfers in USD are made to Myanmar Economic Bank (MEB) and then MOGE receive the equivalent in MMK in its own bank account. Accordingly, companies reported final tax payments for the year 2014-2015 which were paid in March 2015. However, MOGE reported final tax payment of the year 2015-2016 according to the date of receipt of the transfer from MEB.

These differences relate to "Total" and are detailed by tax in the table below:

Тах	Amount in MMK
Production Split (State share- Gas&Oil sales)	(20,488,038,202)
Royalties	(5,445,217,805)
MOGE share (Profit and Cost- G&O sales)	(4,277,838,318)
Total Differences	(30,211,094,325)

(b) Reporting template not submitted by the extractive company

This difference is related to taxes reported by government entities. However, the companies didn't report these payments in their reporting templates. The final differences are detailed by company by tax as below:

Companies	Total	Income Tax	Data fee
Nippon Oil .	(8,226,969,741)	(8,226,969,741)	
Reliance Industries Ltd	(1,294,095,997)		(1,294,095,997)
Tap Energy Pte. Ltd.	(448,441,219)		(448,441,219)
CFG Energy Pte.Ltd.	(446,964,138)		(446,964,138)
Oil India Ltd	(25,514,240)		(25,514,240)
Total	(10,441,985,335)	(8,226,969,741)	(2,215,015,594)

(c) Tax not reported by the extractive company

This difference is related to taxes reported by government entities. However, the companies didn't report these payments in their reporting templates. The final differences are detailed by company by tax as below:

Companies	Total	Withholding tax	Customs Duties on imports
Central Asia Oil and Gas (CAOG) Pte. Ltd	(77,322,646)	(77,322,646)	-
Daewoo International Corporation	(27,420,913)	-	(27,420,913)
Barlanga Myanmar Pte. Ltd.	(11,689,867)	(11,689,867)	-
Total	(116,433,426)	(89,012,513)	(27,420,913)

(d) Tax not confirmed by Government Agency

This difference is related to taxes declared by Oil and Gas companies as payments to Government Agencies. However, the Government failed to report these payments in their reporting templates. The differences are detailed by company and by tax are shown below:

Companies	Total	Withholding tax	Income Tax (IT)	Training Fund	Stamp Duties
TOTAL	1,859,636,916	1,859,636,916	-	-	-
Unocal Myanmar Offshore Co., Ltd	132,460,026	-	132,460,026	-	-
Goldpetrol Co Ltd	122,357,529	-	-	122,357,529	-
Other Companies	132,654,403	107,468,364	-	-	25,186,039
	2,247,108,874	1,967,105,280	132,460,026	122,357,529	25,186,039

The difference related to the withholding tax is explained by the fact that this withholding is paid by TOTAL as tax agent on behalf of its suppliers and subcontractors. IRD did not maintain in its record the identity of the company that paid this withholding tax and cannot therefore confirm that this amount was paid by TOTAL. The payment receipt (challan) mention only the name of the supplier or sub-contractor and do not include the name of the company that withheld and paid the tax to IRD.

(e) Not material difference

These differences correspond to not material differences above a materiality threshold of **MMK 5,000,000** set for the reconciliation work as described in the Section 2.3 above.

5.1.4. In kind reconciliation

The table below summarises the differences, by tax, relating to in kind payments reported by extractive companies and receipts reported by Government Agencies:

NI0	Deceriation of normant		Per company		Pe	Final		
N [*]	Description of payment -	Initial	Adjust	Final	initial	Adjust	Final	difference
	Payments in kind							
	In Barils	1,143,912	-	1,143,912	1,143,912	-	1,143,912	-
1.1	State production entitlement	-	-	-	-	-	-	-
2.1	MOGE production entitlement	160,919	-	160,919	160,919	-	160,919	-
3.1	Royalties	58,516	-	58,516	58,516	-	58,516	-
4.1	Baseline payment (IPR/PCC)	566,844	-	566,844	566,844	-	566,844	-
5.1	Risk compensation (IPR/PCC)	354,342	-	354,342	354,342	-	354,342	-
6.1	Payment out of production (-)	-	-	-	-	-	-	-
7.1	Domestic Market Obligation (DMO)	3,292	-	3,292	3,292	-	3,292	-
	In Mscf	137,066	-	137,066	713	-	713	136,353
1.2	State production entitlement	115,441	-	115,441	-	-	-	115,441
2.2	MOGE production entitlement	38,322	-	38,322	-	-	-	38,322
3.2	Royalties	36,774	-	36,774	-	-	-	36,774
4.2	Baseline payment (IPR/PCC)	618	-	618	618	-	618	-
5.2	Risk compensation (IPR/PCC)	95	-	95	95	-	95	-
6.2	Payment out of production (-)	-	-	-	-	-	-	-
7.2	Domestic Market Obligation (DMO)	(54,184)	-	(54,184)	-	-	-	(54,184)

5.1.5. Unreconciled discrepancies

Following our reconciliation made, the total unreconciled discrepancies in kind is 136,353 Mscf, 19% of total in kind payments reported by Government Bodies. These unreconciled differences were declared by companies but not declared by Government Bodies are summarised below:

Company	MSCF			
PTTEP International Ltd.	49,559			
TOTAL	86,793			
Total discrepancies	136,353			

5.2. Payments of Gems and Jade companies

5.2.1. Cash flows reconciliation by company

The tables below summarise the differences between payments reported by extractive companies and receipts reported by Government Agencies.

The tables include consolidated figures based on the reporting templates prepared by each extractive company and Government Agency, adjustments made following our reconciliation work and the residual, unreconciled differences:

									Am	ounts in MMK
		Templates originally lodged				Adjustments			Final amounts	
No.	Company	Extractive company (a)	Government (b)	Difference (c) =(a - b)	Extractive company (d)	Government €	Difference (f) = (d-e)	Extractive company (g) = (a+d)	Government (h) = (b+e)	Difference (i) = (g-h)
1	Great Genesis Gems Co; Ltd.	14,916,676,411	21,098,640,417	(6,181,964,006)	-	(6,158,550,026)	6,158,550,026	14,916,676,411	14,940,090,391	(23,413,980)
2	Sein Lom Taung Tan Gems Ltd.	13,161,379,656	20,333,269,021	(7,171,889,365)	1,219,501,489	(5,947,344,826)	7,166,846,315	14,380,881,145	14,385,924,195	(5,043,050)
3	Wai Aung Gabar Gems Co; Ltd.	11,968,903,983	16,287,964,921	(4,319,060,937)	23,477,400	(3,946,895,503)	3,970,372,903	11,992,381,383	12,341,069,418	(348,688,035)
4	Ayar Jade Co; Ltd.	10,913,025,729	14,997,043,690	(4,084,017,961)	-	(3,490,269,064)	3,490,269,064	10,913,025,729	11,506,774,626	(593,748,897)
5	Shwe Pyi Tha Gems Trading & Faceting	9,836,101,552	9,967,597,106	(131,495,554)	131,495,554	-	131,495,554	9,967,597,106	9,967,597,106	-
6	Kyaing International Gems	8,474,513,432	8,709,886,466	(235,373,034)	222,339,170	-	222,339,170	8,696,852,602	8,709,886,466	(13,033,864)
7	Linn Lett Win Yadanar Gems	9,565,499,001	13,265,057,854	(3,699,558,853)	320,960,249	(3,497,651,225)	3,818,611,474	9,886,459,250	9,767,406,629	119,052,621
8	Richest Gems Co;Ltd.	5,545,495,346	11,836,151,024	(6,290,655,679)	2,429,538,327	(3,676,832,052)	6,106,370,378	7,975,033,672	8,159,318,973	(184,285,301)
9	Myat Yamon Gems Co;Ltd.	7,808,397,720	7,863,321,623	(54,923,904)	-	-	-	7,808,397,720	7,863,321,623	(54,923,904)
10	Yadanar Taung Tann Gems	7,531,257,621	10,837,042,552	(3,305,784,931)	-	(3,092,865,432)	3,092,865,432	7,531,257,621	7,744,177,120	(212,919,499)
11	Khin Zaw Aung & Brothers Gems & Jewellery	6,403,665,735	10,195,447,247	(3,791,781,512)	-	(2,907,442,686)	2,907,442,686	6,403,665,735	7,288,004,561	(884,338,826)
12	Yar Za Htar Ne Gems Co;Ltd.	7,849,375,601	10,583,700,719	(2,734,325,118)	-	-	-	7,849,375,601	10,583,700,719	(2,734,325,118)
13	Kachin National Development	4,548,338,161	7,322,220,103	(2,773,881,942)	-	(1,817,927,697)	1,817,927,697	4,548,338,161	5,504,292,406	(955,954,245)
14	Myanmar Imperial Jade (Gems & Jewellery)	7,632,107,413	8,748,743,974	(1,116,636,561)	-	-	-	7,632,107,413	8,748,743,974	(1,116,636,561)

		Temp	lates originally lo	dged		Adjustments			Final amounts			
No.	Company	Extractive company (a)	Government (b)	Difference (c) =(a - b)	Extractive company (d)	Government €	Difference (f) = (d-e)	Extractive company (g) = (a+d)	Government (h) = (b+e)	Difference (i) = (g-h)		
15	Myo Nwe Gems & Jewellery	5,041,788,235	5,013,978,651	27,809,584	-	-	-	5,041,788,235	5,013,978,651	27,809,584		
16	Shining Star Light Gems & Jewellery	5,471,169,215	7,666,633,768	(2,195,464,553)	-	(2,583,921,365)	2,583,921,365	5,471,169,215	5,082,712,403	388,456,812		
17	Khun Pa-Oh Gems & Jewellery	4,942,871,646	7,112,899,066	(2,170,027,420)	-	(2,004,354,487)	2,004,354,487	4,942,871,646	5,108,544,579	(165,672,933)		
18	Kan Pwint Oo Gems & Jewellery	121,259,855	1,102,303,398	(981,043,543)	-	(60,241,284)	60,241,284	121,259,855	1,042,062,114	(920,802,259)		
19	Green Comet Gems	3,220,509,305	4,818,033,699	(1,597,524,394)	-	(1,591,141,601)	1,591,141,601	3,220,509,305	3,226,892,098	(6,382,793)		
20	Thi Raw Mani Gems & Jewellery	2,539,511,245	3,287,945,852	(748,434,607)	-	(797,871,002)	797,871,002	2,539,511,245	2,490,074,850	49,436,395		
21	Myanma Seinn Lei Aung Gems	1,652,339,559	4,612,903,221	(2,960,563,661)	-	(705,347,262)	705,347,262	1,652,339,559	3,907,555,958	(2,255,216,399)		
22	Nay La Pwint Gems Co; Ltd.	1,488,415,132	2,870,795,383	(1,382,380,251)	732,109,646	(643,942,312)	1,376,051,958	2,220,524,778	2,226,853,071	(6,328,293)		
23	Myanmar Win Gate Gems & Jewellery Mining	6,025,258,945	2,157,248,796	3,868,010,149	-	(618,143,977)	618,143,977	6,025,258,945	1,539,104,819	4,486,154,127		
24	Khaing Lon Gems Co;Ltd.	1,349,383,361	2,308,980,007	(959,596,646)	-	(688,767,125)	688,767,125	1,349,383,361	1,620,212,882	(270,829,521)		
25	Chaow Brothers Gemstone	1,411,583,790	2,000,814,825	(589,231,036)	-	(570,143,328)	570,143,328	1,411,583,790	1,430,671,498	(19,087,708)		
26	Kyay Lin	5,779,789	577,306,682	(571,526,894)	570,880,000	-	570,880,000	576,659,789	577,306,682	(646,894)		
27	Jade Mountain Gems Co;Ltd.	5,706,434,508	8,164,247,836	(2,457,813,327)	-	(2,266,799,057)	2,266,799,057	5,706,434,508	5,897,448,779	(191,014,270)		
28	Phyo Thiha Kyaw Gems	4,431,389,515	6,332,975,827	(1,901,586,312)	48,186,409	(1,847,036,171)	1,895,222,580	4,479,575,924	4,485,939,656	(6,363,732)		
29	Silver Elephant Gems	3,549,826,323	4,129,882,412	(580,056,089)	-	-	-	3,549,826,323	4,129,882,412	(580,056,089)		
30	Yadanar Yaung Chi Gems Co;Ltd.	7,685,739,267	10,799,215,980	(3,113,476,713)	(249,898,286)	(3,358,860,250)	3,108,961,964	7,435,840,981	7,440,355,730	(4,514,749)		
31	Myanmar Sithu Jewellery	2,908,994,231	4,363,941,028	(1,454,946,797)	152,555,700	(1,307,747,630)	1,460,303,330	3,061,549,931	3,056,193,398	5,356,534		
32	Pang Huke Duwa Co; Ltd.	2,771,784,302	4,688,578,432	(1,916,794,130)	-	(1,521,179,620)	1,521,179,620	2,771,784,302	3,167,398,812	(395,614,510)		
33	Kyay Sin Phyu	281,362,000	281,162,000	200,000	-	-	-	281,362,000	281,162,000	200,000		
34	SEIN THURA SAN GEMS COMPANY	2,525,499,890	3,663,032,447	(1,137,532,557)	(411,209)	(1,134,600,387)	1,134,189,178	2,525,088,681	2,528,432,060	(3,343,380)		
35	Lucky Star	3,446,419,421	5,295,120,890	(1,848,701,468)	(0)	(2,078,314,747)	2,078,314,747	3,446,419,421	3,216,806,143	229,613,278		
36	San Taw Win Gems & Jewellery	2,030,353,521	2,050,901,669	(20,548,147)	-	-	-	2,030,353,521	2,050,901,669	(20,548,147)		

		Temp	plates originally lo	dged		Adjustments			Final amounts			
No.	Company	Extractive company (a)	Government (b)	Difference (c) =(a - b)	Extractive company (d)	Government €	Difference (f) = (d-e)	Extractive company (g) = (a+d)	Government (h) = (b+e)	Difference (i) = (g-h)		
37	Yadanar Kaung Kin Gems &JewelleryCoLtd	5,797,635,305	5,608,963,824	188,671,481	-	-	-	5,797,635,305	5,608,963,824	188,671,481		
38	Mega Stone Co;Ltd	63,822	-	63,822	-	-	-	63,822	-	63,822		
39	Yadanar San Shwin Gems Co., Ltd	351,031,605	377,140,715	(26,109,110)	14,000,000	(10,509,142)	24,509,142	365,031,605	366,631,573	(1,599,967)		
40	Golden Wallet Jewellery Co.,Ltd	87,874,939	136,282,527	(48,407,588)	-	(54,624,868)	54,624,868	87,874,939	81,657,659	6,217,280		
41	SHWE BYAIN PHYU CO	258,334,446	2,561,641,758	(2,303,307,312)	-	-	-	258,334,446	2,561,641,758	(2,303,307,312)		
42	NILAR YOMA TRADING	41,025,688	3,902,339,149	(3,861,313,461)	-	(3,861,313,461)	3,861,313,461	41,025,688	41,025,688	-		
43	Ayar Yadanar	1,682,310,338	4,799,558,492	(3,117,248,153)	2,539,152,594	(346,463,263)	2,885,615,858	4,221,462,933	4,453,095,229	(231,632,296)		
44	Kaung Myat Thukha	1,366,602,609	2,680,183,750	(1,313,581,141)	-	(509,013,492)	509,013,492	1,366,602,609	2,171,170,258	(804,567,649)		
45	Unity Gems Co;Ltd.	1,173,063,399	1,980,767,120	(807,703,721)	-	(798,658,559)	798,658,559	1,173,063,399	1,182,108,561	(9,045,162)		
46	Thiha & Three Brothers Gems & Jewellery	1,134,512,716	1,332,016,504	(197,503,788)	46,000,000	(148,278,589)	194,278,589	1,180,512,716	1,183,737,915	(3,225,199)		
47	Emerald Garden	1,132,604,181	1,319,916,255	(187,312,075)	-	(187,308,581)	187,308,581	1,132,604,181	1,132,607,675	(3,494)		
48	Shwe Gaung Gaung Gems	1,721,732,078	1,937,587,707	(215,855,629)	-	(315,590,376)	315,590,376	1,721,732,078	1,621,997,331	99,734,747		
49	Green Light Treasure Co.,Ltd	386,663,625	498,221,743	(111,558,118)	57,398,774	(53,811,520)	111,210,295	444,062,399	444,410,222	(347,823)		
50	Xie Family Co.,Ltd	161,284,782	272,669,163	(111,384,381)	52,173,722	(52,866,375)	105,040,097	213,458,504	219,802,788	(6,344,284)		
	Total	210,057,149,948	292,752,277,289	(82,695,127,341)	8,309,459,540	(64,652,628,340)	72,962,087,879	218,366,609,488	228,099,648,950	(9,733,039,462)		

5.2.2. Cash flows reconciliation by revenue stream

The table below shows the original payments reported by extractive companies and Government Agencies, taking into account all adjustments:

Amounts in MMK

	Tem	plates originally lo	dged		Adjustments		Final amounts			
N° Description of Payment	Extractive company	Govt	Difference	Extractive company	Govt	Difference	Extractive company	Govt	Difference	
Payments in Cash	210,057,149,948	292,752,277,289	(82,695,127,341)	8,309,459,540	(64,652,628,340)	72,962,087,879	218,366,609,488	228,099,648,950	(9,733,039,462)	
Ministry of Natural Resources and Environmental Conservation (MONREC) Myanmar Gems Enterprise (MGE) Dept of Mines (DOM) Forest Department	188,915,993,707	205,803,057,142	(16,887,063,436)	6,980,383,972	(89,865,336)	7,070,249,308	195,896,377,679	205,713,191,807	(9,816,814,128)	
1 Royalties on production - 20% collected by/paid to MGE	8,092,715,309	-	8,092,715,309	(2,279,870,910)	6,500,333,109	(8,780,204,019)	5,812,844,399	6,500,333,109	(687,488,710)	
2 Royalties on production- 20% collected by/paid to DOM	2,876,305,208	9,580,523,281	(6,704,218,073)	(773,580,843)	(6,470,118,069)	5,696,537,226	2,102,724,365	3,110,405,212	(1,007,680,847)	
3 Sale Split - 40%	70,884,250,321	74,791,788,840	(3,907,538,519)	2,586,777,128	4,919,624	2,581,857,503	73,471,027,449	74,796,708,464	(1,325,681,016)	
4 Royalties on Sales- 7%	32,801,687,473	22,177,562,054	10,624,125,418	(11,122,450,234)	-	(11,122,450,234)	21,679,237,239	22,177,562,054	(498,324,815)	
5 Service Fees - 3%, 1%	10,043,156,808	9,504,669,742	538,487,066	(627,674,979)	-	(627,674,979)	9,415,481,829	9,504,669,742	(89,187,912)	
6 Permit fees	7,646,968,767	17,056,004,999	(9,409,036,232)	4,500,091,234	(125,000,000)	4,625,091,234	12,147,060,001	16,931,004,999	(4,783,944,998)	
7 Incentive fees 1%, 2%	2,749,140,753	2,815,063,538	(65,922,784)	76,737,711	-	76,737,711	2,825,878,464	2,815,063,538	10,814,926	
8 Commercial Tax - 15%, 5% collected by (paid to) MGE	51,282,347,526	67,314,749,353	(16,032,401,827)	15,099,694,485	-	15,099,694,485	66,382,042,011	67,314,749,353	(932,707,342)	
9 Land rental fees	673,297,778	-	673,297,778	-	-	-	673,297,778	-	673,297,778	
10 Environmental / Plantation fees	-	-	-	-	-	-	-	-	-	
11 Other significant payments (> 50,000 USD) MGE	1,866,123,764	2,562,695,336	(696,571,572)	(479,339,620)	-	(479,339,620)	1,386,784,144	2,562,695,336	(1,175,911,192)	
Ministry of Planing and Finance IRD Customs department	14,075,011,727	82,605,989,155	(68,530,977,428)	480,230,598	(64,562,763,004)	65,042,993,602	14,555,242,324	18,043,226,151	(3,487,983,826)	
12 Income Tax (IT)	5,338,363,935	7,879,657,453	(2,541,293,518)	271,779,265	(1,745,123,979)	2,016,903,244	5,610,143,200	6,134,533,474	(524,390,274)	
13 Commercial Tax	7,328,706,452	60,952,794,687	(53,624,088,235)	208,451,333	(54,181,919,150)	54,390,370,482	7,537,157,785	6,770,875,537	766,282,247	
14 Custom Duties	1,323,869,024	3,299,425,992	(1,975,556,968)	-	18,673,201	(18,673,201)	1,323,869,024	3,318,099,193	(1,994,230,169)	
15 Royalties on Sales	84,072,316	10,474,111,023	(10,390,038,707)	-	(8,654,393,076)	8,654,393,076	84,072,316	1,819,717,946	(1,735,645,631)	

	Tem	Templates originally lodged			Adjustments			Final amounts		
N° Description of Payment	Extractive company	Govt	Difference	Extractive company	Govt	Difference	Extractive company	Govt	Difference	
16 Other significant payments (> 50,000 USD) IRD	-	-	-	-	-	-	-	-	-	
Central Committee (MONREC)	7,066,144,515	4,343,230,992	2,722,913,523	848,844,970	-	848,844,970	7,914,989,485	4,343,230,992	3,571,758,492	
17 Emporium Fees / Sale Fees	7,066,144,515	4,343,230,992	2,722,913,523	848,844,970	-	848,844,970	7,914,989,485	4,343,230,992	3,571,758,492	
States/Regions	-	-	-	-	-	-	-	-	-	
18 Contribution to the State/region social development fund	-	-	-	-	-	-	-	-	-	
Total payments	210,057,149,948	292,752,277,289	(82,695,127,341)	8,309,459,540	(64,652,628,340)	72,962,087,879	218,366,609,488	228,099,648,950	(9,733,039,462)	

5.2.3. In kind flows reconciliation

The tables below summarise the differences, in-kind production reported by extractive companies and receipts reported by MGE by company:

									Jade in Kg
	Templates originally lodged			Adjustments			Final amounts		
N° Description of Payment	Extractive company	Govt	Difference	Extractive company	Govt	Difference	Extractive company	Govt	Difference
Payments in Kind									
Production Split (Government and SOEs share)	569,920	31,728	538,192	-	-	-	569,920	31,728	538,192
1 Wai Aung Gabar Gems Co; Ltd.	431,457	3,303	428,154	-	-	-	431,457	3,303	428,154
2 Lin Let WinnYadanar	-	1,600	(1,600)	-	-	-	-	1,600	(1,600)
Total payments	431,457	4,903	426,554	-	-	-	431,457	4,903	426,554

5.2.4. Unreconciled discrepancies

Following our adjustments (See Appendix 4), the total unreconciled discrepancies amounted to MMK (9,733,039,462) representing (4.267%) of total payments reported by Government Bodies. This is the sum of positive differences of MMK 5,022,153,444 and negative differences amounting to MMK (14,755,192,906). These unreconciled differences can be analysed as follows:

Reasons for differences	Unreconciled difference
Tax not reported by the extractive company	(17,675,818,202)
Tax not reported by the Govt Agency	8,001,911,111
Not material difference < 5 Million Kyats	(59,132,371)
Total Differences	(9,733,039,462)

(a) Tax not reported by the extractive company

This difference is related to taxes declared by Government Bodies as a payment from gems and jade companies. However, the companies didn't report these payments in their reporting templates. The differences are detailed by company by tax as below:

Company	Total	Permit fees	Royalties on Sales IRD	Custom Duties	Royalties on Sales- 7% MGE	Sale Split - 40% MGE	Income Tax (IT)	Other significant payments (> 50,000 USD)	Other Taxes
Myanma Seinn Lei Aung Gems	(2,948,998,378)	(2,203,213,763)	-	-	(168,326,363)	-	-	-	(577,458,252)
Yar Za Htar Ne Gems Co;Ltd.	(2,807,202,967)	-	(1,781,683,853)	(374,823,558)	-	-	(641,221,710)	(9,473,846)	-
SHWE BYAIN PHYU CO	(2,303,867,375)	(35,000,000)	-	(1,706,896,477)	(50,711,223)	(264,990,994)	-	-	(246,268,681)
Myanmar Imperial Jade(Gems & Jewellery)	(1,176,533,006)	(271,800,000)	-	-	-	-	-	(99,892,588)	(804,840,418)
Kachin National Development	(955,749,189)	(164,200,000)	-	-	(459,002,176)	(32,632,713)	-	(68,926,143)	(230,988,157)
Khin Zaw Aung & Brothers Gems & Jewellery	(921,133,884)	-	-	-	-	(839,062,432)	-	-	(82,071,452)
Kan Pwint Oo Gems & Jewellery	(914,183,255)	(895,831,236)	-	-	-	(7,997,721)	-	-	(10,354,298)
Kaung Myat Thukha	(835,234,335)	(804,290,000)	-	-	-	(21,000,213)	-	-	(9,944,122)
Ayar Jade Co; Ltd.	(614,287,456)	-	-	(5,033,352)	-	(79,213,637)	(260,956,292)	-	(269,084,175)
Silver Elephant Gems	(576,731,066)	-	-	-	-	(138,817,167)	(41,471,670)	-	(396,442,229)
Myat Yamon Gems Co;Ltd.	(440,938,846)	-	-	-	-	-	-	(224,798,436)	(216,140,410)
Pang Huke Duwa Co; Ltd.	(393,584,032)	(108,000,000)	-	(29,986,697)	-	(30,705,196)	(66,953,853)	-	(157,938,286)
Wai Aung Gabar Gems Co; Ltd.	(350,188,035)	-	-	(88,688,420)	-	(70,520,546)	-	(184,308,041)	(6,671,028)
Richest Gems Co;Ltd.	(343,192,907)	-	-	(71,223,104)	(7,685,992)	-	(68,764,600)	(160,747,409)	(34,771,802)
Other Companies	(2,093,993,471)	(297,609,999)	-	(6,344,284)	7,685,992	(194,591,618)	(186,895,077)	(486,778,282)	(929,460,203)
Total	(17,675,818,203)	(4,779,944,998)	(1,781,683,853)	(2,282,995,892)	(678,039,762)	(1,679,532,237)	(1,266,263,202)	(1,234,924,746)	(3,972,433,512)

(b) Tax not reported by Government Agency

This difference is related to taxes declared by gems and jade companies as a payment to Government Bodies. However, the Government Bodies didn't report these payments in their reporting templates. The differences are detailed by company by tax as below:

Company	Total	Emporium Fees / Sale Fees	Land rental fees	Commercial Tax	Income Tax (IT)	Sale Split - 40%	Other Taxes
Myanmar Win Gate Gems & Jewellery Mining	4,594,083,796	4,594,083,796	-	-	-	-	-
Myanma Seinn Lei Aung Gems	694,284,019	-	673,297,778	-	-	20,986,241	-
Shining Star Light Gems & Jewellery	525,588,845	-	-	427,777,800	-	34,957,999	62,853,046
Myat Yamon Gems Co;Ltd.	387,572,208	-	-	-	253,138,797	128,706,249	5,727,162
Linn Lett Win Yadanar Gems (*)	299,156,584	-	-	288,657,424	-	-	10,499,160
Lucky Star	269,419,609	-	-	-	269,419,609	-	-
Myo Nwe Gems & Jewellery	245,725,343	-	-	-	222,681,408	14,960,795	8,083,140
Other companies	986,080,707	-	-	95,450,542	-	159,966,002	730,664,163
Total	8,001,911,111	4,594,083,796	673,297,778	811,885,766	745,239,814	359,577,286	817,826,671

(c) Not material difference

These differences correspond to immaterial differences above i.e. falling below the materiality threshold of **MMK 5,000,000** as described in the Section 2.3 above.

5.3. Payments of other minerals companies

5.3.1. Cash flows reconciliation by company

The tables below show the differences between the payments reported by extractive companies and receipts reported by Government Agencies.

The tables include consolidated figures based on the reporting templates prepared by each extractive company and Government Agencies, adjustments made following our reconciliation work and the residual unreconciled differences:

Amounts in MM										
		Templa	ates originally lo	dged		Adjustments			Final amounts	
No.	Company	Extractive company (a)	Government (b)	Difference (c) =(a - b)	Extractive company (d)	Government €	Difference (f) = (d-e)	Extractive company (g) = (a+d)	Government (h) = (b+e)	Difference (i) = (g-h)
1	San Na DiCo. Ltd.	-	-	-	-	-	-	-	-	-
2	Myanmar CNMC Nickel Co; LTD	11,668,375,544	12,362,065,915	(693,690,371)	(275,761,198)	-	(275,761,198)	11,392,614,346	12,362,065,915	(969,451,569)
3	Ruby Dragon Mining Co., Ltd.	235,443,555	249,940,599	(14,497,045)	-	-	-	235,443,555	249,940,599	(14,497,045)
4	Thein Than Mining Co.,Ltd.	47,974,352	47,404,419	569,933	-	-	-	47,974,352	47,404,419	569,933
5	Shwe Sapar Mining Co.,Ltd.	1,959,738,403	2,009,343,303	(49,604,900)	-	-	-	1,959,738,403	2,009,343,303	(49,604,900)
6	Cornerstone Resources Myanmar Co.	1,261,982,476	1,233,901,945	28,080,531	-	-	-	1,261,982,476	1,233,901,945	28,080,531
7	Myanmar Golden High Land Mining Co.,Ltd.	12,164,682	12,389,055	(224,373)	-	-	-	12,164,682	12,389,055	(224,373)
8	Win Myint Mo Industries Co.,Ltd.	1,463,173,730	1,418,684,893	44,488,838	-	-	-	1,463,173,730	1,418,684,893	44,488,838
9	Ngwe Yi Pale Mining Co., Ltd	390,275,712	376,569,067	13,706,645	-	-	-	390,275,712	376,569,067	13,706,645
10	Shwe Taung Mining Co., Ltd.	470,750,095	723,845,751	(253,095,656)	-	-	-	470,750,095	723,845,751	(253,095,656)
11	Tha Byu Mining Co.,Ltd	393,429,332	435,220,001	(41,790,669)	-	-	-	393,429,332	435,220,001	(41,790,669)
12	Myanmar Golden Point Family Co.,Ltd	529,265,655	654,632,396	(125,366,741)	-	-	-	529,265,655	654,632,396	(125,366,741)
13	Myanmar Economic Corporation	6,357,120	7,870,776,085	(7,864,418,965)	-	(7,740,394,965)	7,740,394,965	6,357,120	130,381,120	(124,024,000)
14	Max Myanmar Co., Group.	464,082,958	491,354,090	(27,271,132)	-	-	-	464,082,958	491,354,090	(27,271,132)
15	Than Taw Myat	3,027,207,120	3,066,032,741	(38,825,621)	-	-	-	3,027,207,120	3,066,032,741	(38,825,621)
16	Myanmar Yang Tse Copper Ltd	1,549,573,763	700,358,189	849,215,573	-	-	-	1,549,573,763	700,358,189	849,215,573

		Templates originally lodged				Adjustments		Final amounts		
No.	Company	Extractive company (a)	Government (b)	Difference (c) =(a - b)	Extractive company (d)	Government €	Difference (f) = (d-e)	Extractive company (g) = (a+d)	Government (h) = (b+e)	Difference (i) = (g-h)
17	Swan Min Htet Mining Co;Ltd	1,500,000	8,765,896	(7,265,896)	-	-	-	1,500,000	8,765,896	(7,265,896)
18	Sea Sun Mining Production & Marketing Co.,Ltd	902,542,122	44,460,698	858,081,424	-	-	-	902,542,122	44,460,698	858,081,424
19	Eastern Mining Co.,Ltd	12,250,423	24,870,650	(12,620,227)	-	-	-	12,250,423	24,870,650	(12,620,227)
20	National Prosperity Gold Production Group Ltd.	2,305,453,811	842,135,526	1,463,318,285	(1,379,314,250)	-	(1,379,314,250)	926,139,561	842,135,526	84,004,035
21	Shwe Moe YanCo., Ltd.	1,222,535,534	48,375,471	1,174,160,063	-	-	-	1,222,535,534	48,375,471	1,174,160,063
22	Eternal Mining Co., Ltd	1,001,036,972	1,128,414,874	(127,377,902)	-	-	-	1,001,036,972	1,128,414,874	(127,377,902)
23	Geo Asia Industrial and Mining Co., Ltd.	253,255,315	243,290,347	9,964,968	-	-	-	253,255,315	243,290,347	9,964,968
24	Myanmar Pongpipat Co.,L td	243,445,442	229,842,061	13,603,381	-	-	-	243,445,442	229,842,061	13,603,381
25	Delco Co.,Ltd	176,389,671	-	176,389,671	-	-	-	176,389,671	-	176,389,671
26	Kayar Mine Production Co., Ltd	127,933,000	78,122,702	49,810,298	-	-	-	127,933,000	78,122,702	49,810,298
27	Ye Htut Kyaw Mining Co.,Ltd	26,333,552	11,788,541	14,545,011	-	-	-	26,333,552	11,788,541	14,545,011
28	A&A, Natural Resources Development Co,Lt d	21,181,518	74,287,778	(53,106,260)	-	-	-	21,181,518	74,287,778	(53,106,260)
	Total	29,773,651,855	34,386,872,994	(4,613,221,139)	(1,655,075,448)	(7,740,394,965)	6,085,319,517	28,118,576,407	26,646,478,029	1,472,098,379

Amounts in MMK

5.3.2. Cash flows reconciliation by revenue stream

The table below shows the total Payments reported by extractive companies and Government Agencies, taking into account all adjustments:

Templates originally lodged Adjustments **Final amounts** Extractive Extractive Extractive N° Description Government Difference Government Difference Government Difference company company company (c) = (a - b)(f) = (d-e) (h) = (b+e)(i) = (g-h)(b) € (a) (d) (g) = (a+d)Payments in cash 29,773,651,855 34,386,872,994 (4,613,221,139) (1,655,075,448)(7,740,394,965) 6,085,319,517 28,118,576,407 26,646,478,029 1,472,098,379 MoPF-IRD-Customs 1,079,283,161 9,522,477,080 14,334,767,832 (4,812,290,752) (1,848,821,052) (7,740,394,965) 5,891,573,913 7,673,656,028 6,594,372,867 Department Income Tax (IT) 1,141,724,007 4,565,551,767 (3,423,827,761) 20,332,000 (3,276,658,243) 3,296,990,243 1,162,056,007 1,288,893,524 (126, 837, 517)1 2 Commercial Tax 3,897,170,484 7,969,244,422 (4,072,073,938) (193,745,604) (4,463,736,722) 4,269,991,118 3,703,424,880 3.505.507.700 197.917.180 Commercial Tax on Imports 1,919,713,310 509,433,245 1,410,280,065 1,919,713,310 1,410,280,065 3 _ -509,433,245 4 Customs Duties 1,225,365,998 (587,070,860) 1,225,365,998 (587,070,860) 638,295,137 638,295,137 --Stamp Duties 5 2.954.480 2.954.480 2.954.480 2.954.480 Capital Gains Tax 6 ---7 Withholding Tax 267,544,214 65,172,400 202,371,814 (20, 332, 000)(20, 332, 000)247,212,214 65,172,400 182,039,814 -Other significant payments (> 8 1.655.075.448 1,655,075,448 (1,655,075,448)- (1,655,075,448) -50,000 USD) 193,745,604 MoM (ME 1-ME 2-ME 3) 20,052,105,162 (410, 856, 991)193,745,604 19,834,993,775 20,052,105,162 (217,111,387) 19,641,248,171 9 Royalties 8,547,261,419 9,898,891,538 (1,351,630,120) 193,745,604 193,745,604 8,741,007,023 9,898,891,538 (1,157,884,516) -10 Signature Bonus 515,000,000 279,759,500 235,240,500 515,000,000 279,759,500 235,240,500 _ -11 Production Split 7,121,882,647 7,452,943,653 (331,061,006) 7,121,882,647 7,452,943,653 (331,061,006) --12 Dead Rent Fees 1,386,054,796 1,269,550,476 116,504,320 1.269.550.476 116,504,320 1,386,054,796 13 Licence Fees 1.033.880.000 74.000 1.033.806.000 1.033.880.000 74.000 1.033.806.000 --14 Dividends 51.000.000 51,000,000 51,000,000 51.000.000 15 Land rental fees 32,793,800 153,278,300 (120, 484, 500)32,793,800 153.278.300 (120, 484, 500)--Environmental / Plantation 16 10,200,000 10,200,000 10,200,000 10,200,000 fees Other significant payments (> 17 943.175.510 997.607.695 (54, 432, 185)943.175.510 997.607.695 (54, 432, 185)-50,000 ŬSD) States/regions 609,926,604 609,926,604 609,926,604 609,926,604 -Contribution to the 18 State/region social 609,926,604 609,926,604 609,926,604 609,926,604 development fund 29,773,651,855 34,386,872,994 (4,613,221,139) (1,655,075,448) (7,740,394,965) Total 6,085,319,517 28,118,576,407 26,646,478,029 1,472,098,379

5.3.3. Unreconciled discrepancies

Following our adjustments (see Appendix 5), the total unreconciled discrepancies amounted to MMK 1,472,098,379 representing 5.52% of total payments reported by Government Bodies. This is the sum of positive differences of MMK 3,849,868,963 and negative differences amounting to MMK (2,377,770,584). These unreconciled differences are summarised in the table below:

Reasons for differences	Unreconciled difference
Tax not reported by the Govt Agency	4,265,618,475
Tax not reported by the extractive company	(3,047,608,316)
Missing extractive company detail per receipt number	288,268,800
Exchange rate difference	(41,390,669)
Not material difference < 5 Million Kyats	7,210,089
Total Differences	1,472,098,379

(a) Tax not reported by the extractive company

This difference is related to taxes declared by gems and jade companies as a payment to Government Bodies. However, the Government Bodies didn't report these payments in their reporting templates. The differences are detailed by company by tax as below:

								Атои	nts in MMK
Company	Total	License fees	Commercial Tax on Imports	Contribution to the State/region social development fund	e Income Tax (IT)	Commercial Tax	<u> </u>	Withholding Tax	Other Taxes
Shwe Moe YanCo., Ltd.	1,180,003,355	1,000,000,000	1	- 17,926,604		12,076,751	150,000,000	-	-
Myanmar Yang Tse Copper Ltd	892,868,684	-	892,868,684	1 -				-	-
Sea Sun Mining Production & Marketing Co.,Ltd	592,000,000	-		- 592,000,000) -			-	-
Myanmar CNMC Nickel Co; LTD	520,779,915	-	385,817,040) -				134,962,875	-
Shwe Taung Mining Co., Ltd.	277,321,295	-			231,781,899	45,539,396	; -	-	-
Delco Co.,Ltd	172,601,748	-			- 57,456,641		- 50,000,000	39,795,107	25,350,000
Max Myanmar Co., Group.	165,163,411	-				108,956,411	-	-	56,207,000
Kayar Mine Production Co., Ltd	85,290,000	-						-	85,290,000
National Prosperity Gold Production Group Ltd.	82,852,015	-	82,852,01	5 -				-	-
Other companies	296,738,053	33,224,000	45,791,95	1 -	- 37,663,675	48,017,731	-	-	132,040,695
Total	4,265,618,475	1,033,224,000	1,407,329,69	609,926,604	326,902,215	214,590,289	200,000,000	174,757,982	298,887,695

Amounts in MMK

(b) Taxes not reported by Government Agency

This difference is related to taxes declared by Government Bodies as a payment from gems and jade companies. However, the companies didn't report these payments in their reporting templates. The differences are detailed by company by tax as below:

Company	Total	Royalties	Customs Duties	Production Split	Income Tax (IT)	Land rental fees	Other Taxes
Myanmar CNMC Nickel Co; LTD	(1,492,317,348)	(1,062,643,286)	(33,723,042)	-	(395,951,020)	-	-
Shwe Taung Mining Co., Ltd.	(530,361,190)	(23,025,700)	-	(403,705,490)	-	(44,088,000)	(59,542,000)
Max Myanmar Co., Group.	(195,643,343)	-	(168,791,493)	-	-	(26,851,850)	-
Myanmar Golden Point Family Co.,Ltd	(136,786,400)	-	(124,786,400)	-	-	-	(12,000,000)
Eternal Mining Co., Ltd	(127,272,204)	(127,272,204)	-	-	-	-	-
Myanmar Economic Corporation	(124,786,400)	-	(124,786,400)	-	-	-	-
Other companies	(440,441,431)	-	(153,132,602)	(76,464,206)	(53,448,049)	(55,950,000)	(101,446,574)
Total	(3,047,608,316)	(1,212,941,190)	(605,219,937)	(480,169,696)	(449,399,069)	(126,889,850)	(172,988,574)

(c) Missing extractive company detail per receipt number

This difference corresponds to Taxes reported by "Myanmar CNMC Nickel Co" without payments receipt numbers. The differences by taxes are summarised below:

- Signature Bonus: MMK 76,500,000
- Production Split: MMK 147,268,800
- Dividends: MMK 51,000,000
- Land rental fees: MMK 13,500,000

(d) Exchange rate difference

These differences correspond to "Production Split" reported by "Tha Byu Mining Co., Ltd" for MMK 40,790,669 and Income Tax (IT) reported by "Ruby Dragon Mining Co., Ltd" for MMK 600,000

(e) Not-material difference

(f) These differences correspond to immaterial differences i.e. below the materiality threshold of MMK 5 million set for the reconciliation work as described in Section 2.3 above.

5.3.4. In Kind payment flows reconciliation

Following adjustments of in kind payments, final differences correspond to (374) ToZ of Gold, 17 MT of Tin, 1,887 MT of copper and 269,226 MT of limestone between production split reported by mining companies and ME (2).

The table below summarises the differences, by tax, between in-kind payments reported by extractive companies and receipts reported by Government Agencies:

		Templ	ates originally I	odged		Adjustments			Final amounts	
N°	Description	Extractive company	Government	Difference	Extractive company	Government	Difference	Extractive company	Government	Difference
		(a)	(b)	(c) =(a - b)	(d)	(e)	(f) = (d-e)	(g) = (a+d)	(h) = (b+e)	(i) = (g-h)
	Payments in kind									
	Gold in oz-T	8,751	9,125	(374)	0	0	0	8,751	9,125	(374)
1	Production Split (Government and SOEs share)	5,721	9,125	(3,404)	0	0	0	5,721	9,125	(3,404)
2	Royalties	3,030	0	3,030	0	0	0	3,030	0	3,030
	Tin in MT	341	323	17	0	0	0	341	323	17
1	Production Split (Government and SOEs share)	315	323	(9)	0	0	0	315	323	(9)
2	Royalties	26	0	26	0	0	0	26	0	26
	Copper in MT	1,887	1,887	0	0	0	0	1,887	1,887	0
1	Production Split (Government and SOEs share)	0	0	0	0	0	0	0	0	0
2	Royalties	1,887	1,887	0	0	0	0	1,887	1,887	0
	Limestone in MT	269,226	0	269,226	0	0	0	269,226	0	269,226
1	Production Split (Government and SOEs share)	244,064	0	244,064	0	0	0	244,064	0	244,064
2	Royalties	25,161	0	25,161	0	0	0	25,161	0	25,161

The table below summarises the differences, by company, between the payments in kind reported by extractive companies and receipts reported by Government Agencies:

		Templ	ates originally	odged		Adjustments		Final amounts			
N°	Description	Extractive company	Government	Difference	Extractive company	Government	Difference	Extractive company	Government	Difference	
		(a)	(b)	(c) =(a - b)	(d)	(e)	(f) = (d-e)	(g) = (a+d)	(h) = (b+e)	(i) = (g-h)	
	Payments in kind										
	Gold in oz-T	8,751	9,125	(374)	0	0	-	8,751	9,125	(374)	
2	Myanmar Golden Point Family Co.,Ltd	237	237	0	0	0	0	237	237	0	
3	Swan Min Htet Mining Co;Ltd	13	13	0	0	0	0	13	13	0	
4	Sea Sun Mining Production & Marketing Co.,Ltd	0	113	(113)	0	0	0	0	113	(113)	
5	National Prosperity Gold Production Group Ltd.	3,030	3,030	0	0	0	0	3,030	3,030	0	
6	Shwe Moe YanCo., Ltd.	2,302	2,302	0	0	0	0	2,302	2,302	0	
7	Eternal Mining Co., Ltd (*)	1,830	2,091	(261)	0	0	0	1,830	2,091	(261)	
8	Geo Asia Industrial and Mining Co., Ltd.	1,338	1,338	0	0	0	0	1,338	1,338	0	
	Tin in MT	341	323	17	0	0	0	341	323	17	
1	Eastern Mining Co.,Ltd	16	16	(0)	0	0	0	16	16	(0)	
2	Myanmar Pongpipat Co.,L td (*)	119	114	5	0	0	0	119	114	5	
3	Delco Co.,Ltd (*)	118	104	14	0	0	0	118	104	14	
4	Kayar Mine Production Co., Ltd	49	49	0	0	0	0	49	49	0	
5	Ye Htut Kyaw Mining Co.,Ltd	22	22	0	0	0	0	22	22	0	
7	A&A, Natural Resources Development Co,Lt d	16	18	(2)	0	0	0	16	18	(2)	
	Copper in MT	1,887	0	1,887	0	0	0	1,887	0	1,887	
1	Myanmar Yang Tse Copper Ltd (*)	1,887	1,887	0	0	0	0	1,887	1,887	0	
	Limestone in MT	269,226		269,226	0	0	0	269,226	0	269,226	
1	Than Taw Myat	269,226	0	269,226	0	0	0	269,226	0	269,226	

5.4. Paiments of Oil and Gas Transportations Companies:

5.4.1. Cash flows reconciliation by company

The tables below show the differences between the payments reported by Oil and Gas Transportation companies and receipts reported by Government Agencies.

The tables include consolidated figures based on the reporting templates prepared by each company and Government Agency, adjustments made following our reconciliation work and the residual, unreconciled differences:

								Amounts in MMK
N°	Company		Per Company		Per	Final difference		
N		Original	Adjust	Final	Original	Adjust	Final	Final difference
1	Andaman Transportation Limited (ATL)	6,318,290,891	-	6,318,290,891	2,073,475,688	-	2,073,475,688	4,244,815,203
2	Moattama Gas Transportation Company (MGTC)	218,067,038,571	(122,357,529)	217,944,681,042	218,768,014,257	-	218,768,014,257	(823,333,216)
3	Taninthayi Pipeline Company (TPC)	156,955,959,218	-	156,955,959,218	156,174,308,455	-	156,174,308,455	781,650,764
4	South-East Asia Gas Pipeline Co (SEAGP)	16,640,694,939	-	16,640,694,939	26,798,273,976	-	26,798,273,976	(10,157,579,037)
5	South East Asia Crude Oil Pipeline Co, Ltd (SEACOP)	-	-	-	-	-	-	-
	Total payments	397,981,983,619	(122,357,529)	397,859,626,090	403,814,072,376	-	403,814,072,376	(5,954,446,286)

5.4.2. Cash flows reconciliation by revenue stream

The table below shows total Payments reported by Oil and Gas Transportation companies and Government Agencies, taking into account all adjustments:

							,	
N10	Description of normant		Per company			Per Government		Final difference
N°	Description of payment	Initial	Adjust	Final	Initial	Adjust	Final	Final difference
	Payments in cash							
	MoPF-IRD-Customs Department	228,469,106,666	-	228,469,106,666	235,149,353,270	-	235,149,353,270	(6,680,246,605)
8	Income Tax (IT)	222,264,129,069	-	222,264,129,069	222,414,717,393	-	222,414,717,393	(150,588,324)
10	Stamp Duties	1,841,935,584	-	1,841,935,584	-	-	-	1,841,935,584
12	Withholding tax	4,363,042,013	-	4,363,042,013	12,725,314,940	-	12,725,314,940	(8,362,272,927)
14	Customs Duties on imports	-	-	-	9,320,937	-	9,320,937	(9,320,937)
	MOGE	169,512,876,953	(122,357,529)	169,390,519,424	168,664,719,106	-	168,664,719,106	725,800,319
21	Dividend	-	-	-	156,255,235,282	(156,255,235,282)	-	-
22	Training Fund	848,157,848	(122,357,529)	725,800,319	-	-	-	725,800,319
26	Land fees/Dead rent fee	2,064,154,751	1,223,575,290	3,287,730,040	12,409,483,824	(9,121,753,784)	3,287,730,040	-
27	Dividend/Profit Sharing on Oil & Gas transportation	156,255,235,282	-	156,255,235,282	-	156,255,235,282	156,255,235,282	-
29	Road right fee Oil & Gas transportation (Right of way)	9,121,753,784	-	9,121,753,784	-	9,121,753,784	9,121,753,784	-
30	Other material payments (> 50,000 USD)	1,223,575,290	(1,223,575,290)	-	-	-	-	-
	Total payments in cash	397,981,983,619	(122,357,529)	397,859,626,090	403,814,072,376	-	403,814,072,376	(5,954,446,286)

Amounts in MMK

5.4.3. Unreconciled discrepancies

Following our adjustments (see Appendix 5), the total unreconciled discrepancies amounted to MMK 5,954,446,286 representing (1.47%) of total payments reported by Government Bodies. This is the sum of positive differences of MMK 2,567,735,903 and negative differences amounting to MMK (8,522,182,189). These unreconciled differences are summarised in the table below:

	Amounts in MMK
Reasons for differences	Unreconciled difference
Tax not reported by the extractive company	(13,666,874,965)
Tax not reported by the Govt Agency	7,712,428,679
Total Differences	(5,954,446,286)

(a) Tax not reported by the extractive company

This difference is related to taxes declared by Government Agencies as a payment from companies. However, the companies didn't report these payments in their reporting templates. The differences are detailed by company by tax as below:

Company	Total	Withholding tax	Income Tax (IT)	Customs Duties on imports
South-East Asia Gas Pipeline Co (SEAGP)	(12,725,314,940)	(12,725,314,940)	-	-
Moattama Gas Transportation Company (MGTC)	(932,239,088)	-	(932,239,088)	-
Andaman Transportation Limited (ATL)	(9,320,937)	-	-	(9,320,937)
Total	(13,666,874,965)	(12,725,314,940)	(932,239,088)	(9,320,937)

(b) Tax not reported by the Government Agency

This difference is related to taxes declared by companies as a payment to Government Agencies. However, the Government Agencies didn't report these payments in their reporting templates. The differences are detailed by company by tax as below:

Company	Total	Withholding tax	Stamp Duties	Income Tax (IT)	Training Fund
Andaman Transportation Limited (ATL)	4,254,136,140	4,254,136,140	-	-	-
South-East Asia Gas Pipeline Co (SEAGP)	2,567,735,903	-	1,841,935,584	-	725,800,319
Taninthayi Pipeline Company (TPC)	781,650,764	-	-	781,650,764	-
Moattama Gas Transportation Company (MGTC)	108,905,872	108,905,872	-	-	-
Total	7,712,428,679	4,363,042,013	1,841,935,584	781,650,764	725,800,319

5.5. Transfers from SOEs to MoPF

Following MSG's decision, we reconciled the transfers made by SOE to MoPF and other Government Agencies such as DoM, IRD and Customs department.

Differences of MMK 17,249 million and MMK 2,550 million were raised between transfers declared by SOEs and revenues received by Government Agencies. Details by SOE are set out in the table below:

Figures in million MMK											
	SOE			Governement Agency			Final difference				
SOE	Transfers to MoPF and DoM	Other accounts - SOE own Accounts		Transfers to MoPF and DoM	Other accounts - SOE own Accounts		Transfers to MoPF and DoM	Other accounts - SOE own Accounts			
MOGE	710,517	788,881		710,517	788,881		-	0			
MGE	117,886	105,155		100,637	107,705		17,249	(2,550)(1)			
ME (1)	3,664	7,934		3,664			-				
ME (2)	11,938	23,882		11,938	24,483		-	0			
ME (3)	13,251	-7,333		13,251			-				
Total	857,256	918,519		840,007	921,069		17,249	(2,550)			

(1) This difference is due to the declaration by MOFPF of the balances of MGE "other accounts" used for the collection of the museum fees and incentive fees which have not been declared by MGE.

Individual tax templates by SOE showing the reconciliation are presented in Appendix 8 of this report.

5.6. Production and Exportation

5.6.1. Oil and Gas

(a) Oil and Gas Production

The table below shows the differences between the production reported by Oil and Gas companies and MOGE.

	OFFSHORE Production		bany	MOC	θE	Difference		
Block	Company	Fin	al	Fina	al	Volumes		
		Oil (Barrels)	Gas (MMscf)	Oil (Barrels)	Gas (MMscf)	Oil (Barrels)	Gas (MMscf)	
M5-M6	Total E&P Myanmar	-	277,722		- 273,697	-	4,025	
M12,M13,M14,	PC Myanmar (Hong Kong) Limited	2,003,419	95,664	2,003,419	9 102,669	-	(7,005)	
A1,A3	POSCO Daewoo Corporation	-	185,059		- 185,059	-	-	
M9	PTTEP International Limited	-	115,529		- 115,529	-	-	

	ONSHORE Production	Comp	bany	MOG	E	Difference		
		Volur	mes	Volum	es	Volumes		
Block	Company	Oil (Barrels)	0il (Barrels) Gas (Mscf) Oil (Barrels) Gas (Ms		Gas (Mscf)	Oil (Barrels)	Gas (MMscf)	
MOGE-1	GOLDPETROL JOINT OPERATING COMPANY INC. (GJOC INC.)	535,455	-	535,455	-	-		
IOR-2	GOLDPETROL JOINT OPERATING COMPANY INC. (GJOC INC.)	451,644	-	451,644	-	-	· -	
Mann Oil Field	MPRL E&P Pte Ltd. (Yangon Branch)	519,246	713,296	519,246	713,296	-	-	

(b) Oil and Gas Exportation

The table below shows the differences between the exports reported by Oil and Gas companies and MOGE.

0	FFSHORE Exportation		Company			MOGE		Difference			
Block	0	Volumes		Value	Volumes		nes Value		Volumes		
БІОСК	Company	Oil (Barrels)	Gas (MMscf)	USD	Oil (Barrels)	Gas (MMscf)	USD	Oil (Barrels)	Gas (MMscf)	USD	
M5-M6	Total E&P Myanmar	-	199,515	1,297,068,844		198,282	1,238,202,715	-	1,233	58,866,130	
M12,M13,M14,	PC Myanmar (Hong Kong) Limited	1,434,541	95,664	813,665,077	1,084,606	95,664	794,935,182	349,935	-	18,729,894	
A1,A3	POSCO Daewoo Corporation	-	163,807	1,164,993,714		163,807	1,164,993,714	-	-	-	
M9	PTTEP International Limited	-	84,031	638,360,893		84,031	638,360,893		-	-	

5.6.2. Gems and Jade

(a) Gems and Jade Production

The table below shows the differences between the production reported by Gems and Jade companies and MGE.

Production		Company		MGE		Difference	Э
Company		Volume	Unit	Volume	Unit	Volume	Unit
Great Genesis Gems Co.,Ltd	Gems		N/A		N/A	-	N/A
Great Genesis Genis Co.,Liu	Jade	200,105	KG	200,105	KG	-	KG
Sein Lom Taung Tan	Gems		N/A		N/A	-	N/A
	Jade	-	KG	1,281,213	KG	(1,281,213)	KG
WAI AUNG GABAR GEMS COMPANY LIMITED	Gems		N/A		N/A	-	N/A
	Jade	1,725,828	KG	1,725,828	KG	-	KG
AYAR JADE CO	Gems	-	N/A		N/A	-	N/A
	Jade	-	KG	497,948	KG	(497,948)	KG
SHWE PYI THAR Gems Trading & Facting	Gems		N/A		N/A	-	N/A
	Jade	48,719	KG	70,213	KG	(21,494)	KG
Kyaing International	Gems		N/A		N/A	-	N/A
	Jade	57,861	KG	79,629	KG	(21,768)	KG
Linn Lett Win Yadanar Gems	Gems		N/A		N/A	-	N/A
	Jade	1,984,879	KG	1,954,002	KG	30,877	KG
Richest Gems	Gems	-	N/A		N/A	-	N/A
The less dems	Jade	199,456	KG	199,456	KG	-	KG
Myat Yamon Gems	Gems		N/A		N/A	-	N/A
	Jade	280,089	KG	280,089	KG		KG
YADANAR TAUNG TANN	Gems	-	N/A		N/A	-	N/A
	Jade	-	KG	1,460,051	KG	(1,460,051)	KG
Khin Zaw Aung	Gems	-	N/A		N/A	-	N/A
	Jade	1,026,293	KG	1,017,222	KG	9,071	KG
YAR ZA Htar NE	Gems		N/A		N/A	-	N/A
	Jade	1,699,168	KG	1,699,168	KG	-	KG
Kachin National Development	Gems	-	N/A		N/A	-	N/A
	Jade		KG	135,959	KG	(135,959)	KG
Myanmar Imperial Jade	Gems	-	N/A		N/A	-	N/A
	Jade	24,230	KG	2,993,813	KG	(2,969,583)	KG
Myo Nwe Gems	Gems		N/A		N/A	-	N/A
	Jade	336,239	KG	336,339	KG	(100)	KG

Production	Company		MGE		Difference		
Company		Volume	Unit	Volume	Unit	Volume	Unit
Okining Okay Linkt Organ	Gems	-	N/A		N/A	-	N/A
Shining Star Light Gems	Jade	-	KG	193,385	KG	(193,385)	KG
Khun Pa Oh	Gems	-	CARAT	29,700	CARAT	(29,700)	CARAT
	Jade	-	KG	641,345	KG	(641,345)	KG
Kan Pwint Oo	Gems	-	N/A		N/A	-	N/A
	Jade	77,542	KG	77,542	KG	-	KG
Thi Raw Mani Gems	Gems	-	N/A		N/A	-	N/A
	Jade	455,074	KG	461,229	KG	(6,155)	KG
Myanma_Seinn_Lei_Aung_Gems_Co.	Gems	-	N/A		N/A	-	N/A
	Jade	364	KG	146,467	KG	(146,103)	KG
Nay La Pwint	Gems	-	CARAT	38,000	CARAT	(38,000)	CARAT
	Jade	194,105	KG	194,105	KG	-	KG
Khaing Lon Gems Co.,Ltd	Gems	-	N/A		N/A	-	N/A
	Jade	31,897	KG	31,897	KG	-	KG
Chaow Brothers	Gems		N/A		N/A	-	N/A
	Jade	116,425	KG	116,425	KG	-	KG
Kyei Lin	Gems	-	N/A		N/A	-	N/A
	Jade	825	KG	825	KG	-	KG
Jade Mountain Gems	Gems	-	N/A		N/A	-	N/A
	Jade	16,199	KG	22,027	KG	(5,828)	KG
Phyo Thiha Kyaw Gems	Gems		N/A		N/A	-	N/A
	Jade	20,717	KG	20,717	KG	-	KG
Silver Elephant	Gems	-	N/A		N/A	-	N/A
	Jade	-	KG	1,893,586	KG	(1,893,586)	KG
Yadanar Yaung Chi G&J	Gems	-	N/A		N/A	-	N/A
	Jade	-	KG	282,063	KG	(282,063)	KG
Si thu	Gems		N/A		N/A	-	N/A
	Jade	157,246	KG	237,565	KG	(80,319)	KG
Pank Huke Duwa	Gems	-	N/A		N/A	-	N/A
	Jade	-	KG	56,507	KG	(56,507)	KG
Kyei Sin Phyu Jade & Gems Co., Ltd	Gems	-	N/A		N/A	-	N/A
	Jade	-	KG	1,041	KG	(1,041)	KG
Sein Thurasan Company Limited	Gems	-	N/A		N/A	-	N/A
	Jade	12,840	KG	10,880	KG	1,960	KG
Lucky StarJade Group Company	Gems	-	N/A		N/A	-	N/A

Production	Production			MGE		Difference		
Company		Volume	Unit	Volume	Unit	Volume	Unit	
	Jade	-	KG	36,139	KG	(36,139)	KG	
San Taw Win	Gems	-	CARAT	18,500	CARAT	(18,500)	CARAT	
	Jade	4,960	KG	2,680	KG	2,280	KG	
Yadanar San Shwin -	Gems	-	N/A		N/A	-	N/A	
	Jade	11,860	KG	11,860	KG	-	KG	
Shwe Byain Phyu Gems Co.,Ltd	Gems	-	N/A	-	N/A	-	N/A	
onwe byaint nyu denis do.,Eta	Jade	-	KG	116,323	KG	(116,323)	KG	
Nilar Yoma Gems Co., Ltd	Gems	95,650	CARAT	95,650	CARAT	-	CARAT	
	Jade		KG		KG	-	KG	
Ayeyar Yadanar Gems & Jewellery Co.,Ltd	Gems		N/A		N/A	-	N/A	
	Jade	1,583,699	KG	2,104,679	KG	(520,980)	KG	
KAUNG MYAT THUKHA CO.,LTD	Gems		N/A		N/A	-	N/A	
	Jade	157,947	KG	157,947	KG	-	KG	
UNITY GEMS CO.LTD.	Gems		N/A		N/A	-	N/A	
	Jade	34,170	KG	34,170	KG	-	KG	
Thiha & Three Brothers Gems & Jewellery Company Limited.	Gems		N/A		N/A	-	N/A	
	Jade	3,000	KG	3,000	KG	-	KG	
EMERALD GARDEN COMPANY LIMITED	Gems		N/A		N/A	-	N/A	
	Jade	983,320	KG	983,320	KG	-	KG	
Shwe Gaung Gaung Gems Co.Ltd	Gems		N/A		N/A	-	N/A	
	Jade	1,160,640	KG	1,160,640	KG	-	KG	
Green light treasure	Gems		N/A		N/A	-	N/A	
	Jade	199,692	KG	65,097	KG	134,595	KG	
Green Comet Gems	Gems		N/A		N/A	-	N/A	
	Jade	-	KG	34,939	KG	(34,939)	KG	

(b) Gems and Jade Sales

The table below shows the differences between the sales reported by Gems and Jade companies and MGE.

			Per c	ompany			Per Gov	ernment			Final	difference	
Description of payment	Ī	Sales	in Euro	Sales	s in Kyat	Sales	in Euro	Sale	s in Kyat	Sales	in Euro	Sales	in Kyat
		Volume	Value €	Volume	Value kyat	Volume	Value €	Volume	Value kyat	Volume	Value €	Volume	Value kyat
Great Genesis Gems Co.,Ltd(Mahar Asa Phahtama co.,Itd)	Gems Jade		24,105,301		415,224,753	10,690	24,105,301	22,442	429,352,832	- (10,690)	-	- (22,442)	- (14,128,079)
Sein Lom Taung Tan	Gems Jade	40,091	21,513,663	145,410	1,018,711,552	43,106	21,564,564	149,490	1,022,443,751	- (3,015)	- (50,901)	- (4,080)	- (3,732,199)
WAI AUNG GABAR GEMS COMPANY LIMITED	Gems Jade	82,599	15,752,037	273,224	6,445,879,245	82,549	15,752,037	289,234	6,734,623,590	- 50	-	- (16,010)	- (288,744,345)
AYAR JADE CO	Gems Jade					50,746	18,946,980	106,452	654,410,994	- (50,746)	- (18,946,980)	- (106,452)	- (654,410,994)
SHWE PYI THAR Gems Trading & Facting	Gems Jade	3,849	17,081,064			3,849	17,081,064	-	-	-	-	-	-
KYAING INTERNATIONAL GEMS CO. LTD	Gems Jade	5,806	14,582,469	15,708	254,540,189	5,806	14,582,469	15,708	254,540,189	-	-	-	-
Linn Lett Win Yadanar Gems Compant Limited	Gems Jade	115,058	13,302,983	95,595	1,747,746,367	33,344	13,302,983	209,750	1,750,601,367	- 81,715	-	- (114,155)	(2,855,000)
Richest Gems	Gems Jade		13,770,754		236,592,592	10,098	13,770,754	42,442	269,862,838	- (10,098)	-	- (42,442)	- (33,270,246)
Myat Yamon Gems	Gems Jade	39,754	12,847,911	853,675	310,474,936	40,159	13,360,911	66,754	194,373,028	- (405)	- (513,000)	- 786,921	- 116,101,908
Khin Zaw Aung	Gems Jade	4,140	9,188,292	148,821	4,062,305,475	4,140	9,188,292	154,543	4,103,305,475	-	-	- (5,722)	- (41,000,000)
YAR ZA Htar NE	Gems Jade					24,493	11,431,582	167,565	2,050,391,424	- (24,493)	- (11,431,582)	- (167,565)(- 2,050,391,424)
Kachin National Development	Gems Jade	8,390	8,989,260			6,724	8,799,263	15,441	408,846,081	- 1,667	- 189,997	- (15,441)	- (408,846,081)
Myanmar Imperial Jade	Gems Jade	122,548	30,478,969	15,641	1,043,488,888	89,391	27,600,928	15,043	604,900,716	- 33,157	- 2,878,041	- 598	- 438,588,172
Myo Nwe Gems	Gems Jade	15,627	9,031,414	153,099	172,013,751	15,627	9,031,414	16,457	130,547,094	-	-	- 136,642	- 41,466,657
Khun Pa Oh	Gems	10	4,408							10	4,408	-	-

			Per c	ompany			Per Gov	ernment			Final	difference	
Description of payment		Sales i	in Euro	Sales	in Kyat	Sales	in Euro	Sale	s in Kyat	Sales	in Euro	Sales	in Kyat
		Volume	Value €	Volume	Value kyat	Volume	Value €	Volume	Value kyat	Volume	Value €	Volume	Value kyat
	Jade	49,255	4,688,806	3,918	64,904,136	33,050	7,695,136	4,088	130,768,896	16,205	(3,006,330)	(170)	(65,864,760)
Kan Pwint Oo Gems & Jewellery	Gems Jade		156,312			2,571	156,312	10,707	244,806,488	- (2,571)	-	- (10,707)	- (244,806,488)
Thi Raw Mani Gems	Gems Jade	30,499	3,046,719	23,606	515,700,482	21,254	2,898,771	24,883	515,700,482	- 9,245	- 147,948	- (1,277)	-
Myanma_Seinn_Lei_Aung_Gems_C	o Gems Jade	364	2,886,075			112	2,725,834	585	64,802,898	- 252	- 160,241	- (585)	- (64,802,898)
Nay La Pwint	Gems Jade	24,784	2,500,470	29,505	74,589,693	24,784	2,500,470	37,885	92,563,992	-	-	- (8,380)	- (17,974,299)
Myanmar Win Gate	Gems Jade	7,772	1,432,622			5,411	2,490,812			- 2,361	- (1,058,190)	-	-
Chaow Brothers	Gems Jade	24,094	2,367,247	5,907	395,343,564	24,094	2,367,247	5,907	395,343,564	-	-	-	-
Kyei Lin	Gems Jade	851	18,407			851	18,407	666	16,842,998	-	-	- (666)	- (16,842,998)
Jade Mountain Gems	Gems Jade	66,855	8,813,653	762,769	245,764,906	66,855	8,813,653	98,375	175,764,906	-	-	- 664,394	- 70,000,000
Phyo Thiha Kyaw Gems Company	Gems Jade	18,957	7,174,683	264,004	118,888,888	18,957	7,174,683			-	-	- 264,004	- 118,888,888
Silver Elephant	Gems Jade	18,495	6,299,514			13,433	5,227,249	9,080	151,607,668	- 5,062	- 1,072,265	- (9,080)	- (151,607,668)
Yadanar Yaung Chi G&J	Gems Jade					3,518	16,593,666	9,135	3,306,616,425	- (3,518)	- (16,593,666)	- (9,135) (- 3,306,616,425)
Si thu	Gems Jade	101,904	5,053,826			101,904	5,053,826			-	-	-	-
Pank Huke Duwa	Gems Jade					39,063	5,715,026	11,478	178,087,417	- (39,063)	- (5,715,026)	- (11,478)	- (178,087,417)
Sein_Thurasan_Company_Limited	Gems Jade	1,190	4,393,031			1,190	4,384,696			-	- 8,335	-	-
Lucky StarJade Group Company	Gems Jade					5,990	11,779,995	13,179	286,540,660	(5,990)	- (11,779,995)	- (13,179)	- (286,540,660)
San Taw Win	Gems									-	-	-	-

			Per c	ompany			Per Gov	ernment			Final	difference	
Description of payment		Sales	in Euro	Sales	in Kyat	Sales	in Euro	Sales	s in Kyat	Sales	in Euro	Sales	in Kyat
		Volume	Value €	Volume	Value kyat	Volume	Value €	Volume	Value kyat	Volume	Value €	Volume	Value kyat
	Jade	481	3,459,091	2,347	54,497,409	481	3,459,091	2,347	54,497,409	-	-	-	-
Yadanar San Shwin	Gems Jade	510	49,199	6,626	14,023,787	510	49,199	6,626	14,023,787	-	-	-	-
Golden Wallet Jewellery	Gems Jade					795	220,999	9,718	119,868,453	- (795)	- (220,999)	- (9,718)	- (119,868,453)
Shwe Byain Phyu	Gems Jade					16,839	698,604	19,311	56,227,845	- (16,839)	- (698,604)	- (19,311)	- (56,227,845)
Nilar Yoma Gems Co	Gems Jade	155,850 -	213,998 -			155,850	213,998			-	-	-	-
AYAR YADANAR	Gems Jade	5,714	565,012	8,226	2,163,553,297	3,404	476,914	6,852	2,007,453,300	- 2,310	- 88,098	- 1,374	- 156,099,997
KAUNG MYAT THUKHA CO.,LTD (KMTK)	Gems Jade	5,044	1,890,009			13,104	1,958,375	19,952	152,933,333	- (8,060)	- (68,366)	- (19,952)	- (152,933,333)
Unity Gems Co	Gems Jade	8,313	4,070,741	7,311	45,066,776	8,313	4,070,741	7,311	45,066,776	-	-	-	-
THIHA & THREE BROTHERS GEMS & JEWELLY CO	Gems Jade	13,117	1,966,118		6,001,899	13,116	1,966,118	9,630	13,237,898	- 1	-	- (9,630)	- (7,235,999)
Emerald_Garden_Co.Ltd	Gems Jade	704	698,853	37,000	351,775,312	704	698,853	37,000	351,775,312	-	-	-	-
Shwe Gaung Gaung Gems Co.Ltd	Gems Jade	54,186	1,023,859	1,831,532	670,912,476	36,128	984,205	121,419	170,912,476	- 18,058	- 39,654	- 1,710,113	- 500,000,000
GreenLightTreasureCo	Gems Jade	2,683	305,008			2,670	305,008			- 13	-	-	-
Xie_Family_CoLtd	Gems Jade	10,875	210,318	31,925	105,200,021	10,875	210,318	37,885	121,350,021	-	-	- (5,960)	- (16,150,000)
Eigthy Thousand	Gems Jade							6,682	573,079,996	-	-	- (6,682)	- (573,079,996)
Htoo International Industry Group Company Limited	Gems Jade					402	580,844	3,000	5,000,000	- (402)	- (580,844)	- (3,000)	- (5,000,000)
Tun Tauk Sa Gems Company	Gems Jade		672,605		168,724,882	2,764	741,973	20,475	195,992,472	(2,764)	- (69,368)	- (20,475)	- (27,267,590)

5.6.3. Other Minerals

(a) Other Minerals Production

The table below shows the differences between the production reported by the other minerals companies and MONREC:

	Type of mineral —	Compan	у	MONREC		
Company	produced	Volume	Unit	Volume	Unit	Difference
San Na DiCo. Ltd.	Iron Ore			248	MT	(248)
Myanmar CNMC Nickel Co; LTD (*)	Ferro Nickel	23,418	MT	65,465	MT	(42,048)
	Gypsum	3,000	MT	3,000	MT	-
Ruby Dragon Mining Co., Ltd.	Gold	278	ToZ			278
	Antimony	2,968	MT	2,905	MT	63
Shwe Sapar Mining Co.,Ltd.	Lead Ore	20,000	MT			20,000
Cornerstone Resources Myanmar Co.	Zinc	27,389	MT	28,500	MT	(1,111)
Comersione Resources Myanmar Co.	Zinc	5,402	MT			5,402
Win Myint Mo Industries Co.,Ltd. (*)	Lead	1,819	MT	1,819	MT	-
·····	Zinc	758	MT	758	MT	-
	Coal			47,234	MT	(47,234)
Ngwe Yi Pale Mining Co., Ltd (*)	Line stone			359,979	MT	(359,979)
	Gypsum			6,933	MT	(6,933)
	Bauxite			2,413	MT	(2,413)
Tha Byu Mining Co.,Ltd (*)	Antimoni Ore			1,118	MT	(1,118)
J J - , ()	Concentrate			535	MT	(535)
Max Myanmar Co., Group. (*)	Coal			32,689	MT	(32,689)
, , , , , , , , , , , , , , , , , , ,	Line stone			7,209	MT	(7,209)
Than Taw Myat	Limestone	838,709	MT	1,017,295	MT	(178,586)
Myanmar Yang Tse Copper Ltd (*)	Cathode Copper	47,164	MT	43,908	MT	3,256
Sea Sun Mining Production & Marketing Co.,Ltd	Cathode Copper			1,500	MT	(1,500)
Eastern Mining Co.,Ltd	Tin & Tungsten	33	MT			33
Shwe Moe YanCo., Ltd.	Gold	1,426	ToZ			
	Lead			320	MT	1,106
Geo Asia Industrial and Mining Co., Ltd.				7,600	MT	(7,600)
Delco Co.,Ltd (*)	Tin & Tungsten	360	MT			360

	Type of mineral —	Compa	ny	MONR	EC	
Company	produced	Volume	Unit	Volume	Unit	Difference
Kayar Mine Production Co., Ltd	Tin,Tungsten, Scheelite Mixed	160	MT			160
Ye Htut Kyaw Mining Co.,Ltd	Tin & Tungsten	73	MT			73
A&A, Natural Resources Development Co,Lt d	Tin,Tungsten, Scheelite Mixed	23	MT			23

(b) Other Minerals Exports

The table below shows the differences between the exportation reported by the other minerals companies and MONREC:

Company	Type of mineral produced	Volume	Unit	Value	Currency	Volume	Unit	Value	Currency	Diff Volume	Diff Value
Myanmar CNMC Nickel Co; LTD	Nickel	9,212	MT	84,601,761	USD	33,744	MT	2,044,969	USD	(24,532)	82,556,792
Ruby Dragon Mining Co., Ltd.	Antimony	100	MT	486,900	US\$	100	MT	214,300	US\$	-	272,600
Thein Than Mining Co.,Ltd.	Lead Ore Anitimony Ore					2,136 10	MT MT	110,316 2,200	US\$ US\$	(2,136) (10)	(110,316) (2,200)
Shwe Sapar Mining Co.,Ltd.	Lead	12,397	MT	2,938,089	US\$	20,000	MT	4,740,000	US\$	(7,603)	(1,801,911)
Win Myint Mo Industries Co.,Ltd.	Lead	489	MT	350,164	US\$					489	350,164
win wyint wo industries Co.,Ltd.	Zinc	224	MT	87,959	US\$					224	87,959
Tha Byu Mining Co.,Ltd	Antimony	800	MT	920,000	US\$	800	MT	1,088,000	US\$	-	(168,000)
Myanmar Yang Tse Copper Ltd	Cathode Copper	43,908	MT	242,763,893	US\$	43,908	MT	242,764,000	US\$	0	(107)
Shwe Moe YanCo., Ltd.	Lead					750	MT	51,750	US\$	(750)	(51,750)
Delco Co.,Ltd	Tin & Tungsten	242	MT	1,716,557	US\$					242	1,716,557
A&A, Natural Resources Development Co,Lt d	Tin Concentrâtes	7	MT	42,335	US\$					7	42,335

5.7. Reconciliation between EITI data and other sources of information

5.7.1. SOEs revenues

The reconciliation between the total revenues collected by each SOE based on their reporting templates compared to the total revenues of each SOE according to their respective annual statements of revenues and expenditure 2015-2016 indicated the following discrepancies:

				In million MMK
	SOE	Revenues collected by SOEs (EITI)	Total revenues SOEs	Difference
MOGE		2,260,598	1,991,036	269,562
MGE		362,041	207,554	154,487
ME 1		10,813	11,684	(871)
ME 2		30,076	33,196	(3,121)
ME 3		6,944	7,767	(823)
MPE		18,161	22,979	(4,818)
	Total	2,688,634	2,274,217	414,417

As shown in the table above, the total revenues collected by the Oil and Gas, Gems and Jade and Other Minerals sectors according to the EITI reporting templates exceeds the total revenues according of the annual statements of revenues and expenditures.

Regarding the Pearl sector the total revenues according to the annual statements of revenues and expenditures exceeds the total revenues according to the EITI reporting templates.

Hence, it appears that there are material discrepancies between the various information sources published and a need for greater detail and consistency of definition and presentation. These differences shall be analysed and reconciled in order to identify their causes and resolve them.

5.7.2. Gems and Jade production

The total production of Gems and Jade according to the data provided by MOGE when reconciled with the production data in the Gemstone Sector Review published in July 2016 showed the following discrepancies:

Production	EITI data 2015-2016		Gemstone Sector Review data ¹ April-Sep 2015		Difference	
	Volume	Unit	Volume	Unit	Volume	Unit
Gems	13,483,382	Carat	8,884,941	Carat	4,598,441	Carat
Genis	23,572	Kg	-	Kg	23,572	Kg
Jade	36,059	Ton	15,661	Ton	20,398	Ton

As shown in the table above, the production reported by MGE exceeds by 4,598,441 Carat and 23,572 Kg the volume of the production of Gems according to the Gemstone Sector Review . Moreover, the production reported by MGE exceeds by 20,398 tons the volume of the production of Jade according to the Gemstone Sector Review

Hence, it appears that there are material discrepancies between the various information sources published and a need for greater detail and consistency of definition and presentation. These material differences emphasize a risk regarding the accuracy of the reported data. These differences shall be analysed and reconciled in order to identify their causes and resolve them.

¹ Source: Gemstone Sector Review – Emma Irwin – July 2016 Moore Stephens LLP

5.7.3. Gems and Jade production and exports data

According to MGE, the volume of production and Emporium sales of Gems and Jade in FY 2015-2016 is as follows:

	Gems (Carat)	Gems (kg)	Jade (Ton)
Production	13,483,382	23,572	36,059
Emporium Sales	1,283,564	270.48	2,184

As shown in the table above, there is an inconsistency between the volume of production and the volume in Emporium sales as the production seems to be much more than the Gems and Jade sold in the Emporium. We noted the same inconsistency when comparing the value of production and the amount of Emporium sale as declared by MGE:

	Gems (in million MMK)	Gems (in million USD)	Jade (in million MMK)	Jade (in million USD)
Production (EITI data)	1,330	1.09	85,023	69.49
Emporium Sales (EITI data)	8,929	7.30	835,131	682.53

According to the above, the Emporium sales of Gems and Jade amount to USD 752.02 million in FY 2015-2016. However, the value of Gems and Jade exports according to CSO amount to USD 586.3 million in FY 2015-2016. We understand that all the Gems and Jade produced in Myanmar is sold in the emporium.

Hence, it appears that there are material discrepancies between the various information sources published and a need for greater detail and consistency of definition and presentation. These material differences emphasise a risk regarding the accuracy of the reported data. These differences shall be analysed and reconciled in order to identify their causes and resolve them.

5.7.4. Oil and Gas and Other Minerals exports

The reconciliation of Oil and Gas and Other Minerals exports according to the data provided by MOGE and the mining SOEs with the exports according to CSO for the FY 2015-2016 raised the following discrepancies:

			In million USD
	Exports (EITI)	Exports (CSO)	Difference
Oil & Gas	3,836.49	4,343.27	(506.78)
Other minerals	10.56	374.42	(363.86)
Total	3,847	4,718	(871)

Hence, it appears that there are material discrepancies between the various information sources published and a need for greater detail and consistency of definition and presentation. These material differences emphasise a risk regarding the accuracy of the reported data. These differences shall be analysed and reconciled in order to identify their causes and resolve them.

5.8. Field visit verification

As agreed by the MSG, we conducted a field visit for 3 companies operating in the Gems and Jade sector as follows:

Company	Location	Map Ref	Area
111 Co. Ltd	Kachin State, Phar Kant Township, Saiya , War Kyae'	92- C/6(C.964773)	JV with MGE, 7 Plots- 108 Acres
Great Genesis Gems	Kachin State, Phar Kant Township, War Kye Hmaw , War Kyae'	92- C/6(C.951776)	JV with MGE , 4 Plots- 72 Acres
Myanmar Win Gate	Kachin State, Phar Kant Township	N/C	N/C

The field visit was carried out between 7 and 10 December 2017 in Phar Kant Township in Kachin State. We visited also MGE regional office in Phar Kant Township. The overall objective is to validate data such production data, social payments and tax payments from the selected companies.

In carrying out the field visit, we performed the following procedures:

- trace the tax payments reported in the companies' EITI reporting templates to the related tax payments receipts;
- obtain the minutes of production evaluation committees and trace them to volume and value of production reported by the selected companies in their respective EITI reporting templates. These minutes were also reconciled with the royalties on production reported by companies in their respective EITI reporting templates;
- obtain the financial statements of the companies and check their consistence with the EITI reporting templates;
- obtain the list of social payments made by the companies and check their existence and accuracy on the ground; and
- obtain the production records from the field and trace them to the volume of production reported by the selected companies in their respective reporting templates.

The results of the field visit can be summarized as follows:

- the check of the reported tax payments and production data with the related payments receipts and minutes of the valuation committees revealed many discrepancies mainly due to errors in the reporting and misunderstanding of the reporting instructions. After our meeting with the companies' representatives (111 Co. Ltd and Great Genesis Gems) and discussion of these discrepancies, the companies corrected theses errors and submitted revised reporting templates with the correct figures;
- a list of social payments was communicated by 2 companies (Great Genesis Gems and Myanmar Win Gate) during the field visit. We have been able to check the existence of some social payments on the ground. However, we note that none of the selected companies has reported these SCR payments in their EITI reporting templates; and
- the production records obtained from all the companies were hand written and did not mention the date. Therefore, it we were not able possible to trace the volume of production in these records with the EITI reporting templates.

6. OTHER INFORMATION

6.1. Production and exports/Sold declared by SOEs

SOEs were asked to report production for the Fiscal Year 2015-2016. The production reported, is shown in Appendix 6. For Oil & Gas, the estimate of the production value was calculated based on the average price of Oil and Gas exports as declared by MOGE for the Condensate and Gas and based on the Average Price of the Brent in 2015¹ for the Oil.

Aggregated figures as declared by SOE's are detailed in the table below:

	Production (In million MMK)	Export/Sold (In million MMK)
Oil & Gas	6,004,441	4,694,237
Gems & Jade	86,353	844,060
Other minerals	417,175	12,923
Extractive Sector	6,507,969	5,551,220

7,000,000 6,000,000 Production Export/Sold 5,000,000 MMK 4,000,000 Millio 3,000,000 2,000,000 1,000,000 0 Extractive Sector Oil & Gas Gems & Jade Other minerals

The chart below compares the production to exports in terms of value by sub-sector.

6.2. Government receipts from companies not selected in the reconciliation scope

According to MSG's decisions, SOEs were required to disclose aggregated revenues received from extractive companies not selected in the reconciliation scope. Unilateral revenues received by Government Agencies amounted to MMK 520,150,151,610 and are summarised as follows:

Revenues	Amount in MMK
ME (1)	7,085,155,329
Signature Bonus	5,570,700,000
Production Split	1,131,064,214
Other significant payments (> 50,000 USD)	383,391,115
ME (2)	1,527,843,000
Signature bonus/Application fees	825,000,000
Other significant payments (> 50,000 USD)	702,843,000
ME (3)	3,172,752,108

¹ Aveage Price of the Brent in 2015 is USD 52.36 Moore Stephens LLP

EITI Myanmar

Revenues	Amount in MMK
Signature Bonus	233,500,000
Production Split	2,939,252,108
DoM	2,992,548,505
Royalties	713,580,925
Signature Bonus	20,926,009
Dead Rent Fees	2,256,652,471
Licence Fees	1,389,100
Forest Department	749,633,230
Land rental fees	749,633,230
Custom Department	8,025,002,211
Customs Duties	8,025,002,211
IRD	16,918,793,740
Commercial Tax	9,320,793,974
Income Tax	7,501,600,349
Withholding Tax	96,399,417
Capital Gain Tax	0
Sub-total (Other minerals)	40,471,728,123
MGE	151,984,717,770
Royalties on production - 20%	7,627,853,015
Sale Split - 40%	122,565,309
Royalties on Sales- 7%	1,593,381,858
Service Fees - 3%, 1%	682,734,625
Permit fees	89,494,475,808
Incentive fees 1%, 2%	213,344,561
Other significant payments (> 50,000 USD)	2,637,093,845
Emporium Fees / Sale Fees	2,987,472,820
Sale Split - 25%	5,272,471,367
Commercial Tax	41,353,324,562
Custom Department	2,985,923,707
Customs Duties	2,985,923,707
IRD	324,666,061,010
Commercial Tax	244,080,055,733
Royalty	76,123,095,911
Income Tax	4,377,920,086
Withholding Tax	51,281,036
Capital Gain Tax	33,708,244
Sub-total (Gems& Jade)	479,636,702,487
Pearl	41,721,000
Signature Bonus/ Application Fees	40,000,000
Licence/application Fees	1,721,000
Total unilateral disclosure	520,150,151,610

6.3. Oil & gas transportation volume and tariff

The volume transported by each Oil & Gas transportation company and the average tariff applied in the FY 2015-2016 are as follows:

Company	Volume transported	Unit	Average Tariff rates (USD/MMBTU)	Amount received in cash	Currency
MGTC	200,645	MMSCF	3.4885	71,868.29	million MMK
TPC	101,219	MMSCF	3.2366	72,955.74	million MMK
ATL	84,031	MMSCF	3.3723	No payment in 2015- 2016 - Loan repayment period	-
SEAGP	182,847	MMSCF	2.8658	4,065,905.70	EUR

The breakdown by month and by company of the volumes transported is presented in Appendix 13 of the report.

6.4. Revenues from the sale of the State's production share

Reporting entities were requested to report contributions in kind made to or received by Government or State-Owned Entities. An in-kind flow is where the Government receives minerals, crude oil or natural gas instead of cash, and monetises the physical commodity in some way. SOEs were also requested to report quantities and revenues received from the sale of the State's production share.

In kind flows

In kind flow as reported by SOE detailed by commodity for the fiscal period 2015/16 are set out in the table below:

SOE	Commodity	Quantity	Unit
MGE	Jade	4,903.00	Kg
	Tin	172.29	MT
	Tungsten	3.64	MT
ME (2)	Tin/Tungsten Mixed	126.94	MT
	Tin/Tungsten /ScheeliteMixed	79.79	MT
	Gold (*)	14,595.98	ТоZ
	Condensate (State share)	334,945.72	Barrel
MOGE	Natural Gas I (State share)	83,701.95	MMscf
offshore blocks	Condensate (royalties)	181,949.43	Barrel
	Natural Gas I (royalties)	55,721.98	MMscf
	Crude oil (State share)	160,918.95	Barrel
	Crude oil (royalties)	58,515.98	Barrel
MOGE	Crude oil (Baseline payment)	566,843.55	Barrel
onshore blocks	Crude oil (Risk compensation)	354,341.66	Barrel
	Natural Gas (Baseline payment)	619.00	MMscf
	Natural Gas (Risk compensation)	95.00	MMscf
MPE	Pearl	171,759.73	Momme
	Shell	137.37	Ton

(*) The Gold in-kind debts of the Other Minerals companies due to ME2 amount to 17,379.71 Tical (33,104.21 ToZ) as at 31 March 2016. The breakdown by company is presented in the

Appendix 22 of the report.

Revenues from sales

MOGE

According to MOGE reporting templates, the revenues collected from the Sale of the State's Share of production in offshore blocks amount to MMK 1,133,624 million which represents 52% of the total Oil and Gas revenues in FY 2015-2016. Moreover, the revenues collected from the royalties amount to MMK 425,593 million which represents 19% of the total Oil and Gas revenues in FY 2015-2016.

We understand that according to the PSCs, the State share on production is calculated in volume on the basis of the range of volume produced. The Joint Ventures partners sell all gas revenues in accordance with a long-term gas sales contracts and the revenues received are thereafter allocated on cash basis to MOGE and the partners in accordance to the PSCs provisions.

Furthermore, the revenues collected from the Sale of the State's Share of production in offshore blocks in 2015-2016 are as follows:

Blocks	Volume	Unit	Amount (in USD)	Amount (in million MMK)
Goldpetrol - Yenangyaung	52,937	Barrels	2,350,192	2,876
Goldpetrol - Chauk	107,982	Barrels	4,842,044	5,925
MPRL - Oil	141.983.89	Barrels	5,874,836	7,188
MPRL - Gas	41	MMscf	66,396	81
Total			13,133,468	16,070

MOGE did not provide the information required by the EITI standard with regards to Sale of the State share of production (individual buying company, unit price, volume sold, country/market destination).

MGE

According to MGE reporting templates, the revenues collected from the Sale of the MGE's Share in Joint Ventures (Sale Split) amount to MMK 74,919 million which represents 19.5% of the total Gems and Jade revenues in FY 2015-2016.

According to the official letter received from MGE, the revenues collected in-kind by MGE as presented in the table above are maintained in the museum and not sold. Therefore, no revenues from the sale of this jade are received by MGE in 2015-2016. According to the same official letter the value of these in-kind revenues amount to MMK 1,558.62 million in 2015-2016.

<u>ME 2</u>

Sales of State's share of production operated by ME (2) amounted to MMK 28,315.4 and is detailed, by Commodity below:

Minerals	Qty	Unit	Amount (in million MMK)
Gold	20,356	ToZ	28,259.6
Refined Tin	3	MT	55.8
Total			28,315.4

The detail of these sales by individual buying entity is as follows:

No.	Buyers	Date	Payment Voucher	Type of Product	Amount (Kyattha or Toz)	Unit	Value (in million MMK)
1	Ministry of Home Affairs	24.4.2015	14/25	Refined Gold	7	680,000	4.90
2	Shwedagone Pagoda Trustee	9.4.2015	1	Refined Gold	5,000	678,000	3,390.00
3	Central Bank	22.5.2015	78	Refined Gold	7,657	738,000	5,651.15
4	Central Bank	18.11.2015	234	Refined Gold	12,263	773,000	9,027.68
5	Religious Development Trustee	23.12.2015	286	Refined Gold	94	746,000	70.12
6	Central Bank	22.1.2016	319	Refined Gold	7,662	753,000	5,494.82
7	Ministry of Home Affairs	11.3.2016	401	Refined Gold	495	795,000	374.41
8	Shwedagone Pagoda Trustee	8.3.2016	3	Refined Gold	5,000	785,000	3,925.00
9	Ministry of Home Affairs	24.3.2016	409	Refined Gold	429	787,000	321.55
	Total						28,259.64

Gold

Refined Tin

No.	Buyers	Date	Payment Voucher	Type of Minerals	Amount (Ton)	Price (million MMK)
1	Navy, KaKa (Navy)	4.6.2015	54	Pyro Refined Tin	0.99	16.66
2	Electricity and Engineering Director Office	28.7.2015	113	Pyro Refined Tin	2.34	39.17
	Total				3.33	55.84

ME 1 and ME 3

ME1 and ME3 did not receive payments in kind. Thus, there are no revenues received under this category.

6.5. Transfers from SOEs to Government Agencies

The total revenues collected by oil, gas and mining SOE's for the fiscal year 2015/2016 amounted MMK 2,688,634 million, of which MMK 847,128 million was transferred to MOPF (IRD, Customs and Treasury Department), MMK 343,072 million to OGDP (formely EPD), MMK 4,343 million to Central Committee and MMK 20,643 to DoM. These transfers include payments made by SOEs under CT, IT, State contribution and Royalties levied in kind. The receipts and transfers made by SOEs are summarised as follows:

							Figures in i	million MMK
	Amount	Transfer fr	rom SOE to	Gov Agencie 2015/16	s during f	the fiscal year	Transfers	
SOE	received by SOE	IRD- Customs	OGPD (formely EPD) ¹	Central Committee	DoM	State contributions	to SOE other accounts	Total
MOGE	2,260,598	493,163	343,072	-	-	217,354	788,881	1,842,470
MGE	362,041	53,803	-	4,343	17,249	46,833	105,155	227,383
ME 1	10,813	2,035	-	-	-	1,628	7,934	11,597
ME 2	30,076	4,948	-	-	3,394	3,596	23,882	35,820
ME 3	6,944	7,359	-	-	-	5,891	13,267	26,517
MPE	18,161	5,949	-	-	-	4,569	14,472	24,990
Total	2,688,634	567,257	343,072	4,343	20,643	279,871	953,591	2,168,777

6.6. Social Expenditures and Infrastructure Provisions

Eiguros in million MMK

¹ These transfers include the royalties, production and signature bonuses as reported by OGDP Moore Stephens LLP

Companies were requested to disclose social expenditure incurred and infrastructure provisions. Amounts reported are shown in the table below. These amounts were declared unilaterally by the companies and were not included in the reconciliation flows.

No.	Company	Mandatory Corporate Social Responsibility	Voluntary Corporate Social Responsibility	Total (In MMK)
Oil and G		-	6,605,861,484	6,605,861,484
1	Petronas Carigali Hong Kong Ltd	-	513,979,086	513,979,086
2	Daewoo International Corporation	-	1,062,698,203	1,062,698,203
3	Goldpetrol Co Ltd	-	137,670,925	137,670,925
4	MPRL E&P Pte Ltd	-	458,243,910	458,243,910
5	PTTEP International Ltd.	-	549,463,614	549,463,614
6	ONGC Videsh Ltd	-	10,000,000	10,000,000
7	Unocal Myanmar Offshore Co., Ltd	-	3,002,615,830	3,002,615,830
8	PTTEP South Asia Ltd	-	111,572,936	111,572,936
9	Eni Myanmar BV	-	61,292,557	61,292,557
10	Central Asia Oil and Gas Pte. Ltd	-	91,134,677	91,134,677
11	Ophir Myanmar Ltd	-	169,326,914	169,326,914
12	Barlanga Myanmar Pte. Ltd.	-	1,835,363	1,835,363
13	Woodside Energy Pte. Ltd.	-	436,027,468	436,027,468
Oil and G	Bas transportation	-	4,792,665,159	4,792,665,159
1	Moattama Gas Transportation Company	-	4,639,831,513	4,639,831,513
2	South-East Asia Gas Pipeline Co (SEAGP)	-	152,833,646	152,833,646
Gems an	d Jade	-	71,864,000	71,864,000
1	Kachin National Development	-	65,289,000	65,289,000
2	Khun Pa-Oh Gems & Jewellery	-	6,575,000	6,575,000
Other Mi	nerals	334,355,000	2,814,778,549	3,149,133,549
1	Ngwe Yi Pale Mining Co., Ltd	-	50,389,980	50,389,980
2	Myanmar Golden Point Family Co.,Ltd	-	155,849,036	155,849,036
3	Than Taw Myat	-	38,980,000	38,980,000
4	Eastern Mining Co.,Ltd	-	2,400,000	2,400,000
5	National Prosperity Gold Production Group Ltd.	-	2,236,717,120	2,236,717,120
6	Shwe Moe YanCo., Ltd.	334,355,000	-	334,355,000
7	Eternal Mining Co., Ltd	-	266,783,513	266,783,513
8	Myanmar Pongpipat Co.,L td	-	43,658,900	43,658,900
9	Ye Htut Kyaw Mining Co.,Ltd	-	20,000,000	20,000,000
Total		334,355,000	14,285,169,192	14,619,524,192

The breakdown of the social payments by beneficiary and by project is presented in the Appendix 15 of the report.

6.7. Quasi-fiscal expenditures

SOEs falling under the responsibility of MoEE and MONREC were requested to disclose the quasi-fiscal contributions made to Government. Only MOGE declared an amount of MMK 3,995.0 million as in-kind contribution.

Starting from the fiscal year 2015-2016, MOGE has set up a CSR fund. 2% of MOGE's net profit will be paid into this fund every year. According to MOGE, MMK 10.496.98 million which represents 2% of MOGE net profit were allocated to the CSR fund in 2015-2016. The quasi-fiscal expenditures are detailed as follows:

							In millio	on MMK
No.	Oil Field	Allocation to CSR fund	Education	Health	Social	General	Total	Balance
1	Chaunt/Lann Ywar Oil Field	480.00	80.41	30.85	280.30	0.00	391.56	88.44
2	Yae Nan Chaung	367.40	21.04	30.13	124.55	0.00	175.72	191.68
3	Mann Oil Field	500.00	41.20	40.70	235.06	0.00	316.97	183.03
4	Pyay Oil Field	472.37	64.11	37.90	15.96	0.00	117.97	354.40
5	Myan Aung Oil Field	472.37	34.01	21.27	130.33	0.19	185.80	286.57
6	Htaut Shar Pin/ Kanni Oil Field	682.31	212.57	27.63	70.70	0.00	310.91	371.40
7	Kyaut Kwat, Latpando, Ahyartaw Oil Field	787.28	174.16	19.88	137.72	0.11	331.87	455.41
8	Shwe Pyi Thar Oil Field	472.37	35.71	21.38	44.92	0.08	102.09	370.28
9	Nyaung Tone Oil and Gas region	419.88	160.32	7.35	110.82	0.00	278.49	141.39
10	Ah Pyaut Gas Field	419.88	51.28	30.14	55.65	0.00	137.06	282.82
11	Thar Gyi Taung-Sabei Oil Field	472.34	65.81	0.00	49.07	0.07	114.95	357.38
12	Htan Kaine Regional Oil Field	419.81	100.35	6.19	28.90	0.00	135.44	284.37
13	Pipeline	1,469.59	241.73	63.80	146.23	0.01	451.77	1,017.82
14	Tharkayta	419.88	0.00	0.00	0.00	0.00	0.00	419.88
15	CNG (YGN+ MDY)	629.82	0.00	0.00	169.03	0.00	169.03	460.80
16	Head Office	174.67	0.00	0.00	3.78	0.84	4.62	170.05
17	Exploration	0.00	0.00	0.00	0.00	0.00	0.00	0.00
	(A) Exploration	1,259.64	155.63	32.31	211.48	0.00	399.42	860.23
	1). Practice Research	0.00	0.00	23.46	0.00	0.00	23.46	-23.46
	2). Geology	0.00	0.00	0.00	40.90	0.00	40.90	0.00
	3). Oil Exploration Group-1	0.00	96.86	2.00	5.71	0.00	104.57	-104.57
	4). Oil Exploration Group-2	0.00	42.61	5.61	24.24	0.00	72.45	-72.45
	5). Oil Exploration Group-3	0.00	3.50	1.25	1.30	0.00	6.05	-6.05
	6). Oil Exploration Group-4	0.00	12.66	0.00	139.33	0.00	151.99	-151.99
	(B) Pilot Oil Field	577.38	192.62	16.87	121.86	0.00	331.35	246.03
	1). Pahtoe Lone Pilot field	0.00	77.78	4.79	77.95	0.00	160.52	0.00
	2). Nyaung Tone Pilot Field	0.00	18.39	8.22	0.00	0.00	26.61	0.00
	3). Myin Ka Kone Pilot Field	0.00	0.28	3.85	0.00	0.00	4.13	0.00
	4). Ma U Bin (South) Pilot Field	0.00	96.18	0.00	43.91	0.00	140.09	0.00
	Total	10,496.98	1,630.96	386.39	1,936.38	1.30	3,955.02	6,541.96

6.8. Loans and loan guarantees

SOEs and Government Agencies were requested to disclose the loans and loan guarantees provided to extractive companies with the details of these transactions. Only the Treasury Department within MoPF disclosed the following transactions:

Oil and Gas sector:

	Amounts in millio						
	Terms of the transaction						
Beneficiary (Name of Entity operating in O&G sector)	Date of the Agreement	Maturit y period	Interst rate	Curre ncy	Total amount of the loan	Outstanding amount not reimbursed on 31/03/2016	Amount reimbur sed during the year
MOGE							
(1) China Ioan				USD	80.55	52.33	
				Euro	638.36	580.33	
				RMB	7,358.41	5,481.49	
(i) Drilling Rigs&Oil field Equipments& MatrielsProject (ii) Yadanar-Yangon24"Natural Gas	9/27/2007	15(5)	3%	USD	80.55	52.33	
pipeline	9/20/2009	20(5)	4.5%	Euro	185.61	173.63	
(iii) Offshore Natural Gas pipelineShwe project	11/30/2010	20(5)	4.5%	Euro	334.09	323.32	
(iv) Onshore Natural Gas Pipeline Shwe project	11/30/2010	20(5)	4.5%	Euro	118.66	83.38	
(v) Oil Pipeline Project	11/30/2010	20(5)	4.5%	RMB	7,358.41	5,481.49	
(2) Indian Ioan (i) Yangon-Nyaung Tone Natural Gas			1.2168	USD	7.00	0.92	
Pipeline	10/24/2003	14(5)	8%	USD	7.00	0.92	
(3) Thailand Loan Purchase of Machinery & Equipment for	0105/0004	40(5)	00/	THB	66.44	4.68	
Maintaince of Drilling	6/25/2004	12(5)	3%	THB JPY	66.44	4.68	
(4) Japan Loan				JPT	17,000.58	11,880.28	
(i) The Offsh ore Petrol eum Exploration & Oil Development Project(MY-CI,JICA)	1/15/2003	40(10)	0.01%	JPY	11,629.73	11,623.88	
(ii) Oil Development Project (NEXI)	10/30/1994	15(0)	1%	JPY	5,370.86	256.40	
				USD	80.55	52.33	
				Euro	638.36	580.33	
Total				RMB	7,358.41	5,481.49	
				тнв	66.44	4.68	
				JPY	17,000.58	11,880.28	

Other Minerals:

						Amou	nts in million
				Ferms of the t	ransaction		
Beneficiary (Name of Entity operating in Mining sector)	Date of the Agreement	Maturity period	Interst rate	Currency	Total amount of the loan	Outstanding amount not reimbursed on 31/03/2016	Amount reimbursed during the year
I. N0(3) Mining Enterprise							
(i) Japan Loan (i) Steel Mill Renovation (MY-Cl, JICA)	1/15/2013	40(10)	0.01%	JPY	3,051.086	3,049.552	
Total				JPY	3,051.086	3,049.552	

We understand that these loans are used to fund projects with robust cash flow for which equity funding through mining contracts was not available. These projects have been funded under this shareholder loan agreements signed between the SoEs and the contractors. These agreements are not made public and therefore the sharing mechanisms remain unclear.

Except as provided above, no loans or guarantees were granted during the fiscal year 2015-16 to the extractive companies including Military Holding Companies.

6.9. Infrastructure provisions and barter arrangements

SOEs and Government Agencies were requested to disclose the Infrastructure provisions and barter arrangements with the companies operating in the extractive sector. All the SOEs and Government Agencies did not disclose such arrangements.

7. RECOMMENDATIONS

The recommendations below are based on the findings and weaknesses that we noted during the scoping and reconciliation phases for the preparation of the 2015-2016 MEITI report. In the meantime, many reforms have been implemented in Myanmar and some of them may cover the issues detailed in the recommendations below. Details about the implemented and on-going reforms and presented in Section 3.4.2 of the report. Therefore, the following recommendations must and considered in conjunction with the different reforms being implemented.

7.1. Governance of the extractive revenues

7.1.1 Strengthen the institutional capacities of the IRD

Myanmar has significant mineral and other natural resources which are being extracted widely. However, these resources contributed only about 17.8% of total revenue in 2015-2016. The Asian Development Bank (ADB) estimates that its revenue to GDP is 4.0% in 2011-2012, which is well below the region average and even below the fragile states average of 22%.

Potential revenue from minerals is lost due to:

- weak mineral and other extractive industries revenue collection capacity at the IRD;
- weak mineral and extractive industries revenue policy analysis and revenues forecasting capacities at MoPF;
- weak capacities to monitor compliance with Oil & Gas and mining contracts and verify production amounts, exports, and global prices at the SOEs; and
- lack of an effective extractive industries governance structure to promote transparency, accountability, and responsibility in the management of extractive industries.

Recommendation

Therefore, we recommend:

- the establishment of an Extractive Industries Revenue Unit within the IRD. The establishment of this unit will enhance the institutional capacity of the IRD to collect adequate revenue from the extractive industries;
- to conduct training needs assessment covering the areas of tax audit, risk-based tax audits, data exchange, transfer pricing,
- the establishment of procedures and systems to administer extractive industries revenue including an assessment and audit strategy;
- to set up a data base of all companies and other entities in the extractive industries for taxation purposes;
- to set up a Research Team responsible for drafting research and policy documents; and
- to conduct a study on the Harmonisation of Mineral Taxation Regimes and the consolidation of fiscal regulations.

IRD Comments

Although the reasons contained in the EITI report is partially correct it cannot represent the whole picture of the process. The most important basic principle shall be the Government must have the capabilities to collect the data regarding the extractive industries, auditing of works/accounts, taking action practicing relevant laws. If there are no such capabilities it shall be most difficult for the revenue departments to collect the volume of revenue which should be collected from the relevant extractive industries. The Government has such capabilities only in the Oil and Gas sector. Such capabilities are weak in minerals, gems and forestry resources and the Government's capacity to take action especially in the border areas where many resources are extracted.

For the effective management of extractive industries, the Internal Revenue Department needs to have higher capacities as well as law enforcement and abilities to take action are needed in these areas where these industries are located. Another most important point is more information exchange and cooperation and coordination are needed among the relevant government departments. The present status of information exchange and cooperation and coordination acchange and cooperation and coordination exchange and cooperation and coordination has never reached up to the satisfactory stage.

It is recognized that the Internal Revenue Department is weak in its internal capacity in tax policy and tax governance.

The Internal Revenue Department has been implementing and performing basic reforms in these two areas. Such reforms will help build internal capacity in managing extractive industries. However, it would have to take time to reach up to the stage of effectively managing the extractive industries while capacity building works are rapidly performed.

Suggestions relevant to EITI

To establish a revenue collection unit (Branch) for extractive industries at the Internal Revenue Department (IRD). By establishing such unit, internal capacity of collection of revenue which should be collected from the extractive industries will be enhanced.

Response from the Internal Revenue Department (IRD)

In order to establish the modernized and capable tax revenue management system, and the initial phase of reform programme, the Interval Revenue Department (IRD), Ministry of Planning and Finance has established the LTO (Large Taxpayer Office), which is using the Self-Assessment System since 1st April 2014 after receiving the approval on 30th August 2013. In addition to that the MTO (Medium Taxpayer Office) no. (1) has also been set up and using the using the Self-Assessment System since 1st April 2017. As these offices are taxpayer offices are the largest taxpayer offices in Myanmar and they are collecting tax revenue not only from the extractive industries but also for the commerce and manufacturing sectors.

Most of the Companies under the extractive industries sector are places in the Large Tax-payer Office (LTO Office). In this LTO Office there are (3) audit teams formed and capacity building training courses for Oil and Gas sector have significantly been provided. Such training courses have been supported by the NORAD. According to the present status/situation there is no sufficient manpower in the Internal Revenue Department to manage all extractive industries. According to the reforms programs, arrangements have been made to implement sustainable capacity building works from time to time. It is reviewed that there can be decrease in the long run by scattering the human resources/manpower and aid and support to (many sectors) even in this condition of less capacity.

EITI Sub-Recommendation (1)

To study and identify the training needs assessment to cover the areas such as the revenue auditing, risk-based tax auditing, data exchanging, transferred pricing.

Response from the Internal Revenue Department (IRD)

Internal Revenue Department has assigned the staffs as per their relative levels to study the tax auditing, transfer pricing, tax reform management training, trainings for the avoidance of double taxation agreement, oil and gas revenue management training, tax policy and expenditures related with tax revenues workshop, policy and activities training, technical support training and more-effective and efficient Integrated Tax Administration System (ITAS) trainings in order to be able to work efficiently and effectively.

All of these training had already been conducted by foreign experts from World Bank, OTA, IMF, NORAD, etc.

After conducting the above-mentioned trainings, the staffs are able to apply the skills and expertise that they learned from the trainings and it enhanced the capacity of staff for sustainable developmen

The training needs assessment works were conducted and the implementation of reform programs have also been approved. As a result of training needs assessment, the risk-based tax auditing work is provided to be mainly done. The NORAD has provided trainings for the Oil and Gas works and the auditing works are also practically being performed. Similarly, the World Bank supports the trainings related to transfer pricing. The purpose of these trainings is to do

audit efficiently according to the staff qualification/efficiency or to extend the qualification of the staff.

EITI Sub-Recommendation (2)

To establish and perform the procedures and systems including tax supervision and revenue auditing strategy for the collection and management of revenue from the extractive industries

Response from the Internal Revenue Department (IRD)

The audit strategy is already finished and the auditing on the general accounts and auditing on the oil and gas sector has been implemented phase by phase in LTO (Large Taxpayer Office) collaborating with NORAD. Furthermore, the auditing is implementing in line with risk management and the audit manual is already set up. All of these steps are already included in Reform Process and currently implementing on it.

The IRD would like to say that higher efficiency of performance is badly needed for the management as the extractive industries sector is complicated. At present the Internal Revenue Department has no such kind of efficiency.

The auditing strategy has been drawn up and the procedures for general works auditing and oil and gas sector auditing have been provided. It is also important to understand the limitation of efficiency in this part. The individual staff ability must be enhanced and more difficulties can be encountered if starting with more complicated sectors from time to time.

EITI Sub-Recommendation (3)

To establish and perform data base for all companies and firms/teams for revenue collection in the extractive industries sector

Response from the Internal Revenue Department (IRD)

In accordance with the Tax Reform Programme of Internal Revenue Department, Ministry of Planning and Finance 2014-2024, the Data Centre is started establishing in Nay Pyi Taw and Yangon using the ITAS (Integrated Tax Administration System) for taxation. It will be practiced not only for the extractive industries but also for the other industries as per the project: MMPFM (Myanmar Modernization for Public Financial Management. The system will be started in December 2019.

The present running system of the Internal Revenue Department is based on the manual system. At the LTO office, it has been performed with small scale computer system and all organizations under extractive industries sector are recorded. At present the procurement of an Integrated Tax Administration System (ITAS) is under way. Although it takes several years to use in the whole country, a data base system can be drawn up and used for the policy objectives.

EITI Sub-Recommendation (4)

To establish and perform a research team (unit) to undertake to prepare the research and policy papers/reports.

Response from the Internal Revenue Department (IRD)

Internal Revenue Department, Ministry of Planning and Finance restructures the organization in line with the tax reform process as per the meeting decision of Union Government's cabinet meeting no. (12/2014) dated 19 June 2014. There are 11 units in new organization structure and the research and policy department is in included as one of the 11 units.

At this moment, a policy division has been established. The IMF team and the NORAD team are also helping this unit to build capacity regarding extractive industries. The re-writing of income tax law in order to build a basic of law to effectively collect the revenue from the extractive industries and the building of capacity are included in their helps. In re-writing the new income tax law the provisions of international revenue collection such as the transfer pricing (not included in the present income tax law) shall be included. Because of this long-term work, it is able to provide certainty, clarity and accuracy for both the tax payer and the Internal Revenue Department (IRD) from time to time.

EITI Sub-Recommendation (5)

To conduct a study and assessment for balanced performance of revenue collection of extractive minerals and integrated performance of financial regulations

Response from the Internal Revenue Department (IRD)

The new income tax law is currently drafting and the extractive industries is included as separated section. Once this new law is enacted, it will be more beneficial and effective for the extractive industries.

7.1.2 Lack of unique Taxpayer Identification Number (TIN) used by all Government Agencies for the identification of the extractive companies

During the scoping phase, we noted that the statements of revenues obtained from MoEE, MONREC, IRD and Customs Department did not include the unique TIN of each company. The names of some companies were spelt differently from one Government Agency to another. These differences may be also due to the translation of these statements from Myanmar to English.

Moreover, we noted that IRD and the Customs Department did not hold a comprehensive list of the extractive companies neither any specific identification number for Oil and Gas and mining companies.

This situation led to:

- IRD and Customs Department identified the extractive companies on the basis of their names which bears a huge risk regarding the comprehensiveness of their statements of revenues;
- because of the differences in the spelling of these names, we were not able to compile the statements of revenues received from these Government Agencies in order to perform a materiality analysis on the basis of total payments made by each extractive company. The analysis of the materiality threshold was done separately for each Government Entity without compiling all the data; and
- IRD and Customs Department were not able to identify some payments made by the extractive companies which led to some differences between their reporting templates and those of the extractive companies. These differences were identified during the reconciliation phase.

Recommendation

We recommend that all the Government Agencies use a unique TIN to record the payments received from extractive companies. This will require continued close cooperation between the different Government Agencies in order to address the situation of existing companies.

With regards to the new companies, the TIN should be allocated at the moment they are set up. The TIN should be communicated to all Government Agencies and should be quoted for every company to avoid any ambiguity.

IRD Comments

Internal Revenue Department has started using the Taxpayer Identification Number (TIN) at (Large Taxpayer Office) LTO using the computer system since financial year 2014-2015 and the use of TIN is being expanded phase by phase at MTO (Medium Taxpayer Office). It is targeted that the new tax management system will be applied to the whole of the Internal Revenue Department on 1 April 2019 during the financial year 2019-2020. On the other hand, not only the extractive industries but also other government agencies related to ITD should use the TIN as same as TIN number used by IRD.

In order to use the same TIN and develop the system, the information technology and network system is required to installed as well as the new law is needed to be enacted in compliance with the International Standard.

7.1.3 Consider setting a resource revenue sharing system for extractive revenues

Oil, natural gas and mineral revenues are generated in nearly every state and region in Myanmar, with the most important onshore interests lying in Bago, Kachin, Magway, Mandalay, Sagaing, Shan and Tanintharyi. In these areas and others, extractive activities have significantly impacted livelihoods and the local environment.

Taxes and fees collected from extractive companies form part of the State Fund Accounts and are programmed to be spent towards projects and expenses for the entire country. There are no specific projects for which revenues collected from mining companies are allocated to.

Recommendation

Given that local communities are the ones directly affected by extractive activities, the government should consider setting up a special fund arising from revenues earned from extractive companies or revenue sharing mechanisms so that these may be allocated towards projects that would contribute to:

- the rehabilitation and development of communities impacted by extractive operations.
- mitigate or prevent violent conflicts;
- respond to local claims for benefits, based on ideas of local ownership; and
- promote regional income equality between resource and non-resource rich regions.

For better transparency and efficiency, the revenue sharing system would require stakeholder consensus on any revenue sharing formula, as well as legal codification.

7.1.4 Lack of transparency of SOEs

Information disclosure and higher standards of accountability in SOEs, when accompanied by other governance reforms such as centralisation of State ownership, listing, board improvements and financial restructuring – can contribute to improved efficiency and performance of SOEs. Information disclosure including both financial and non-financial data is essential for the government, so it can be an effective owner; the Parliament to evaluate the performance of the state as an owner; the media to raise awareness on SOE efficiency; and taxpayers and the general public to have a comprehensive picture of SOE performance.

We understand that MOGE has started to disclose total production figures for each offshore field, amounts for export and domestic use, blocks currently under contract and companies engaged. However, there are still improvements that can be made in transparency and corporate governance. SOEs falling under MoNREC are less transparent than those of the oil and gas sector, although MoNREC is reportedly taking greater steps this year to standardise requirements for SOEs and private companies. SOEs under MoNREC disclose very few details about the joint ventures in which they participate, their revenues, expenditure, or relationships with subcontractors. Moreover, no steps have been taken to make military-affiliated enterprises more transparent or accountable.

Furthermore, the legal nature, powers and duties of SOEs are unclear from publicly available information. Some have dual roles, both as a business partner in operations and as a regulator.

Recommendation

We recommend that MoNREC and MoEE take reasonable steps to publish an annual aggregate report that covers all SOEs and make it a key disclosure tool directed to the relevant stakeholders including the general public, the parliament and the media. The following information may be included in the annual aggregate report:

- A general statement on the State's ownership policy and information on how the State has implemented this policy (i.e. Information on the organisation of the ownership function as well as an overview of the progress of SOEs, the relationship between SOEs and the Government, SOEs mandate, role in licensing, conflict of interest management);
- Aggregate financial information and reporting on changes in SOEs' boards;
- Key financial indicators including revenues collected, profit, cash flow from operating activities, gross investment, transfers to the government, spending); and
- Information on individual reporting on the SOEs.

We also recommend to complete the transformation of SOEs and separate their current regulatory function into another part of the MoNREC/MoEE, to remove conflicts of interests, leading to better long-term regulation of the extractive sector.

DoM comments

Although the Ministry of Natural Resources and Environmental Conservation has prepared their step in this year to set out the standard requirements of the State-owned Economic Enterprises and private Companies, the State-owned Economic Enterprises under the Ministry of Natural Resources and Environmental Conservation is less transparent than the Oil and Gas sector. The State-owned Economic Enterprises under the Ministry of Natural Conservation are less disclosure on information regarding their joint venture businesses, income, expenditures (or) conditions in relationship with the sub-contractors. Besides there are no performances to be more transparent (or) accountable with the works related to the Military/Tatmadaw (Armed Forces).

According to the information obtained by the general public, the legislation, nature of work, mandates and duties and responsibilities are not clear. In some cases, there are dual roles and responsibilities as business partner as well as regulator in running the businesses.

In the annual consolidated report, the following points may be included and contained:

(a) General declaration on the information about the State-owned policies and how these policies are being implemented (for example information about who own and how possess and summary of the progress of the State-owned Economic Enterprises, relationship between the State-owned Economic Enterprises and the Government, the mandate of the State-owned Economic Enterprises, the role of obtaining licenses, conflict of interest management)

(b) Issuance of news regarding the change of Boards of the State-owned Economic Enterprises and consolidated financial information.

(c) Income collected, profits, income flow from running businesses, net investment, transfer to the Government, financial spending.

(d) Information regarding the individual reporting on the State-owned Economic Enterprises.

7.2. Management of the Gems and Jade sector

7.2.1 Lack of certification, traceability and valuation of the gemstones

One of the major criticisms NGOs have made of the Jade and Gems sector is that there are inadequate checks throughout the production and distribution process. Based on interviews with a range of stakeholders for the purpose of this report it is estimated that more than half of gemstones produced in Myanmar are not declared and therefore bypass the formal system.

As described in Section 3.3.6 above, the valuation of gemstones in Myanmar is performed by a Valuation Committee which comprises representatives from MGE, other government agencies (IRD, Customs, Parliament), MGJEA and an external expert. The chairman of this committee is an MGE officer. We understand from the meetings held with MGE representatives and from the field visit to the MGE regional office that there are no post independent audits or verifications of the valuation of the gemstones.

The current practices represent a gap with international good practices for gemstone valuation. It is not clear whether the representatives from MGE and the other government agencies have the appropriate skills and market knowledge to independently assess the value of the gemstones. The valuation is restricted to the discretion of MGE and one external expert only.

Furthermore, we note that the process of declaration of gemstone does not follow proper and effective procedures. The only legal provisions on this matter are mentioned in the Gemstone Law which stipulates that "failure to register the rough gemstone produced or failure to register the rough gemstone actually produced and instead registering a substituted rough gemstone shall, on conviction, shall be punished by imprisonment for a minimum of 7 years to a maximum of 15 years, and shall also be liable to a fine" and that non declared gemstones cannot be sold in the Emporium.

Traceability from mines to market in Myanmar need to be improved in order to meet international standards, which demand increasing responsible sources of gemstones, supply chain and ethical and sustainable business models. In the gemstones sector, transparency, traceability and certification are crucial and reflect the increasing global trend towards greater accountability across all economic sectors.

A further issue is that the number of public and private labs in Myanmar which can independently certify gemstones to international standards remains extremely limited.

Recommendations

1. Capacity building

We recommend to perform a capacity review of MGE staff and to consider developing employees' skills and hiring technically skilled experienced gemstones experts.

MONREC and MGE's capacity and technical expertise must be strengthened to begin addressing poor monitoring and oversight, which in turn leads to foregone revenue and growth of the informal sector. The capacity of government agency staff to monitor and enforce legal compliance should also be built.

2. Gemstone Governance Framework

We recommend the development of a national Gemstone Sector Policy and a corresponding review of the Gemstone legal framework, to improve governance, including production as well as allocation of permits, valuation, export and sales; and the development of appropriate systems and procedures for the monitoring and reporting of gemstone production.

3. Valuation Procedures

We recommend that MONREC:

 reviews and strengthens the valuation process of gemstones by involving external valuers with extensive knowledge of the sector markets and valuation methods and by requiring checks against fair value/market price; opts for a clear description of the valuation method in the minutes of the valuation committee and perform random audits and reconciliations between the valuation of gemstones and their sale prices at the Emporium to determine if there were any shortfalls when collecting the royalties on production.

4. Responsible Mining and Traceability

We recommend that MONREC considers:

- Encouraging gemstone mines to begin adopting international standards for responsible mining, to meet the increasing global demand for responsibly sourced gemstones
- Exploring the future potential of establishing a mine-to-market traceability system, in line with other similar emerging international initiatives (see footnote for some examples1). The Kimberley Process is an international multi-stakeholder certification mechanism that was established in diamond producing countries to stem the flow of rough 'conflict' diamonds. There are several other international initiatives emerging, most of which focus on diamonds and precious metals (not colored gemstones). Nevertheless, Myanmar may wish to begin engaging in talks with local stakeholders and importing countries to consider the viability of establishing a similar sort of certification process to prevent conflict gemstones from entering the legitimate trade. The creation of an international certification could help in combating the informal sector and breaking the link between the illicit trade in rough gemstone and human rights abuses associated with armed conflict. However, any such activity must be preceded by implementation of other recommendations in this report, including clarification of a sector-wide governance framework.

7.2.2 Gemstones sector institutional reform

As described in Section 3.3.6 above, the main role of MGE is to impose taxes in accordance with the Mines Law and Gemstone Law for Gems and Jade production or for the sale of rough and finished products. MGE also participates in Joint Ventures on behalf of the State, manages the Emporium and issues Gems and Jade permits. There is an inherent conflict of interest between its role as a policymaker, a regulator and also as a JV partner.

The existing arrangement does not meet international best practices for governing the State-Owned Enterprises. The cumulation of all these functions coupled with MGE's limited capabilities represent a high risk of conflict of interest.

Human resources capacity is also an issue for MGE in terms of staff with adequate technical skills and experience to manage its varied roles. During our field visit to the MGE regional office in Lone Khin and through our interviews with MGE representatives, we noted that MGE used to allocate three staff members in each production field. Currently, MGE allocates only one staff number in each production field as a result of the limited number of staff.

Recommendation

We recommend to revisit MGE roles in any government considerations of institutional reform in Myanmar's gemstone sector and to adapt them to best international practices. The role of MGE and the other departments under MONREC (DoM, DGSE, etc) should be clearly defined in laws and regulations. The segregation between the role of MGE as regulatory body and its role as partner in JVs should be considered.

¹ The Kimberley Process Certification Scheme <u>https://www.kimberleyprocess.com/;</u> The Initiative for Responsible Mining Assurance (IRMA) <u>http://www.responsiblemining.net/</u>; The OECD Due Diligence Guidance for Responsible Supply Chains of Minerals from Conflict-Affected and High-Risk Areas <u>http://www.oecd.org/corporate/mne/mining.htm</u>; and, The Responsible Jewellery Council (RJC) Code of Practice and Chain of Custody Certification Mechanism for Diamond, Gold and Platinum-Group Metals <u>https://www.responsiblejewellery.com/about-ric/</u>

7.3 EITI implementation

7.3.1 Completeness of the data reported on license register

The EITI Standard requires implementing countries to maintain a publicly available register or cadastral system including comprehensive information regarding each of the licenses relating to companies covered in the EITI Report. This register should cover the following information:

- i. license holder(s);
- ii. coordinates of the license area;
- iii. date of application, date of award and duration of the license; and
- iv. in the case of production licenses, the commodity being produced.

Where such registers do not exist or are incomplete, the EITI Report should include the above information.

We noted in certain cases that the list of approved mining and Oil and Gas contracts/permits does not include information about the application date, award date, duration and coordinates of the licensed area.

Recommendation

We recommend that MoNREC and MoEE include systematically these information in the register and for it to be accessible by the public via the ministry's website.

DoM comments

The data regarding the license of minerals sector except the application date are described under the heading of the Department of Mining of the Internet Web Page of the Ministry of Mining www.mining.gov.mm and it has been updated monthly.

7.3.2 Unclear licensing process

The information we received from MONREC and MoEE regarding the licensing process in the Oil and Gas and mining sectors do not disclose clearly the technical and financial criteria used to evaluate the license application. Although a bidding process is used in the Oil and Gas sector, the lack of information about the evaluation criteria and the candidates for each license reduces transparency and opens doors to abuses.

Despite the fact that foreign investors are prohibited by law to have gems and jade licenses and cannot even enter into JVs with nationals and local companies, in practice it is well known that the beneficial owners of many mines are in fact foreigners which reveals the vulnerability of the licensing process.

Recommendation

We recommend that "first come first served" should be the basis for licensing in the mining sector. Competitive procedures should only be applied in the cases where there is detailed geological data available or mineral deposits were proved. in the latter case, the valuation of the bidders should be based on clear technical and financial criteria and identity and beneficial owners of all the candidates should be identified.

DoM Comments

In the minerals sector, the foreign companies are allowed to invest 100% in obtaining license for minerals exploration, testing/surveying, and large-scale production and in cooperation with domestic companies. Foreign investment is not allowed in obtaining licenses for other small-scale and manual (bare earner) production.

The policy of the Ministry up to date is "First Come First Serve" and "Known Deposit" and the provisions is included and enacted in the new Rules such as if the facts are meeting with as the would-be-operator who wish to do is more than one person, many people are interested, tender

calling will be conducted. According to the new rules the application for obtaining licenses for minerals exploration/ testing and surveying/ mining shall only be accepted and performed at the Minister's office and the Department of Mining.

The general public may see and study transparently regarding the License Information after installing the Mineral Cadastre.

7.3.3 Lack of availability and accessibility of information -IRD

One of the identified revenue streams under IRD is withholding taxes arising from interest paid to non-resident foreign nationals, royalty payments to claim owners and purchase of goods and services payments. Final withholding taxes, however, are monitored in aggregate under the current reporting system, irrespective of the extractive companies having withheld the tax. Consequently, IRD disclosures will usually be lower due to the inability to readily extract of withholding taxes details.

Recommendation

As a result, IRD may consider customising certain reports generated from the current system that will enable the further disaggregation of information to facilitate reconciliation for future reports.

IRD comments

As Integrated Tax Administration System (ITAS) is currently implemented, the required data for EITI report will be provided comprehensively once this system has been finalized successfully. It is expected that this system will run for the whole IRD department during April, 2019. Up to now, it is used at LTO and MTO offices. Thus, IRD has already purchased a computer system that can support the detail data for EITI process.

7.3.4 Delayed submission of templates

A total of 70 companies completed and submitted their reporting templates on or before 27 October 2017, the deadline date set by MSG (Please refer to Annex 14 for the details of the non-participating companies).

The low number of responses required frequent follow up by telephone calls and emails to these companies.

As a result of the non-submission of the reporting templates by some of the companies, we were not able to confirm the collections reported by the agencies. This precluded the production of a comprehensive report which accurately and comprehensively reflects the aggregate payments of the companies to the government.

Recommendation

Regulatory mechanisms such as the Foreign Investment Legislation could be used in future to impose EITI disclosure requirements on companies in the extractive industries as the MIC can impose specific conditions on investments.

7.3.5 Improvement in the bidding process for O&G blocks

As part of the EITI process, the government has stated its intention to introduce greater transparency in decision making and better oversight mechanisms. Despite notable improvement in transparency during the most recent onshore and offshore oil and gas bidding rounds, including the public advertising of tenders in English, the selection criteria and decision-making process and Environmental Management Plan (EMP) information remains opaque.

Systematic disclosure of the following additional information would improve the governance of the bidding and selection process:

- who is mandated to make the decision about awards.
- the criteria and priorities for selection of successful bidders (these criteria should be revised to seek information on bidders' commitments to environmental and social sustainability by requiring information on policies and management systems for environmental, social, human rights, health and safety, community engagement);

- whether there was a signature bonus paid; and
- the evaluation criteria and scoring method applied by MOGE, together with a brief justification for the selection of the chosen operators.

7.3.6 Improvement in the bidding process for gemstone permits

Gemstone concessions are awarded through competitive bidding. The Myanmar Gems Enterprise (MGE) publishes new opportunities to tender in local newspapers and allows prospective investors one month to survey the concession site. MONREC has not made additional information on the application process available on its website. Mineral licenses are currently awarded on a first-come, first-served basis, although the Gemstone Law opens the door for tenders in future. In both cases, very little published data are available on the selection criteria and decision-making process.

Recommendation

We recommend to review and revise bidding processes for mining concessions in consultation with stakeholders for mining states in a bid to promote openness and fairness. This could include the disclosure of:

- application procedures including all the required steps;
- who is mandated to make the decision about awards;
- the criteria and priorities for selection of successful bidders (these criteria should be revised to seek information on bidder's commitments to environmental and social sustainability by requiring information on policies and management systems for environmental, social, human rights, health and safety, community engagement);
- data on active mineral licenses by state and by region; and
- guidance to be followed in the event of conflicts of interest and corruption which take account of the identities and histories of bidders.

7.3.7 Creation of a reporting system for employment data

In accordance with the EITI Standard, implementing countries must disclose information about employment in the extractive industries in absolute terms and as a percentage of the total employment.

We note that both MONREC and MoEE do not have a reporting system that would determine the direct impact measured through the jobs attributable to the extractive industry. Thus, employment data collected and stated in this report is partial and does not reflect the comprehensive extractive sector contribution.

Recommendation

In order to improve the accuracy and accessibility of contextual information, we recommend that MoNREC and MoEE periodically (at least annually) update their system with information on the contribution of the industry to labour and employment.

DoM Comments

Although the provisions regarding the appointment of mining employees, assigning works, age, salary and wages and other fees and allowances are set out in the chapter (17) of the 1996 Myanma Mines Rules, arrangement shall be made to collect data regarding the network of labour and employment within the own system for the correct data reflecting the present situation and obtaining more data.

7.3.8 Inaccuracy of production data

We understand that the production data provided by SOEs and departments falling under MoNREC was based on the submissions and declarations from the mining companies. MoNREC does not have its own procedures and systems to collect and control production data provided by the mining companies.

Recommendation

We recommend that the agencies falling under MONREC set up their own mechanisms, processes and procedures to collect and control production data. Also, it is recommended that the agencies under MoNREC carry out periodic reconciliations of the production volumes declared by the mining companies with the measurements of the agency for each reporting year.

DoM Comments

Since May 2017 the system of monthly reporting of the provision of production target coordinated by both sides before starting the production and the system of field monitoring periodically have been performed.

```
7.3.9 Lack of availability and accessibility of information on companies social and 
environmental commitments
```

We understand that there are no regulations to date that require mandatory/voluntary expenditure and funds to be specifically disclosed in companies and SOEs annual financial statements.

Recommendation

Companies and SOEs could consider publicly disclosing mandatory and voluntary expenditure and funds to ensure full transparency of their social and environmental commitments. Many of these expenditure and funds, if not all, are already disclosed to Government Entities, and would therefore not pose a significant challenge in being made available. Including this information in key public documents such as annual reports, press releases and financial statements, would provide an additional layer of credibility and reliability to the disclosures.

DoM Comments

There are no regulations provided to demand to include the compulsory voluntary expenditure and finance in the annual financial statements of Companies and State-owned Economic Enterprises.

The Companies and State-owned Economic Enterprises may present their compulsory/ voluntary expenditure and finance in order to show their full transparency regarding their commitment on corporate social responsibility.

These data shall be included and described in the public documents such as annual reports, press releases, financial statements etc.

7.3.10 Improving the implementation of projects donated by extractive companies

We understand that donations and infrastructure projects by extractive companies are given directly to ultimate beneficiaries. These are not always reported by either the beneficiaries or the company to the respective State/Regions, and as such, municipalities and regions are not fully aware of the extent of the companies' contributions to extractive regions.

Recommendation

It is recommended that MoEE and MoNREC coordinate with State or regional bodies to keep a record of these projects in order to ensure proper accounting of the value of these contributions and to include them in the development plan of the extractive regions to avoid duplication with the efforts made by the central government.

DoM Comments

It is known that the donation and infrastructure projects by the extractive companies are directly provided to the final beneficiaries. The town/city development departments and the region do not aware such kind of provisions (aid and assistance) for the extractive areas due to never acknowledgement to the relevant Regions and Sates by both beneficiaries and Company.

The overlapping can be avoided by inclusion of the value/ cost of such projects by recording and including the appropriate calculation to be made by the Ministry of Natural Resources and Environmental Conservation in cooperation with the Departments of Region and State and include in the development plan to be implemented in these extractive regions by the Central Government.

It shall be described in the website by asking separately to the relevant Companies.

7.3.11 Lack of reporting at project level

As noted in Section 4.7, the EITI Standard requires reporting at project level in certain circumstances.

The MEITI Report does not contain this level of disaggregation because Government Entities, SOEs and companies do not allocate revenue streams between projects.

Recommendation

We recommend Government Entities, SOEs as well as extractive companies assess how to disaggregate revenue streams between projects wherever possible, in order to report these revenue streams at project level.

DoM comment

The Government departments, State-owned Economic Enterprises (SOE) and Companies have been reporting the project stage financial affairs.

7.3.12 Extracting Data and Information

The purpose of developing an EITI report is to provide reference to the public and shape better understanding of the reconciliation process. To this end, it is vital that the public obtains information and clarification from parties which are directly involved in the extractive governance.

The team of Reconcilers faced numerous difficulties in obtaining data and confirmations due to:

- red tape which hindered the data gathering process; and
- data and information presented by reporting entities inconsistent with the reporting format.

As a result, the EITI report was not of the expected quality. Given the constraints we faced, there was not enough time to perform data analysis properly, which could have been informative to users of the report.

Recommendation

Focal points in reporting entities should be encouraged to take more active roles in providing data and information as well as to give comprehensive explanations and confirm elements in EITI report. The reporting format adopted by MSG could be used by reporting entities to start the data collection process, prior the Independent Administrator starting the fieldwork.

7.3.13 MSG to consider expanding scope of future MEITI Reports

The first two MEITI reports relate only to upstream entities (i.e., actual mining and extracting companies) and do not cover sub-contractors, which are part and parcel of the extractive industry.

Although coverage of the gemstone sector has expanded in the two last reports, due to massive informal activity they still cover only a fraction of the whole sector.

Recommendation

Moore Stephens LLP

We recommend for future reports, that MSG considers:

- the inclusion of upstream sub-contractors in the extractive secto. The main objective for the inclusion of these entities is to provide a more comprehensive assessment of the value chain of these industries and their respective economic contribution;
- expanding the coverage of the gems and jade sector by applying for Adapted Implementation based on the Gemstone Sector reform plan and including the trading companies in the reconciliation process; and
- Military Holding companies and their subsidies as specific entities which are risky and therefore should be subject to higher level of scrutiny, including request to submit an auditors' specific attestation, specific interviews, and / or analysis and auditing of specific transactions within their accounts.

7.3.14 Sale of the State' share of production

According to the EITI requirement (4.2), "where the sale of the state's share of production or other revenues collected in kind is material, the government, including state-owned enterprises, are required to disclose the volumes sold and revenues received. The published data must be disaggregated by individual buying company. Reporting could also break down disclosures by the type of product, price, market and sale volume."

In case of Myanmar, we understand that according to the Oil and Gas PSCs, the State share on production is calculated on the basis of the total volume produced by the field. The Joint Ventures partners sell all gas revenues in accordance with a long-term gas sales contracts and the revenues received are thereafter allocated on cash basis to MOGE and the partners in accordance to the PSCs provisions. MOGE did not disclose the volume sold and revenues received disaggregated by individual buying company. Information about the price and market destination was not disclosed as well.

Recommendation

We recommend to disclose all the information required regarding the first trade of the State's share of production. This information shall include:

- the volume and value of each sale operation;
- the date;
- the type of mineral sold
- the identity of the buying company;
- the Incoterms;
- the individual price of sell; and
- the market/destination of the sale.

7.3.15 Implementation of recommendations from the first MEITI report

The recommendations formulated in the first MEITI Report emphasise the need for reforms in existing reporting mechanisms to promote better transparency through enhancement of data quality, and amendments to legislations and existing regulations.

We understand that the current design of monitoring action plans to address the recommendations and observations raised in the first MEITI report is still being strengthened.

Recommendation

Accordingly, we recommend that MSG implements a formal process to document the review its activities and Government Entities of the recommendations be implemented such as inclusion in the agenda of monthly MSG meetings. Also, review activities can be further re-enforced through adoption of a more structured accountability and reporting lines, as well as fixed timetable for implementation.

7.1. Follow up of the previous recommendations

Recommendations	Implemented (Yes, No, Ongoing, Partially)	Descriptions of the actions maintained
Reliability of the data reported According to EITI Requirements, the reliability of data is one of the critical points for the evaluation of a country's transparency and consequently one of the important criteria during the compliance process. The Office of the Auditor General do not publish any reports relating to audits carried out on Government Agencies. We requested audit reports from OAG for the Government Agencies involved in the extractive sector and these documents are not available for the public. With the purpose of ensuring the reliability of financial information relating to the extractive sector in accordance with international standards we recommend to review the regulation to make OAG reports publicly available in order to raise awareness and importance of the extractive sector in Myanmar.	Partially	OAG communicated to us all the audit reports of the Government Agencies and SOEs involved in the EITI process for the fiscal years 2014-2015 and 2015-2016. However, these reports are not publicly available.
Delay in issuing CIT payment receipts CIT payment receipts are issued by IRD with considerable delay. In fact, extractive companies do not receive payment receipts upon money transfer. Payment receipts can be issued by IRD with a delay that can reach one month. The gap between the payment/transfer date made by the extractive companies and the accounting records of the IRD causes significant discrepancies in the reported data. Several companies reported CIT final payment for the year 2013-2014 and presented proof that transfers were made during March 2014. The IRD did not report these payments as receipts were issued during April 2014 which is outside the reconciliation period. <i>We recommend that CIT payment receipts are issued upon receiving</i> transfers from companies. This will avoid cut-off errors in the reported data.	Ongoing	 IRD implemented some actions in order to address the issue of delayed payments receipts related to the payment of the Income Tax. These actions are described in the following IRD comment: IRD comment: IRD has made the following efforts to urge companies for tax compliance: Informed to submit income declaration form Invited for investigation in accordance with their annual tax payment Checked the submitted reports Asked to provide more information if required If completed, calculated the amount for taxation (need to pass different levels of authorities) Having calculated the amount to be taxed, recorded in a register and made entries in e-RTS, issued Tax Requisition Form (Pa Ta

Recommendations	Implemented (Yes, No, Ongoing, Partially)	Descriptions of the actions maintained
IRD should review the process and identify weaknesses that causes the delay in producing the receipts.		 Kha (oc)-(8) as per the provision 53 of the Income Tax Law and three-folds chalan for payment Companies need to pay taxes at the respective Myanmar Economic Bank once they got a chalan. One piece of chalan is to be kept by the tax payer whereas the other one will be kept by the respective bank and the rest by the respective IRD office. If the tax payer paid the tax in foreign currencies in 2013-2014, they had to pay taxes at Myanma Foreign Trade Bank (MFTB) or Myanma Investment and Commercial Bank (MICB), then needed to forward the P.O to the respective IRD offices due to the fact that foreign currency accounts can't be opened up at those offices at that time. Only then has the P.O been received, the IRD offices issue a <i>chalan</i> which states equivalent kyats of cooperate income tax to be paid, whereby tax payers can deposit the tax amount as per the <i>chalan</i> at the nearest Myanmar Economic Bank. That's the main reason of why actual payment date and <i>chalan</i> issued date are different. However, after large taxpayers' office have been set up since 2015, unnecessary bureaucratic procedures are being cut off for tax payers to pay tax more easily.
Reporting deadlines The deadline for reporting template submission from reporting entities was set to 6 November 2015. Four (4) extractive companies and two (2) Government Agencies (IRD and Customs Department) failed to submit their reporting templates on time. This situation caused considerable delays in the reconciliation work and led to additional resources being deployed to try to contact entities and collect reporting templates. We recommend for future exercises that the timing of the reconciliation exercise is better planned in order to avoid short deadlines and provide sufficient time for reporting entities to prepare their templates. This is likely to promote better cooperation from reporting entities and they will be available to provide better support to the reconcilers.	Yes	 In general, the reporting deadlines for the 2014-2015 and 2015-2016 EITI reports have been respected. IRD comment: The IRD couldn't submit the information in MEITI template in time because of the following reasons; a) According to the provision 49 of Income Tax Law, the IRD needs to comply with Provision 49; All the particulars appearing in the proceedings dealt with under this law shall be deemed to be of confidential nature. Notwithstanding anything contained in the Evidence Act, no Court shall be competent to summon any public servant to produce such particulars or to give evidence in respect thereof. However, it is liable to do so if the Union Government itself is a complainant of a case or get involved as contestant in the case and the parties official assigned by the government agrees to do so.

Recommendations	Implemented (Yes, No, Ongoing, Partially)	Descriptions of the actions maintained
		 b) No public servant shall disclose such particulars except in the case of a matter relating to the Government. c) Any public servant who contravenes the above provision shall be prosecuted and if he is found guilty, he may be punished with imprisonment up to six months.
		In addition, the provision 53 of the Commercial Tax Law states;
		"In addition to that all the particulars in the proceedings shall be kept confidential by law, the provision 49 of the income tax law shall also effect in this law as well, regarding disclosure of those confidential information, enforcing the public servant to present those information, summoning the public servant to give evidence."
		In the light of above points, IRD is liable to provide the information that MEITI requested. However, that information couldn't be provided in due course due to the fact that they need to be checked with some internal procedures for better accuracy.
		Customs Department comment:
		It is stated that the Customs Department (CD) didn't submit the implementation status for the Recommendation 7.3 related with the Department in the specified MEITI template in time —before the 6th of November 2015 which was the deadline for submitting the template.
		It was just to fill up the information regarding exports and imports of Gem and Jade Companies, Mining Companies, and Oil and Gas Companies in the template. However, lack of proper details of those companies in the request letter made us difficult in preparing the information necessary for completing the template and thereby causing to delay in submission of those information at that time.
		A customs committee for MEITI has been formed as per the departmental order of 335/2017 dated 21st July 2017, to submit customs information if requested, to represent CD in MEITI meetings, to response to the questions regarding oil and gas, and mining sectors.
		The Director General and members of the customs committee for MEITI hosted a meeting with representatives from the independent auditor group on the 1st of August 2017 as part of the scoping studies visit to Myanmar

Recommendations	Implemented (Yes, No, Ongoing, Partially)	Descriptions of the actions maintained
		for EITI reporting and discussed with them about the information that need to be provided by CD for the report. For the time being, the CD is preparing statistics and information of 1019 Gems and Jade Companies, 1203 Mining Companies and 86 Oil and Gas Companies for the budget year 2014-2015 and 2015-2016 as requested so that those statistics and information can be submitted in time.
		To conclude, the CD is currently working to do timely submission of the implementation status on the recommendations of the first MEITI report and the statistics and information requested.
 Future EITI scope EITI requirement 4 requires the production of comprehensive EITI Reports that include full government disclosure of extractive industry revenues and disclosure of all material payments to government by oil, gas and mining companies. We make the following recommendations which MEITI could consider in this context: Include the production in the reconciliation process; extending the coverage of the Gems and Jade sub-sector revenues by including all revenues collected and not only those received from emporium; and study the possibility to include hydro, forestry, fisheries and others; reconcile revenues collected by SOEs from companies with the transfers made by SOEs to the MoF; extending the coverage of the report by reducing the materiality thresholds and by considering other relevant criteria for Gems, Jade and other minerals; include transportation revenues in the reconciliation scope; and 	Partially	The scope of the second and third Myanmar EITI reports was widen by the inclusion of payments from Gems and Jade sector beyond the emporium and the Oil and Gas transportation companies and by reconciling the production and exports data. We understand that Myanmar is preparing its First EITI forestry report as well.
 disclosure of social expenditures desegregated by project and beneficiary; In setting its annual work plan, MEITI should cover the extractive sector in full 		

Recommendations	Implemented (Yes, No, Ongoing, Partially)	Descriptions of the actions maintained
and consider the progressive extension of the EITI scope.		
Definition of the Beneficial Ownership The 2013 EITI Requirement recommends that beneficial owners of companies which bid for, operate and/or invest in the extractive industries are made public (see below for EITI standard provisions on beneficial ownership). This is a mandatory requirement for government and state owned enterprises, and could become a requirement as from 2016 for private or unlisted public companies, including partners in joint ventures. Myanmar does not currently have a publicly available register of the beneficial owners of the corporate entities that bid for, operate or invest in extractive assets. A brief on the proposed definitions for Beneficial Ownership and Politically Exposed Persons was circulated to Steering Committee members at the MEITI scope validation meeting but has yet to be further discussed at the Committee level. The appropriateness of the beneficial ownership definition proposed in the scoping report needs to be addressed by the MSG on the basis that EITI multi-stakeholders will give their feedback in order to agree the percentage shareholding in a company that a person has to hold or controls in order to qualify as a beneficial owner and take necessary action to implement the beneficial ownership reporting process. The MSG should also agree whether Politically Exposed Persons, who otherwise benefit financially from the company, are also considered to be beneficial owners." In this connexion and after agreeing the BO definition and reporting process, we recommend that MEITI Secretariat should ensure that reporting entities are made aware of the importance of the BO declaration. Particular attention should be given to the ownership of companies which are not owned by listed companies on SOEs. Furthermore, we strongly recommend that training should be provided to companies on SOEs. Furthermore, we strongly recommend that training should be provided to companies on BO reporting requirements. During training, the BO template should be presented an	Partially	 A definition of Beneficial Owners (BO) and Politically Exposed Persons (PEP) has been set up by MSG for the 2nd and 3rd MEITI reports. The extractive companies include in the scope of reconciliation of these reports have requested to disclose information about BO and PEP. However, MSG decided hat this disclosure is voluntary. We noted that all the companies (when applicable) failed to disclose information about BO and PEP in their reporting templates. There is no register of Beneficial Owners in Myanmar. MOGE comment: A consultative workshop was organized in Novotel Hotel on 23rd and 24th of March 2017 and international companies were also invited to submit their expression of interest for the beneficiary ownership. DICA comment: Disclosing the information of an approved investment project at www.dica.gov.mm within 24 hours after the MIC meeting that approved the project, organizing a press conference, uploading investment information by sectors as well as by countries are being conducted. List of companies registered at DICA is also being uploaded in the DICA's website (www.dica.gov.mm). The DICA is coordinating with Mspiral International Design and Web Development Agency for the betterment of the DICA's website thanks to the supports of GIZ. There is no separate section yet at DICA for registering beneficial owners of the cooperate entities. According to provision 38 of the Myanmar Investment Rules (MIR) enacted on 30th March 2017, it is mentioned that an investor needs to submit a summary of proposed investment in which it is a must to include information regarding the investor and any other person holding a significant direct or indirect interest in the investment and provide other information as directed by the

Recommendations	Implemented (Yes, No, Ongoing, Partially)	Descriptions of the actions maintained
along with extractive industry companies engaged in the country to agree a standard format for companies to display, substantiate and update ultimate beneficial ownership information according to EITI Requirement 3.11. For this purpose, the MSG could consider the setting up of a sub-committee in which Civil Society Organisations, regulators, companies, experts and other stakeholders are represented. This committee will allow for an exchange of information on the effectiveness and future developments of disclosure rules		 commission if necessary. The provision 45 of MIR also states that the commission can publish the summary of the proposal for public awareness. In addition, the provision 199 of MIR also calls for publication of an annual report submitted by an investor within three days after submission on the investor's website or DICA's website for public information.
and regulations.		MONREC comment:
		In order to submit a beneficial ownership (BO) road map to the international EITI secretariat office on 31st of December 2015, a road map was drafted in a workshop with the presence of the government, the civil society (MATA), the private sector (MFMA) and Natural Resource Governance Institute (NRGI) on 15th of December 2016 at Royal ACE Hotel in Naypyidaw. The draft BO road map was then reviewed in a two-day review workshop organized at Novotel Hotel in Yangon in last March (23-24 March 2017) by presenting all important stakeholders such as the government, MATA, MFMA and NRGI together with Ms. Gay from EITI secretariat office and Ms. Shona from the World Bank, so as to have the road map finalized. In addition, the ministry is also negotiating with subcommittee and MSG in order to hire a BO Consultant.
Military holding companies		
The EITI Standard requires the disclosure by SOE(s) their quasi-fiscal expenditures such as payments for social services, public infrastructure, fuel subsidies and national debt servicing and to develop a reporting process with a view to achieving a level of transparency commensurate with other payments and revenue streams, and which should include SOE subsidiaries and joint ventures. SOEs are also required to disclose their level of beneficial ownership in mining, oil and gas companies operating within the country's oil, gas and mining sector, including those held by SOE subsidiaries and joint ventures, and any changes in the level of ownership during the reporting period. We understand that the two large military holding companies, UMEHL and MEC, hold important positions in Myanmar's economy, including in the mining and gems sectors. We also understand that these two conglomerates which	On going	 MEC has been selected in the reconciliation scope of the 2014-2015 and 2015-2016 MEITI reports in application of the materiality thresholds described in the Section 4 of this report. Payments received from UMEHL will be included in the report through unilateral disclosure from Government Agencies and SOEs. However, MSG may consider Military Holding companies and their subsidies as specific entities which are risky and therefore should be subject to higher level of scruting, including request to submit an auditors' specific attestation, specific interviews, and / or analysis and auditing of specific transactions within their accounts.

Recommendations	Implemented (Yes, No, Ongoing, Partially)	Descriptions of the actions maintained
report to the Directorates of the Defence Services are organised under laws which provide protections and privileges to state-based companies. We also understand that until 2014, these companies were exempt from certain taxes and contributions applied for private mining companies.		
We recommend to address the issue whether UMEHL and MEC should be treated as SOEs for the next EITI Report and included in the scope, irrespective of the materiality threshold. Accordingly, these companies will be required to disclose:		
• prevailing rules and practices regarding their financial relationship with the government;		
• level of beneficial ownership in mining, oil and gas companies;		
• payments and contribution to the national budget;		
• their quasi-fiscal expenditures such as payments for social services, public infrastructure, fuel subsidies and national debt servicing; and		
 transactions relating to loans or loan guarantees granted to mining, oil and gas companies operating within the country. 		
Publication of statistics and information on the extractive industry		Except the information communicated for the purpose of preparation of the 2 nd and 3 rd MEITI reports, we did note any progress in the publication of
The EITI standard stipulates the disclosure of contextual information and regulations in the extractive industry, including the disclosure of:		contextual information related to the extractive sector by the Government Agencies.
• an overview of the extractive industry in terms of reserves, regions,		MOGE comment:
current structure and size, significant exploration activities etc.;		The Myanmar Investment Commission has already enacted the Myanmar
 contribution to the economy in terms of employment and export levels; 	No	Investment Law, in which how employment shall be done by investors to have a balance between international and local personnel is explained.
 government revenues generated by the extractive industry and funds earmarked for specific programmes / geographic regions and sub- national transfers; and 		Besides, taxes gained from extractive companies and SOEs are being paid to the Ministry of Planning and Finance on a monthly basis as well as an annual basis whereas those facts and figures are also being publicized
 public information on license allocations, register of licensees, beneficial owners, contract terms, etc. 		through CSOs.
Currently, Myanmar EITI Secretariat does not have a comprehensive		MONREC comment:
database including extractive operators, contextual information and statistics on the sector. The contextual information in this report was collected from		The statistics and information regarding the government revenues generated from the extractive industry and funds allocated for separated

Recommendations	Implemented (Yes, No, Ongoing, Partially)	Descriptions of the actions maintained
dispersed sources and meetings held with Government Agencies. Most of the information collected is not available to the public. Some analyses were limited due to the lack of statistics in the sector such as employment.		plans; license allocations and registration; law, related rules, orders and instructions and sample contracts have been sent to Moore Stephens that will do independent reconciliation for the second MEITI reporting. That
We also noted that many figures such as exports and production vary from one source to another (See Section 3.11 of this report).		information will be officially disclosed to the public once through organizing press conferences and launching event. In addition, the website (www.mining.gov.mm) has been being updated with statistics of cadastral
In order to enhance the integrity, accuracy, reliability and accessibility of contextual information, we recommend that MEITI Secretariat, MoM, MoE and CSOs publish contextual information at least annually including: the industry potential, the contribution to the economy, the strategy for the sector, relevant events and facts, current regulations and upcoming changes, amongst others.		mines licensed by the ministry since May 2015.
We also recommend that the MSG assists the EITI Secretariat with adequate resources in order to consider implementing reporting requirements that are similar to the international directives regarding accounting and transparency.		
Register of licenses		
The EITI Standard requires implementing countries to maintain a publicly available register or cadastral system including comprehensive information regarding each of the licenses pertaining to companies covered in the EITI Report. This register should cover the following information:		
i. license holder(s);		
 ii. coordinates of the license area; iii. date of application, date of award and duration of the license; and iv. in the case of production licenses, the commodity being produced. 	On going	The progress on the implementation of unified Mineral Cadastre System is described if the Section 3.3.16 of the report.
We noted that the current permit register has the following weaknesses: i) it is not available online; ii) transfers of mineral rights are not computerised; iv) intensive manual manipulation required to extract the list of licenses; v) licences are not systematically pre-numbered.		
We recommend that the Mining Cadastre ensures that all records are computerised and kept up to date. This would then allow the generation of reports of all licensed operators with relevant details.		

Recommendations	Implemented (Yes, No, Ongoing, Partially)	Descriptions of the actions maintained
An online cadastral system should be installed, which includes information on coordinates of concessions and transfers of mineral rights as well as fees paid. The MoM and the MoE should have official online cadastre maps with details of licences.		
Government accounting systems During the reconciliation work, we noted that government accounting systems are not always set up in such a way that it is easy for Government Agencies to provide information required for EITI purposes and to report on a timely basis. The records in departments and SOEs under the MoF, the MoM and the MoE are kept using manual systems. This made the collection of information time- consuming and prone to error. It also makes management of the information and the control over Government revenues more difficult. Government Agencies do not use Tax Identification Number. Payments are recorded in most cases using companies' names. In several instances, we noted that payments were allocated to the wrong company because the company name was misspelt or because the company name is similar to other companies. This renders the identification of payments per company laborious as payments can be made by other entities on behalf of the company. We recommend that the Government introduces appropriate computerised systems to record and control information relating to taxation and revenues. We also recommend that the Myanmar Tax Authorities (IRD and Customs Department) implement the use of Unique Tax Identification Numbers for all taxpayers in order to avoid unnecessary confusion and mistakes. TIN would also lead to information being reported reliably and efficiently.	Ongoing	Many reforms with relation to the government accounting system are being implemented by the different Government Agencies. These reforms are as follows: IRD comment: A reform process is being undertaken in IRD to have a modern and effective tax management system installed since 2012 with the supports of international organizations such as IMF, World Bank, ADB, ITIC, JICA, OECD and OTA (USA). Two strategies employed in tax reforms include the transformation of taxation system from OAS to SAS, and from current commercial tax system to value added tax system. Similar to other countries, large taxpayer office (LTO) has been set up to enhance transitions towards SAS system since 1st April 2014 and a counsellor from USOTA has been recruited to help the system be in place. Based on the suggestions of international experts from LTO, taxpayer identification numbers (TIN) have been issued using tax revenue management software (TRMS) as taxation software is not yet ready. Likewise, TINs have been granted to medium taxpayers as well from medium tax payer office (MTO). Besides, TINs are being issued to tax payers who want to start using SAS system in accordance with the tax they pay. In order to develop a digital taxation system, IRD is preparing to procure integrated tax administration system (ITAS), which is a commercial off-the-shelf taxation system based on international taxation standards, with the World Bank loan and supports for Myanmar modernization of public financial management project (M-MPFMp) and with the technical expertise being provided by the tax administration and IT experts from the World Bank and IMF. Electronic taxpayer registration system being part of the ITAS, transitions towards the employment of TIN could be properly implemented in accordance with the tax reform plan.

Recommendations	Implemented (Yes, No, Ongoing, Partially)	Descriptions of the actions maintained
		MOGE has started using a computerized accounting system for salary payments and store accounting in the Head Office and the offices in Yangon Region. When the Naypyitaw Head Office uses a computerized accounting system for monthly reporting of cash budget, commercial budget, trial balance, etc., to the higher authorities and in preparing annual balance sheet, field offices can only employ a computerized accounting system for other accounts rather than salary payments and store accounts.
		DICA comment:
		With regard to the introduction of an appropriate computerized system, information of the companies registered at DICA are being recorded using a company registration software developed by Myanmar Information Technology Co., Ltd.
		DICA is coordinating with the ADB to implement an electronic registry system.
		DICA is working closely with Data Focus Co., Ltd. to be able to set up an investment database starting from the budget year 2017-2018.
		In addition, a FDI Pilot Survey is being conducted in order to have a reliable information with the financial supports of EU-ASEAN COMPASS and the technical supports of IMF.
		Capacity building trainings are also being provided to the staff for documentation and database development.
		MONREC comment:
		Since it is planned to include the information about computerized mining cadaster (MCS) that can record all license information in one place in the second MEITI report, the World Bank has committed to support one million dollars for MEITI implementation in 2017-2018. Evidently, the ministry has learnt that one million dollars has now been budgeted by the bank for MCS. At the same time, Mr Morten Larsen, a mining specialist, and Mr. Jesus Jose Artieda, GIS & Cadaster Consultant from the World Bank visited to the ministry in last October 2016 and conducted a pre-feasibility study for a week in order to implement MCS. In addition, Mr. Morten Larsen and Mr. Chorn Nak, a mining cadaster specialist and consultant, visited again and discussed about MCS at the Department of Mines on 8th of August 2017

Recommendations	Implemented (Yes, No, Ongoing, Partially)	Descriptions of the actions maintained
		and subsequently conducted a knowledge sharing workshop on the following day, followed by a meeting with the responsible ministerial officials on 11st. Moreover, the ministry is actively participating in sub- committee and MSG to be able to recruit an international mining cadaster consultant.
 Budget comprehensiveness and transparency The EITI standard requires that the EITI Report should indicate which extractive industry revenues, are recorded in the national budget and whether these include cash or in-kind payments. When revenues are not recorded in the national budget, the allocation of these revenues must be explained. According to the Union budget for the year 2013/2014, the revenues are detailed by source such as revenues from Ministries and department revenues, State Owned Enterprise Revenues and NPT development committee. The Union budget for FY2013/2014 does not show specific line for the extractive sector revenues. Figures mentioned for each ministry or SOEs are detailed by sector or activity and include total revenue collected from all sectors. As a result, we were not able to determine the contribution of the extractive sector in the State revenues. Furthermore, there is extensive use of "other accounts" in the budgetary system in Myanmar. These 'other accounts' are essentially accounts held by ministries and SEEs at the Myanmar Economic Bank (MEB) for management of their own resources. Functioning modalities and use of these accounts were not provided to us. As a result we cannot provide explanation on rules and practices governing transfers of funds between the SOE(s) and the State, retained earnings, reinvestment and third-party financing as requested by Requirement 3.6 of the EITI Standard. In order to improve the transparency and comprehensiveness of the budgetary revenue and whether more information need to be disclosed with regards to "other accounts" in the budgetary to be redefined as normal budgetary revenue and whether more information need to be disclosed with regards to "other accounts" in the budget. 	Partially	The Union Budget Law does not include details related to the revenues from extractive sector and information about the Other Accounts. However, we understand from the below comments from MoPF that these information are included in the Citizens Budget. MoPF comment: The department expressed its receipt (In Cash) and the material collected by (In Kind) from the mineral resource extractive industries in the Current revenue account issued in the annually published Union Budget Law. According to annual Union Budget Law, the revenue of mineral resources extractive industries sector do not mention a specific topic. However, the related revenue & expenditure of mineral resource extractive industries are expressed in details in Citizens Budget (Citizen's Budget) publication which is intended for citizens to ensure open and transparent Budget and to know the revenue of the extractive industries sectors. The status of the purpose of opening OA Account, the opened patterns of OA Account, the expenditures incurred from OA Account, the payments to OA Account are expressed with the title of financial management of State-Owned Enterprises and other information related to accounts published in the Citizen's Budget plan (2016 - 2017) for the clear public understanding. Regarding the recommendation on the revenue from mineral resource extractive industries, it should be separated and should be described with the title of Normal budgetary. Although the revenue of the State-owned enterprises (SEEs) working as the mineral resource extractive industries displayed together, the revenues details of annual current budget submitted to Ministry of Planning and Finance are listed by title of sale revenue, dividends revenues from the service of partnership contract. Budget Department comment: Incomes, either in-cash or in-kind, from the extractive industries gets

Recommendations	Implemented (Yes, No, Ongoing, Partially)	Descriptions of the actions maintained
		published as normal incomes in Union Budgetary Law, which is published every year.
		The yearly published budgetary law hasn't yet elaborated the detailed headings of extractive industries from which the incomes were generated. However, Citizen's Budget, that is published to improve budget transparency by highlighting how extractive industries play a role in nation's income, entails incomes and expenditures regarding those extractive industries.
		To enhance peoples' understanding, information regarding OA Accounts such as the purposes of opening up OA Accounts, the status of those accounts set up so far, the settlement of expenditures from those accounts and how incomes are remitted into the accounts is clearly mentioned with the title namely 'Financial management plan of the State Owned Enterprises (SOE)' in the Citizen's Budget published in 2016-2017.
		With regard to the recommendation 'to make a separate reporting on incomes from extractive industries as normal budget', though the SOEs doing extractive industries illustrate collective incomes in Union's Budgetary Account, they entail separate incomes items such as sale incomes, benefit shares from joint venture and other incomes in the Normal Budgetary Account, that needs to be submitted to the Ministry of Planning and Finance every year.
Enactment of EITI reporting regulations		
EITI is established by the Presidential Decree 99/2012 of December 2012 which formally established EITI and states the Government's intention and commitment to implement EITI.		
However, we understand that the EITI reporting obligations are not covered by any other Law organising the process of collection in the current Legislation. This is one of the main reasons which led to delays to submit EITI reporting templates by some extractive companies and also the lack of contextual information's covering the extractive sector in Myanmar.	No	
We recommend to develop a legal framework for EITI in Myanmar including an EITI law that can be harmonised with existing legislation. The law can		

Recommendations	Implemented (Yes, No, Ongoing, Partially)	Descriptions of the actions maintained
include provisions relating to:		
 reporting obligations for extractive companies and Government Agencies alike, while specifying the level of disaggregation of the data to be submitted; and 		
 a time schedule for updating and publishing forms and instructions and selection of the reporting entities and submission of declarations and completion of all reconciliation work. 		
Allocation of licenses		
The EITI standard requires the disclosure of information related to the award or transfer of licenses pertaining to the companies covered in the EITI Report, including: a description of the process for transferring or awarding the license; the technical and financial criteria used; information about the recipient(s) of the license that has been transferred or awarded, including consortium members where applicable; and any non-trivial deviations from the applicable legal and regulatory framework governing license transfers and awards. The mining legislation does not precise if bidding procedure is to be applied for the award of licences or permits or the application of the principle of "first come, first served". However, the right to the production permit is guaranteed in case of the discovery of a deposit by the holder of prospecting permit. We recommend that the MoM reviews the current legislation to state clearly the process used for awarding licenses and when a round of bidding should be conducted with the highest bidder obtaining the concession. This will ensure transparency and could also generate higher revenues.	Ongoing	We understand that the new Gemstone Law (actually drafted) will include the procedures for awarding licenses for exploration and production. MONREC comment: First come first serve policy is employed in awarding licenses for exploration of minerals. However, an auction system is practised to award licenses if the proposed exploration areas fall into an area with certain mineral reserve, upon which many investors are of interest. On the other hand, according to the provision 25, Section A of the Myanmar Mines Rules (1996), the ministry shall grant a large scale mine production permit if the application is made by a holder of mineral exploration permit. An auction system was once used in awarding licenses for mineral exploration. However, license renewal and awarding of new licenses have been suspended for the time being. On the other hand, the ministry is planning to include the procedures for awarding licenses for exploration and production in the new gemstone rules that is currently being formulated.
Confidentiality provisions in PSCs The model PSC used by MOE contains confidentiality provisions preventing public disclosure of information relating to Oil & Gas operations by both parties (MOGE and the operators). This issue was addressed by the MOGE before the reconciliation stage by providing to each company selected in the scope a letter of consent allowing them to disclose information about the	Yes	MOGE comment: MoEE will disclose confidential contract information once both parties (MOGE and its contractors) agree to do so even though PSCs between them usually contains confidentiality provisions preventing public disclosure of contract information. The MOEG also provided that information when the first MEITI report was being prepared.

Recommendations	Implemented (Yes, No, Ongoing, Partially)	Descriptions of the actions maintained
amounts paid to MOGE and the MoF However, over the long term such provisions should be amended to allow disclosure for EITI purposes and include an EITI reporting obligation on the operators and MOGE. These amendments should be considered for the forthcoming contracts and those currently being negotiated.		
Strengthening transparency at the subnational level We understand that there is no regulation or procedure allowing the distribution of extractive revenues to region/states and local population in Myanmar. We also understand that the influence of illegal mining in the regions is particularly problematic in terms of negative health impacts and environmental effects, poor safety standards and monitoring, and in some cases human rights violations. In order to strength transparency and promoting good governance in extractive sector, we recommend to review the mining regulation in order to setup a fair revenue sharing mechanism of extractive revenues between central and local level. It is also useful to reflect the establishment of subnational EITI units in mining regions/states such us Mandalay and Magway regions and Rakhine and Shan states. This process can provide a valuable forum for dialogue at the state/regional level on the distribution/collection of extractive revenues and environmental and social issues associated with the extractive industries. We also recommend the involvement of General Administration Department (GAD) in local resource management, which can further improve local efforts to increase transparency.	Ongoing	MONREC comment: The Table 2-F of the 2008 constitution defines the rights of state and regional governments and those have been enacted in the provision 6 and 10 of the amended Myanmar Mines Law (2015). The Law Amending Myanmar Gemstones Law Rules is currently being discussed at the Hluttaws and the ministry is trying to enact a new mine rules.

APPENDICES

Appendix 1: Extractive companies profile

Appendix 1.a. Oil and Gas

No.	Company	Registry Number	Establishm ent date	Core business activities	Secondary business activities	Capital	Certified FS	Auditor Name
1	Petronas Carigali Hong Kong Ltd (PCML)	21 FC of 1991-92	33462	Petroleum Exploration / Production	N/A	USD 338.5 Million	YES	U Hla Tun & Associates Limited
2	TOTAL	24FC-1992-1993	3/11/1992	Oil & Gas	N/A	N/C	Yes	U Hla Tun & Associate
3	Daewoo International Corporation	1 FC / 2002-2003	17 June 2002	Exploration, Production and Transportation of Oil and Gas	N/A	N/A	N/C	N/C
4	Goldpetrol Co Ltd	177 FC 97-98	1/4/1998	Exploration and Production of Crude Oil	N/A	1000 USD	Yes	Daw Winn Htay
5	MPRL E&P Pte Ltd	No. 24 FC	07 August 2000	N/A	N/A	Nil (There is no initial capital as MPRL E&P is branch company.)	Yes	Khin Su Htay & Associates Limited
6	Nippon Oil	N/C	N/C	N/C	N/C	N/C	N/C	N/C
7	PTTEP International Ltd.	84 FC	19.10.1995	To carry out Exploration and Production of Crude Oil and Natural Gas	N/A	THB 20,000,000	Yes	U Hla Tun & Associates Limited
8	ONGC Videsh Ltd	66FC/2014-2015	25th April 2014	N/A	N/A	50,000,000,000 Rupee		U HLA TUN AND ASSOCIATES LTD
9	Gail JJ India Ltd	L40200DL1984GOI0 18976	16.08.1984	Natural Gas	N/C	N/A	Yes	U Hla Tun & Associates Ltd
10	Korea Gas Corporation	N/C	N/C	N/C	N/C	N/C	N/C	N/C
11	Unocal Myanmar Offshore Co., Ltd	Unocal Myanmar Offshore Co., Ltd.	9FC of 1994-1995	34445	Oil & Gas	N/A	N/C	YES
12	Petronas Carigali Myanmar Inc (PCMI)	16 FC of 2011-2012	9/19/2011	Petroleum Exploration / Production	N/A	USD 5,050,000	Yes	U Hla Tun & Associates Limited
13	Geopetrol International Holding Inc	415FC	41320	N/C	N/C	100000USD	YES	Stuart Smith
14	Jubilant Oil & Gas Pte.Ltd	N/C	N/C	N/C	N/C	N/C	N/C	N/C
15	PTTEP South Asia Ltd	173 FC	01.11.2012	To carry out Exploration and Production of Crude Oil and Natural Gas	N/A	USD 50,000	Yes	U Hla Tun & Associates Limited
16	IsTech Energy EP5 Pte	231FC	11/26/2012	Exploration and Production of Crude Oil and Natural Gas	N/C	19,5Million USD	YES	Stuart Smith
17	Asia Orient International Ltd	N/C	N/C	N/C	N/C	N/C	N/C	N/C
18	CNPC International Ltd	5FC	8/9/2002	N/C	N/C	N/C	YES	Stuart Smith
19	SNOG Pte Ltd	44 FC/2012-13	41096	Shale Oil Produced from Oil Shale	N/C	N/C	YES	Stuart Smith
20	Eni Myanmar BV	N/C	12/2/2013	Exploration & Production of Crude Oil and Natural Gas	N/A	100,000Eur	YES	UTW
21	Central Asia Oil and Gas (CAOG) Pte. Ltd	1250 FC 2014-2015	42082	Exploration & Production of Crude Oil and Natural Gas	N/A	73 890 USD	Yes	Thida & Partners Ltd
22	Pacific Hunt Energy Corporation	BC0907646	April 2011	Oil & Gas Exploration	Other Activities related to Oil &	13 899 883 CAD	N/A	N/A

Gas Exploration 23 Bashneft International B.V 786/2014 41874 Oil and Gas USD 28,000,000 24 Brunei National Petroleum Co 786/2014 8/23/2014 Oil & Gas N/A USD 28,000,000 25 Petrovietnam Exploration Production Corporation N/C N/C N/C N/C N/C 26 Oil India Ltd N/C N/C N/C N/C N/C 27 Ophir Myanmar Ltd 1070 FC/2014-2015 42033 Exploration & Production of Cride Oil a& Natural Gas N/A USD 10,000,000	Yes	Win Thin & Associates Win Thin &
24 Brunei National Petroleum Co 786/2014 8/23/2014 Oil & Gas N/A USD 28,000,000 25 Petrovietnam Exploration Production Corporation N/C N/C N/C N/C N/C 26 Oil India Ltd N/C N/C N/C N/C N/C 27 Ophir Myanmar Ltd 1070 FC/2014-2015 42033 Exploration & Production of Cride Oil a& Natural Gas N/A USD 10,000,000		Associates
25 Petrovietnam Exploration Production Corporation N/C N/C N/C N/C 26 Oil India Ltd N/C N/C N/C N/C 27 Ophir Myanmar Ltd 1070 FC/2014-2015 42033 Exploration & Production of Cride Oil a& Natural Gas N/A USD 10,000,000	Yes	Win Thin 8
25 Corporation N/C N/C N/C N/C N/C 26 Oil India Ltd N/C N/C N/C N/C N/C 27 Ophir Myanmar Ltd 1070 FC/2014-2015 42033 Exploration & Production of Cride Oil a& Natural Gas N/A USD 10,000,000		Associates
27 Ophir Myanmar Ltd 1070 FC/2014-2015 42033 Exploration & Production of Cride Oil N/A USD 10,000,000	N/C	N/C
27 Opnir Myanmar Lto 1070 FC/2014-2015 42033 a& Natural Gas N/A USD 10,000,000	N/C	N/C
Exploration & Production of Crude Oil	Yes	Myanmar Vigour & Associates Limited
28 Barlanga Myanmar Pte. Ltd. 1249 FC 2014-2015 3/19/2015 and Natural Gas N/A 89 390 USD	Yes	Thida & Partners Ltd
29 Shell Myanmar Energy Pte.Ltd 669FC/2014-2015 41906 Crude Oil and Natural Gas Exploration and Production N/A 34 091 138 USD	Yes	UTW Limited
30 BG Exploration & Production Myanmar Pte. 127FC/ 2015-2016 Ltd. (YGN) 5/12/2015 Crude Oil and Natural Gas Exploration and Production N/A 763 890 USD	Yes	UTW Limited
31 Woodside Energy (Myanmar) Pte. Ltd. 680FC/2013-2014 41607 Exploration and Production of Crude N/C N/C	YES	EY
32 CFG Energy Pte.Ltd. N/C N/C N/C N/C N/C N/C	N/C	N/C
33 Reliance Industries Ltd N/C N/C N/C N/C N/C N/C	N/C	N/C
34 Statoil Myanmar Pte. Ltd. 116FC/2015- 2016(YGN) N/C N/C N/C N/C N/C	N/C	N/C
35 Tap Energy Pte. Ltd. N/C N/C N/C N/C N/C N/C	N/C	N/C

Source: information provided by Extractive companies NA: Not Applicable

NC: Not communicated

Appendix 1.b. Oil and Gas transportation

No	Company	Registry Number	Establishme nt date	date Core business activities bu		Capital	Certifie d FS	Auditor Name
1	Andaman Transportation Limited (ATL)	13FC	9/8/2011	Exploration and Production of Crude Oil and Natural Gas	N/C	62500USD	Yes	U HIa Tun & Associates Limited
2	Moattama Gas Transportation Company (MGTC)	121FC-1995-1996	15/12/1995	Oil & Gas	N/A	N/C	N/C	N/C
3	Taninthayi Pipeline Company (TPC)	72 FC of 1997- 1998	7/17/1997	Petroleum Exploration / Production	N/A	USD 100,000	Yes	U Hla Tun & Associates Limited
4	South-East Asia Gas Pipeline Co (SEAGP)	17FC	40622	N/C	N/C	200,000US D	Yes	EY
5	South East Asia Crude Oil Pipeline Co, Ltd (SEACOP)	N/C	N/C	N/C	N/C	N/C	N/C	N/C

Source: information provided by Extractive companies

NA: Not Applicable

NC: Not communicated

Appendix 1.c. Gems and Jade

N°	Company	Registry Number	Founding date	Core business activities	Secondary business activities	Capital	Certified FS	Auditor Name
1	Great Genesis Gems Co; Ltd.	978/2005-2006	8/26/2005	GEMS AND JWEWLLERY	Business of culturing, production and selling of pearls	3000000000	Yes	Daw Thant Myat Win
2	Sein Lom Taung Tan Gems Ltd.	1273 of 1996-1997	10/25/1996	N/C	N/C	50000000Ks	Yes	Daw Hla Than
3	Wai Aung Gabar Gems Co; Ltd.	696/2005-2006	7/18/2005	JADE	no	110500000Ks	Yes	Focus Consulting Group Ltd.
4	Ayar Jade Co; Ltd.	92 /2009-2010	5/5/2009	JADE	no	100,000,000	Yes	U Sein Kyaw Win
5	Shwe Pyi Tha Gems Trading & Faceting	KHA-3313/SALA/CHAN AYE THAR SAN	10/12/1995	N/C	N/C	N/C	Yes	Daw Win San
6	Kyaing International Gems	872/2007-2008	11/15/2007	N/C	N/C	5000000	Yes	Daw Thant Myat Win(Focus Consulting Group Ltd
7	Linn Lett Win Yadanar Gems	7/2000-2001	4/1/2000	GEMS AND JWEWLLERY	no	2000000000k s	Yes	Ngwe Inzaly Audit Firm
8	Richest Gems Co;Ltd.	1047/2007-2008	11/23/2007	GEMS AND JWEWLLERY	no	16,050,00	Yes	Daw Thant Myat Win /Focus Consulting Group (Audit Firm)
9	Myat Yamon Gems Co;Ltd.	1043/1995-1996	12/29/1996	JADE	no	1,370,100,00 0 Kyats	Yes	Ngwe Inzaly (Audit Firm)
10	Yadanar Taung Tann Gems	787/2000-2001	8/28/2000	N/C	N/C	1000 Lakhs	Yes	Win Group
11	Khin Zaw Aung & Brothers Gems & Jewellery	1117/2007-2008	11/30/2007	GEMS AND JWEWLLERY	no	5000000Ks	N/C	N/C
12	Yar Za Htar Ne Gems Co;Ltd.	1999/2010-2011	1/11/2011	N/C	N/C	500000000ks	Yes	U Zaw Lwin
13	Kachin National Development	938/1995-1996	12/27/2005	JADE	no	100000000ks	yes	Than Than Win & Associates
14	Myanmar Imperial Jade	NO.919 / 1996-1997	9/13/1996	JADE	no	50000000Ks	Yes	OFFICE OF THE COMMANDER-IN-CHIEF (ARMY) (ACCOUNTS DEPARTMENT)
15	Myo Nwe Gems & Jewellery	432/1999-2000	7/12/1999	JADE	no	1,200,000,00 0 Kyats	0	Ngwe Inzaly (Audit Firm)
16	Shining Star Light Gems & Jewellery	220/2004-2005	5/13/2005	JADE	no	3500000000 Kyats	0	Daw Khin Thinn Kyu(B,com CPA)
17	Khun Pa-Oh Gems & Jewellery	1311/1995-1996	1/29/1996	N/C	N/C	100,000,000	Yes	DAW AYE THIDA (NGWE INZALY AUDIT FIRM)
18	Kan Pwint Oo	792/2002-2003	3/12/2003	JADE	no	Kyats- 500,000,000	Yes	U Zin Wai
19	Green Comet Gems	1114 / 2006-2007	11/28/2006	N/C	N/C	15000000(Ky ats)	Yes	Daw Khin Thinn Kyu (B.com, CPA)
20	Thi Raw Mani Gems & Jewellery	363/ 1995-1996	11/14/1995	N/C	N/C	32000000ks	Yes	KHAING WIN B.COM.C.P.A,D.B.L,D.M.L.DII
21	Myanma Seinn Lei Aung Gems	1675/1999-2000	3/6/2000	N/C	N/C	102,200,00M MK	N/C	N/C
22	Nay La Pwint Gems Co; Ltd.	927/1995-1996	12/27/1995	Jade and Gems	no	14400000- (Kyats)	Yes	Daw San Kyi
23	Myanmar Win Gate Gems & Jewellery Mining	636 / 2007 - 2008	10/10/2007	JADE	no	95,000,000 KS	N/C	N/C
24	Khaing Lon Gems Co;Ltd.	1811/2005-2006	12/29/2005	Business of production of gemstone	Business of culturing, production and selling of pearls	1000000000k s	Yes	Daw Thant Myat Win
25	Chaow Brothers Gemstone	462(1995 - 1996)	11/20/1995	GEMS AND JWEWLLERY	Trading	5000000Ks	Yes	Ma Khin Thin Kyu
26	Kyay Lin	88 / 2000-2001	4/19/2000	N/C	N/C	Ks. 70,00,000	N/C	N/C

N°	Company	Registry Number		Founding date	Core business activities	Secondary business activities	Capital	Certif FS	i Au	litor Name
27	Jade Mountain Gems Co;Ltd.	203/2000-2001		5/12/2000	JADE	no	1597050000k s	Yes	U SUN TUN	
28	Phyo Thiha Kyaw Gems	990/2006-2007		11/15/2006	JADE	no	1208600000	Yes	U SAN TUN	
29	Silver Elephant Gems	NO.190/2001-2002		5/28/2001	N/C	N/C	50000000	Yes	Focus Consulting G	roup Limited
30	YadanarYaungChi Gems Co,Ltd	67/2008-2009		4/8/2008	N/C	N/C	N/C	N/C	N/C	
31	Myanmar Sithu Jewellery	448/95-96		11/17/1995	GEMS AND JWEWLLERY	no	500000000ks	Yes	Daw Nyunt Nyunt Y	i
32	Pang Huke Duwa Co; Ltd.	469/1995-1996		11/20/1995	N/C	N/C	40,000,000 MMK		D Tin Tin Kyaw	
33	Kyay Sin Phyu	4361/2012-2013		1/17/2013	JADE	no	5000000(Kyat s)	Yes	Daw Khin Thin Kyu	
34	SEIN THURA SAN GEMS COMPANY	1137 / 2006-2007		4/12/2005	Gem Production (Mining)	No	51,000,000ks	Yes	U Zin Wai (Zin and	Friend Audit Firm)
35	Lucky Star	1215 / 2004-2005		12/3/2004	Raw Jade Excavation	No	2550000000 (Kyats)	yes	Daw Khin Thin Kyu	
36	San Taw Win Gems & Jewellery	No-310/2005-2006		6/20/2005	N/C	N/C	500,000,000 ks	Yes	Daw Sandar Win	
37	Yadanar Kaung Kin Gems &JewelleryCoLtd		137	2010-2011	JADE	Trading	Ks 10,000,000,0 00	Yes	Daw San Kyi	
38	Mega Stone Co;Ltd		941	6/26/1905	Gems and Jade	No	5000000	No	N/A	
39	Yadanar San Shwin Gems Co., Ltd	1188/2000-2001		3/13/2001	N/C	N/C	100000000ks	Yes	Daw Win San	
40	Golden Wallet Jewellery Co.,Ltd	620 / 2005-2006		7/11/2005	N/C	N/C	1651200000 (Kyats)	Yes	Daw Khin Thin Kyu	
41	SHWE BYAIN PHYU CO		786	3/13/2003	N/C	N/C	N/C	yes	U Zaw Lwin	
42	NILAR YOMA TRADING	1297 / 1995-1996		1/29/1996	N/C	N/C	60100000	No	N/A	
43	Myanma Gon Yi Gems & Jewellery	N/C		N/C	N/C	N/C	N/C	N/C	N/C	
44	Ayar Yadanar			12/12/1996	Jade Business	No	601000000	Yes	U Zaw Lwin	
45	Kaung Myat Thukha	780/2014-2015		5/19/2014	Gems	no	5000000	Yes	FOCUS CONSULT	ING GROUP LTD
46	Unity Gems Co;Ltd.	1259/1995-1996		1/24/1996	JADES	no	Ks-5,000,000	Yes	FOCUS CONSULT	ING GROUP LTD.
47	Thiha & Three Brothers Gems & Jewellery	307/2003-2004		9/11/2003	Jade	no	161000000	Yes	U Zin Wai	
48	Emerald Garden	701/2011-2012		6/8/2011	Jade Production	no	100 millions	Yes	Kyu Kyu Win & Ass	ociates Services Co.,Ltd.
49	Shwe Gaung Gaung Gems		1385	2/6/1996	GEMS AND JWEWLLERY	no	1000000000k s	Yes	Daw Aye Thidar(NO	WE INZALY AUDIT Firm)
50	Green Light Treasure Co.,Ltd		397	6/20/2066	N/C	N/C	95000000KS		Daw Thant Myat W	n
51	Xie Family	742/1994-1995		10/13/1994	JADE	no	100 millions ks	Yes	Kyu Kyu Win & Ass	ociates Services Co.,Ltd.

Source: information provided by Extractive companies

NA: Not Applicable

NC: Not communicated

Appendix 1.d. Other minerals

N°	Company	Registry Number	Founding date	Core business activities	Secondary business activities	Capital	Certified FS	Auditor Name
1	San Na DiCo. Ltd.	NC	NC	NC	NC	NC	NC	NC
2	Myanmar CNMC Nickel Co; LTD	NO.4FC/2008-2009	2008.09.2 3	ferronickel production	NA	855.996million US\$	Yes	Sein Pwint Thit Group ACCOUNTING,AUDITING& CONSULTANCY COPMPANY LIMITED
3	Ruby Dragon Mining Co., Ltd.	1427/2005-2006	10/10/200 5	Antimony, Gold, Gypsum Mir	lina	86100000 Kyat	Yes	U Kyaw Nyunt
4	Thein Than Mining Co.,Ltd.	19632	2/17/2006	N/C	N/C	N/C	No	N/A
5	Shwe Sapar Mining Co.,Ltd.	685/2005-2006	7/18/2005	N/C	N/C	N/C	Yes	San Kyi B.Com (Q)
6	Cornerstone Resources Myanmar Co.	8FC/2000- 2001(01.06.2000)	01.06.200 0	Mineral Exploration and Feasibility studies leading To Zinc Mining and Processing	N/A	20664869,78 USD	Yes	Focus Consulting Group Ltd;
7	Myanmar Golden High Land Mining Co.,Ltd.	1544/2004-2005	2/8/2005	N/C	N/C	20000000Ks	No	No
8	Win Myint Mo Industries Co.,Ltd.	1928/2007-2008	8/25/2008	Mining	NA	100,000,000 Kyats	Yes	Win Group Certified Accountants
9	Ngwe Yi Pale Mining Co., Ltd	1299/2004-2005	22.12.200 4	Crown Cement	Sin Shwe Li Sugar	K.2,055,000,000		Daw Kyu Kyu Win ,Kyu Kyu Win & Associates Services Co., Ltd.
10	Shwe Taung Mining Co., Ltd.	1363/2005-2006	10/5/2005	Paluzawa Coal Mine, Kalay I	District, Sagaing Division	50000000MMK	Yes	
11	Tha Byu Mining Co.,Ltd	1117/2000-2001	15.2.2001	Mining - Antimony Ore	N/A	K.60,000,000	Yes	Thaung Aye and Associates
12	Myanmar Golden Point Family Co.,Ltd	1955 / 1996-1997	2/24/1997	Gold Mining	NA	K 1,000,000,000	Yes	Maung Maung Hteik & Associates
13	Myanmar Economic Corporation	N/A	2002	Gypsum	N/A	210546246.3	Yes	
14	Max Myanmar Co., Group.	1230/2007-2008	9/24/2007	Cement Production	Mining	1,000,000,000 Kyats	Yes	Myanmar Vigour Group
15	Than Taw Myat	1593/2009-2010	2/1/2010	Cement Manufacturing	Limestone Mine	143484.00 Million k	Yes	U Than Aung, B.Com(A.A),C.P.A, HGP, Certified Public Accountant and Auditor
16	Myanmar Yang Tse Copper Ltd	461/2011	3/18/2011	Mining , Mineral Processing and Marketing of Cathode copper	NA	USD 10 million	Yes	Stuart Smith & Allan
17	Swan Min Htet Mining Co;Ltd	1270/2009-2010	12/1/2009	N/C	N/C	N/C	N/C	N/C
18	Sea Sun Mining Production & Marketing Co.,Ltd	565/2004-2005	7/23/2014	Mining	Marketing	51000000.00Ks	Yes	Yee Noo(Ausit Law Firm
19	Eastern Mining Co.,Ltd	(64 / 2007 - 2008)	6/19/2007	Mining (Tin & Tungsten)	DOC Distribution (Day Old Chick)	Ks. 50,000,000	Yes	Focus Consulting group Itd
20	National Prosperity Gold Production Group Ltd.	4327 (2011-2012)	3/15/2012	Gold Mining	N/C	10000000000 kyats	yes	Focus Consulting Group Limited (Auditor and Financial Consultants)
21	Shwe Moe YanCo., Ltd.	2653/2010-2011	3/24/2011	God	N/C	14,629,541,302 MMK	Yes	Royal Treasure Audit Firm (Daw Khin Than Oo)
22	Eternal Mining Co., Ltd	974 / 2006-2007	13.11.200 6	Mining-Gold	NA	K 7,500,000,000	Yes	Maung Maung Hteik & Associates

N°	Company	Registry Number	Founding date	Core business activities	Secondary business activities	Capital	Certified FS	Auditor Name
23	Geo Asia Industrial and Mining Co., Ltd.	(80/2006-2007)	2006/2007	Gold Mining	NA	NA	NA	NA
24	Myanmar Pongpipat Co.,L td	10FC/1999-2000	8/12/1999	Mining - Tin Concentrates	N/A	K.6000,000	Yes	Daw Than Than Win
25	Delco Co.,Ltd	No-556 / 2007-2008	25.9.2007	Mining - Tin & Tungsten Production	Mining - Tin & Tungsten Export	K.500,000,000	Yes	Focus Consulting Group Ltd.
26	Kayar Mine Production Co., Ltd	762/2002-2003	28-2-2002	Mining -Tin-Tungsten Scheelite mixed concentrate	N/A	K.52040000	yes	Commander-in- chief(Armry)Account Dept
27	Ye Htut Kyaw Mining Co.,Ltd	1229/2009-2010	11/24/200 9	N/C	N/C	500,000,000 ks	YEs	Commander-in- chief(Armry)Account Dept
28	A&A, Natural Resources Development Co,Lt d	279of1993-1994	7/1/1993	Minning	Tin&Tungsten	100000000ks	Yes	Ngwe Inzaly Audit Firm

Source: information provided by Extractive companies

NA: Not Applicable

NC: Not communicated

Appendix 2: Legal ownership

Appendix 2.a. Oil and Gas

N°	Company	N°	Name/Entity	Level of ownership	Nationality of the owner	Stock exchange quotations (yes/no)	Stock exchange	Owner (if the company's shares are not quoted)
1	Petronas Carigali Hong Kong Ltd	1	PC (Myanmar) Holding Limited	100%	Hong Kong	No	N/A	N/C
	(PCML)	2	PETRONAS International Corporation Limited	0%	Malaysia	No	N/A	N/C
2	TOTAL	1	Total E&P Myanmar	100%	French	Yes	Paris	N/A
3	Daewoo International Corporation	1	POSCO DAEWOO Corporation	100%	N/C	N/C	N/C	N/C
4	Goldpetrol Co Ltd	1	Goldwater Company Limited	60%	Indonesia	Yes	Subsidiary of Interra Resources Limited which is listed in SGX	N/C
		2	North Petrol Operating Inc.	40%	China	No	N/A	N/C
5	MPRL E&P Pte Ltd	1	MPRL E&P Pte Ltd.	100%	British Virgin Island	N/A	N/A	N/C
6	Nippon Oil	N/ C	N/C	N/C	N/C	N/C	N/C	N/C
7	PTTEP International Ltd.	N/ C	N/C	N/C	N/C	N/C	N/C	N/C
8	ONGC Videsh Ltd	1	ONGC Videsh Limited	97%	Indian	No	N/A	N/C
0		2	M&S Limited	3%	Myanamar	No	N/A	N/C
9	Gail JJ India Ltd	1	Government of India	56%	Indian	N/A	N/A	N/C
Ū		2	Public + GDR, ADR	44%	N/C	N/C	N/C	N/C
10	Korea Gas Corporation	1	KOREA GAS CORPORATION	100%	N/C	N/C	N/C	N/C
11	Unocal Myanmar Offshore Co., Ltd	1	Chevron Global Ventures, Ltd.	100%	Bermuda	No	N/A	N/C
12	Petronas Carigali Myanmar Inc (PCMI)	1	PETRONAS International Corporation Limited (PICL)	100%	Malaysia	No	N/C	N/C
13	Geopetrol International Holding Inc	N/ C	N/C	N/C	N/C	N/C	N/C	N/C
14	Jubilant Oil & Gas Pte.Ltd	N/ C	N/C	N/C	N/C	N/C	N/C	N/C
15	PTTEP South Asia Ltd	N/ C	N/C	N/C	N/C	N/C	N/C	N/C
16	IsTech Energy EP5 Pte	N/ C	N/C	N/C	N/C	N/C	N/C	N/C
17	Asia Orient International Ltd	N/ C	N/C	N/C	N/C	N/C	N/C	N/C

N°	Company	N°	Name/Entity	Level of ownership	Nationality of the owner	Stock exchange quotations (yes/no)	Stock exchange	Owner (if the company's shares are not quoted)
18	CNPC International Ltd	1	CNPC International Ltd	100%	China	N/C	N/C	N/C
19		1	Gouvernment of Myanmar	15%	N/C	N/C	N/C	N/C
	SNOG Pte Ltd	2	SNOG Pte.Ltd	80%	N/C	N/C	N/C	N/C
		3	Singapore UPR Pte.Ltd. China	5%	N/C	N/C	N/C	N/C
20	Eni Myanmar BV	N/ C	N/C	N/C	N/C	N/C	N/C	N/C
21		1	Johannes H. Braakman	2%	Netherlands	N/A	N/A	N/C
	Central Asia Oil and Gas (CAOG) Pte. Ltd	2	David Brian Walker	1%	United Kingdom	N/A	N/A	N/C
	Fle. Llu	3	Thomas Joeph Kelly	1%	Republic of Ireland	N/A	N/A	N/C
		4	Berlanga Int'l Pte Ltd	96%	Singapore	N/A	N/A	N/C
22	Pacific Hunt Energy Corporation	1	Peter Laurence Dalrymple	9%	USA	N/A	N/A	N/C
		2	Grant Mogens Petersen	4%	Canada	N/A	N/A	N/C
		3	Holloman Value Holdings, LLC	20%	USA	N/A	N/A	N/C
		4	LPD Investments Ltd.	6%	USA	N/A	N/A	N/C
		5	Canaccord Genuity Corp.	5%	Canada	N/A	N/A	N/C
23	Bashneft International B.V	N/ C	N/C	N/C	N/C	N/C	N/C	N/C
24	Brunei National Petroleum Co	1	Ministry of Finance Inc	100%		N/A	N/A	N/C
25	Petrovietnam Exploration Productio Corporation	n	N/C	N/C	N/C	N/C	N/C	N/C
26	Oil India Ltd	N/ C	N/C	N/C	N/C	N/C	N/C	N/C
27	Ophir Myanmar Ltd	1	Ophir Energy Plc	100%	UK	Yes	London Stock Exchange	N/C
28	Barlanga Myanmar Pte. Ltd.	1	Johannes H. Braakman	2%	Netherlands	N/A	N/A	N/C
		2	David Brian Walker	1%	United Kingdom	N/A	N/A	N/C
		3	Thomas Joeph Kelly	0%	Republic of Ireland	N/A	N/A	N/C
		4	Berlanga Int'l Pte Ltd	97%	Singapore	N/A	N/A	N/C
29	Shell Myanmar Energy Pte.Ltd	1	Royal Dutch Shell plc	100%	The Netherlands	Yes	Amsterdam, London, New York	N/C
30	BG Exploration & Production Myanmar Pte. Ltd.	1	Royal Dutch Shell plc	100%	The Netherlands	Yes	Amsterdam, London, New York	N/C
31	Woodside Energy (Myanmar)	1	Woodside Energy (Myanmar) Pte Ltd	100%	Singapore	no	N/A	N/A
31	Pte. Ltd.	2	Woodside Energy Holdings Pty Ltd	100%	Australia	no	N/A	N/A

N/ C

N°	Company	N°	Name/Entity	Level of ownership	Nationality of the owner	Stock exchange quotations (yes/no)	Stock exchange	Owner (if the company's shares are not quoted)
		3	Woodside Energy Ltd	100%	Australia	no	N/A	N/A
		4	Woodside Petroleum Ltd	100%	Australia	Yes	Australian Stock Exchange (ASX)	N/A
32	CFG Energy Pte.Ltd.	N/ C	N/C	N/C	N/C	N/C	N/C	N/C
33	Reliance Industries Ltd	N/ C	N/C	N/C	N/C	N/C	N/C	N/C
34	Statoil Myanmar Pte. Ltd.	N/ C	N/C	N/C	N/C	N/C	N/C	N/C
35	Tap Energy Pte. Ltd.	N/ C	N/C	N/C	N/C	N/C	N/C	N/C

Appendix 2.b. Oil and Gas transportation

N°	Name/Entity	Level of ownership	Nationality of the owner	Stock exchange quotations (yes/no)	Stock exchange	Owner (if the company's shares are not quoted)
	N/C	N/C	N/C	N/C	N/C	N/C
1	TEPM	31.24%	French	Yes	Paris	N/C
2	UGVL	28.26%	American	Yes	America	N/C
3	PTTEPI	25.50%	Thai	Yes	Thailand	N/C
4	MOGE	15.00%	Myanmar	No	N/C	N/C
1	PC Myanmar (Hong Kong) Limited	10.91%	Hong Kong	No	N/A	N/C
2	Myanma Oil and Gas Enterprise	20.45%	Myanmar	No	N/A	N/C
3	Nippon Oil Exploration (Myanmar)	19.32%	Japan	No	N/A	N/C
4	PTTEP International Limited	19.32%	Thailand	No	N/A	N/C
5	PETRONAS Carigali Myanmar III Inc	30.00%	Cayman Islands	No	N/A	N/C
		N/C	N/C	N/C	N/C	N/C
DP)	N/C	N/C	N/C	N/C	N/C	N/C
	1 2 3 4 1 2 3 4	N/C 1 TEPM 2 UGVL 3 PTTEPI 4 MOGE 1 PC Myanmar (Hong Kong) Limited 2 Myanma Oil and Gas Enterprise 3 Nippon Oil Exploration (Myanmar) 4 PTTEP International Limited 5 PETRONAS Carigali Myanmar III Inc	N°Name/EntityownershipN/CN/C1TEPM2UGVL2UGVL3PTTEPI25.50%4MOGE1PC Myanmar (Hong Kong) Limited1PC Myanmar (Hong Kong) Limited2Myanma Oil and Gas Enterprise3Nippon Oil Exploration (Myanmar)4PTTEP International Limited5PETRONAS Carigali Myanmar III IncN/C	NName/Entityownershipthe ownerN/CN/CN/C1TEPM31.24%French2UGVL28.26%American3PTTEPI25.50%Thai4MOGE15.00%Myanmar1PC Myanmar (Hong Kong) Limited10.91%Hong Kong2Myanmar (Hong Kong) Limited10.91%Hong Kong3Nippon Oil Exploration (Myanmar)19.32%Japan4PTTEP International Limited19.32%Thailand5PETRONAS Carigali Myanmar III Inc30.00%Cayman IslandsN/CN/CN/C	N°Name/EntityLevel of ownershipNationality of the ownerexchange quotations (yes/no)N/CN/CN/CN/C1TEPM31.24%FrenchYes2UGVL28.26%AmericanYes3PTTEPI25.50%ThaiYes4MOGE15.00%MyanmarNo1PC Myanmar (Hong Kong) Limited10.91%Hong KongNo2Myanma Oil and Gas Enterprise20.45%MyanmarNo3Nippon Oil Exploration (Myanmar)19.32%JapanNo4PTTEP International Limited19.32%ThailandNo5PETRONAS Carigali Myanmar III Inc30.00%Cayman IslandsNo/	N°Name/EntityLevel of ownershipNationality of the ownerexchange quotations (yes/no)Stock exchangeN/CN/CN/CN/CN/C1TEPM31.24%FrenchYesParis2UGVL28.26%AmericanYesAmerica3PTTEPI25.50%ThaiYesThailand4MOGE15.00%MyanmarNoN/C1PC Myanmar (Hong Kong) Limited10.91%Hong KongNoN/A2Myanma Oil and Gas Enterprise20.45%MyanmarNoN/A3Nippon Oil Exploration (Myanmar)19.32%JapanNoN/A4PTTEP International Limited19.32%ThailandNoN/A5PETRONAS Carigali Myanmar III Inc30.00%Cayman IslandsNoN/AN/CN/CN/CN/CN/CN/C

Appendix 2.c. Gems and Jade

No.		Company	N°	Nam		Level of ownership	Nationality of the owner	Stock exchange quotations (yes/no)	Stock exchange	
1	1	Daw Nang Saw Htwe		100% Myanmar	No	No				
2	1	U YAN CHIN SEIN		21% Myanmar	No	No				
			2	DAW ZU HWAM			14%	Myanmar	No	No
			3	DAW AYE KYU			7%	Myanmar	No	No
			4	U LAN PIYN SITE			14%	Myanmar	No	No
			5	U PYIN SHO			14%	Myanmar	No	No
			6	U THEIN AUNG			1%	Myanmar	No	No
			7	U KYAW SOE TUN			4%	Myanmar	No	No
			8	DAW KHIN THET OO			4%	Myanmar	No	No
			9	DAW THAN THAN SW	E		21%	Myanmar	No	No
3	1	Daw Htet Hteet Wai		23% Myanmar	No	No				
			2	U Lee Kyone Yin @ U	Myat Htwe		0%	Myanmar	No	No
			3	U Sai Yee			0%	Myanmar	No	No
			4	U Sai Shen Twee			23%	Myanmar	No	No
			5	Daw Let Let Wai			17%	Myanmar	No	No
			6	Daw Nway Nway Hlain	3		17%	Myanmar	No	No
			7	Daw Yu Yu San			21%	Myanmar	No	No
4	1	ဦးလဖိုင္ညြန္ဆာ	2	90% Myanmar ဦးေအာရတန္န	No	No	10%	Myanmar	No	No
5	1	DAW SAN SAN	-	25% Myanmar	No	No	1070			
	-		2	U KYAW KYAW ZIN			25%	Myanmar	No	No
			3	U THAN AUNG			5%	Myanmar	No	No
			4	DAW KHIN KHIN CHA	W LWIN		20%	Myanmar	No	No
			5	U TIN AUNG SOE			5%	Myanmar	No	No
			6	U ZAR NI OO			20%	Myanmar	No	No
6	1	KYAING SAN SHWE		80% Myanmar	No	No		,		
			2	,			20%	Myanmar	No	No
7	1	Dr. Tun Kyi		50% Myanmar	No	No		,		
			2	Daw Kyi Kyi Aye (a) Da			50%	Myanmar	No	No
8	1	U Hla Htoo (Managing Director)		50% Myanmar	No	No				

No.	Company	N°	Nam		Level of ownership	Nationality of the owner	Stock exchange quotations (yes/no)	Stock exchange	
		2	U Kyaw Thu (Director)			30%	Myanmar	No	No
		3	Daw Ye Ye Myint (Dire	ector)		10%	Myanmar	No	No
		4	U Aung Aung (Director)			10%	Myanmar	No	No
9	1 U Chit Sein		40% Myanmar	No	No				
		2	U Kyaw Oo			25%	Myanmar	No	No
		3	U Khin Maung Myint			25%	Myanmar	No	No
		4	U Tin Myint			10%	Myanmar	No	No
10	1 U Thet Naing		20% Myanmar	No	No				
		2	U Than Myint			16%	Myanmar	No	No
		3	U Sai Lu Htwe			14%	Myanmar	No	No
		4	U Shwe Myint Than			14%	Myanmar	No	No
		5	U Chit Han			13%	Myanmar	No	No
		6	U Maung Kyay			12%	Myanmar	No	No
		7	U Khin Aung			10%	Myanmar	No	No
11	Khin Zaw Aung & Brothers Gems & Jewellery (*)	1	U Tin Win			1%	Myanmar	No	No
		2	U Khin Zaw Aung			1%	Myanmar	No	No
			Daw Chein Yu Yin			48%	Myanmar	No	No
			Daw Nan Lee			25%	Myanmar	No	No
			Daw Yan Shinn May			15%	Myanmar	No	No
			Daw Hla Hla Khaing			5%	Myanmar	No	No
			Fu Chan @ U San Mau	ng		5%	Myanmar	No	No
12	U Aike Chwin		80% Myanmar U Kyaw Myint	No	No	20%	Myanmar	No	No
	U Ma Htu Naw	13%	Myanmar No		No				
	U Lahpai Zaw	13%	Myanmar No		No				
	U Zaw Seng	13%	Myanmar No		No				
13	U La Bang Gu Ra	22%	Myanmar No		No				
10	U Da Ban Nodele	11%	Myanmar No		No				
	U Hla Tun @ U Hla Tung	8%	Myanmar No		No				
	U Kaung Kwe Pinn @ U Shwe Myint	8%	Myanmar No		No				
	U tu ja	8%	Myanmar No		No				

No.	Company	N°		Name/Entity					Nationality of the owner	Stock exchange quotations (yes/no)	Stock exchange
	U Gum Dan Du	0%	Myanmar	No		No					
14		3%	Myanmar	No		No					
15	MYANMA ECONOMIC HOLDINGS LTD	100%	Myanmar	Yes	NI-	N	1-				
15	U Khin Maung Myint		70% Myanma	r	No	Ν	10	28%		No	No
			Daw Lily Myint						Myanmar		No
16	Daw Nan Lin Lin Tun	98%	U Nay Aung	No		No		2%	Myanmar	No	NO
10	Daw Nan Lin Lin Tun		Myanmar U Aung Aung Myi			INO		1%	Muonmor	No	No
			U Nyi Nyi	iit				1%	Myanmar Myanmar	No	No
			U Myint Ko					0%	Myanmar	No	No
17	N/C		Myanma	r	No	N	lo	0 78	Wyanna	NO	NO
18	Kan Pwint Oo		U SHOUK SHAN	1	NO	IN		50%	Myanmar	No	No
			DAW MYA SEIN					10%	Myanmar	No	No
			U MIN LWIN					19%	Myanmar	No	No
		U CHIT HTWE						10%	Myanmar	No	No
		DAW WIN WIN KHAING						0%	Myanmar	No	No
		DAW WIN WIN KYI						2%	Myanmar	No	No
		DAW KHIN KHIN HTWE						2%	Myanmar	No	No
		DAW KHIN KHIN HTWE DAW HMWAY KHAYAY						0%	Myanmar	No	No
			U SHOUK HOUN					4%	Myanmar	No	No
			DAW TIN TIN SH					2%	Myanmar	No	No
			DAW KHAING KH		20			2%	Myanmar	No	No
19	Daw Nan Lin Lin Tun		98% Myanma		No	N	lo		,		
			U Aung Ko Latt					2%	Myanmar	No	No
20	U HTUN THEIN@ U TUN TUN	56%	e e	No		No			,		
			DAW WAI WAI					18%	Myanmar	No	No
			U TUN SEIN					0%	Myanmar	No	No
			U ZAW TUN NAIN	١G				6%	Myanmar	No	No
		U ZAW TUN WAI						6%	Myanmar	No	No
		U ZAW TUN AUNG						6%	Myanmar	No	No
			DAW THAZIN HT	UN				6%	Myanmar	No	No

No.	Company	N°	Name	e/Entity		Level of ownership	Nationality of the owner	Stock exchange quotations (yes/no)	Stock exchange
21	U Si Thu Myat	0%	Myanmar	No	No				
		U Thei	n Shwe			0%	Myanmar	No	No
		U Hla V	Win			74%	Myanmar	No	No
			Thandar			26%	Myanmar	No	No
22	U Aik Pang [Managing Director]	38%	Myanmar	No	No				
		U Sai I	Noom Lone [Dired	ctor]		8%	Myanmar	No	No
		Daw M	lyint Myint Win [D	irector]		15%	Myanmar	No	No
			Lin Phoo [Director	r]		8%	Myanmar	No	No
		U Aik I	<pre>Kwin [Director]</pre>			7%	Myanmar	No	No
		U Sat I	Ko (a) U Ba Shwe	[Director]		7%	Myanmar	No	No
		U Tun	Myint [Director]			7%	Myanmar	No	No
			Pee [Director]			10%	Myanmar	No	No
23	U KYAW THIHA	40% Mya		1	No				
			NWAY EI EI ZIN			20%	Myanmar	No	No
		DAW 1	THIRI SWE			20%	Myanmar	No	No
		DAW N	NU NU SWE			20%	Myanmar	No	No
24	U Thiha Aung	100%	Myanmar	No	No				
25	U Chaow Yin Htone	60%	-	No	No				
			n Naing Win			35%	Myanmar	No	No
			_in Tun			5%	Myanmar	No	No
26	Kyay Lin	U MAL	JNG LAY			50%	Myanmar	No	No
			IK KWYE			10%	Myanmar	No	No
			EIK TUN _A HTAW			10%	Myanmar	No	No
		LU @	DAW YIN YIN			10%	Myanmar	No	No
			NILAR AUNG			10%	Myanmar	No	No
			AUNG			10%	Myanmar	No	No
27	U SEIN WIN		Myanmar	No	No				
			HIN THAN KYI			37%	Myanmar	No	No
			W WIN			1%	Myanmar	No	No
			SHWE			1%	Myanmar	No	No
28	DAW KHIN THAN KYI	95%	Myanmar	No	No				

$\begin to the term of term of the term of term o$	No.	Company	N°	N	lame/Entity		Level of ownership	Nationality of the owner	Stock exchange quotations (yes/no)	Stock exchange
U THEIN ZAW U YONE SHWE DAW YIN YIN 0% DAW YIN YIN Mo DE DAW YIN YIN No DE DAW YIN YIN No DE DAW YIN YIN No DE DE NIC No DE SU Manara No No No No 29 NIC NC NC NC NC NC NC 31 U Wang Shan Layan @ U Khin Maung Soe 33% Mammar No No No No 32 N/C NC NC NC NC NO No 32 N/C U Chit Khin Maung Soe 33% Manara No No No 32 N/C U SiThu No No No No 32 N/C U Chit Khing No No No 32 N/C 2% Myanmar No No NC NC 2% Myanmar No NC NC 2% Myanmar No No 32 N/C NC 1% Myanmar No No NC				U SEIN WIN			3%	Myanmar	No	No
I U VONE SHWE 0% Myanmar No No 29 N/C N/C N/C N/C N/C N/C N/C 30 N/C N/C N/C N/C N/C N/C N/C 31 U Wang Shan Lyan No No No No 20 K/AN N/C N/C N/C N/C N/C N/C 20 U/Kin Maung Soe 33% Myanmar No No No 20 Chiti Lwin Oo Luin No No No No 20 U Chiti Lwin Oo Luin No No No No 32 N/C 29% Myanmar No No No 32 N/C 29% Myanmar No No No 34 N/C NC 24% Myanmar No No 35 N/C 15 Myanmar No				U KAUNG SI THU			2%	Myanmar	No	No
DAW YIN YIN NC NC NC NC NC NC NC 29 NC NC NC NC NC NC 30 NC NC NC NC NC 31 UWang Shan Lyan 0 NC NC NC 32 QU Khin Maung Soe 3% Mannar No No 33 Mannar No No No 40 Chit Livin Oo U Chit Livin Oo U Chit Livin Oo QU Chit Oo Luun T% Myannar No No 40 U SIThu U SIThu T% Myannar No No No 32 NC 29% Myannar No No No NC 10 NC 116 Myannar No No NC NC 116 Myannar No No No NC NC 116 Myannar No No No NC NC <td< td=""><td></td><td></td><td></td><td>U THEIN ZAW</td><td></td><td></td><td>0%</td><td>Myanmar</td><td>No</td><td>No</td></td<>				U THEIN ZAW			0%	Myanmar	No	No
29 N/C N/C N/C N/C N/C 30 N/C N/C N/C N/C 31 Wang Shan Lyan @ U Khin Maung Soe 33% Myanmar No No 32 Mganmar No Mo No No 33 Wang Shan San Aye 50% Myanmar No No 34 U SiThu 50% Myanmar No No 35 N/C 29% Myanmar No No No 36 N/C 29% Myanmar No No No 37 N/C 29% Myanmar No No No 38 N/C 29% Myanmar No No No 39 N/C 29% Myanmar No No No 10 N/C 29% Myanmar No No No 10 N/C 16 Myanmar No No No 11 Myanmar No No No No No No				U YONE SHWE			0%	Myanmar	No	No
30 NC NC NC NC NC NC 31 Wang Shar Lyan @U Khin Maung Soe 33% Myanmar No No No 34 @U Khin Maung Soe 33% Myanmar No No No 9 Wang Shar Lyan @U Chit Win Oo @U Chit Oo Lwin U SiThu 7% Myanmar No No 32 N/C 29% Myanmar No No No 32 N/C 29% Myanmar No No No N/C 1% Myanmar No No N/C 1% Myanmar No No N/C <td></td> <td></td> <td></td> <td>DAW YIN YIN</td> <td></td> <td></td> <td>0%</td> <td>Myanmar</td> <td>No</td> <td>No</td>				DAW YIN YIN			0%	Myanmar	No	No
31 UWang Shan Lyan @ U Khin Maung Soe 33% Myanmar No No No 32 Myanmar NC 50% Myanmar Myanmar No No 32 N/C 29% Myanmar No No No 32 N/C 29% Myanmar No No No 32 N/C 29% Myanmar No No No NC 29% Myanmar No No No No NC 22% Myanmar No No No No NC NC 22% Myanmar No No No NC NC 22% Myanmar No No No NC NC 1% Myanmar No No No NC NC 1% Myanmar N	29	N/C	N/C	N/C	N/C	N/C				
31 @ U Khin Maung Soe 33% Myanmar No No Daw San San Aay Daw San San Aay 0 Myanmar No No U Chit Loo Luvin 7% Myanmar No No U Chit Khaing 3% Myanmar No No 32 N/C 29% Myanmar No No NC 29% Myanmar No No No NC 25% Myanmar No No No NC 1% Myanmar No No No NC	30		N/C	N/C	N/C	N/C				
Baw San San Aye U Chit Lwin OG @U Chit Oa Lwin 50% Myanmar No No 0 Si Thu 7% Myanmar No No 0 U Si Thu 7% Myanmar No No 10 Chit Khaing 7% Myanmar No No 32 N/C 29% Myanmar No No N/C 29% Myanmar No No No N/C 24% Myanmar No No No N/C 1% Myanmar No No No	31			33% Myanmar	No	No				
Visitinu 7% Myanmar No No 32 N/C 29% Myanmar No No N/C 29% Myanmar No No No N/C 29% Myanmar No No No N/C 22% Myanmar No No N/C 24% Myanmar No No N/C 2% Myanmar No No N/C 1% Myanmar No				Daw San San Aye			50%	Myanmar	No	No
J Chit Khaing 3% Myanmar No No 32 N/C 29% Myanmar No No N/C 29% Myanmar No No No N/C 24% Myanmar No No N/C 2% Myanmar No No N/C 1% Myanmar No No Momar Daw Waing Waing Myint 40% Myanmar No Daw Pyone Thandar 0 No				@U Chit Oo Lwin			7%	Myanmar	No	No
32 N/C 29% Myanmar No No N/C 22% Myanmar No No N/C 24% Myanmar No No N/C 24% Myanmar No No N/C 5% Myanmar No No N/C 2% Myanmar No No N/C 2% Myanmar No No N/C 1% Myanmar No No More N/C 1% Myanmar No No More Daw Waing Waing Myint Daw Myanmar No No No Mung Anar No No No No No				U SiThu			7%	Myanmar	No	No
34 U Yone Sein 10 10 10 10 10 10 10 10 10 10 10 11 10 10 10 10 10 10 12 10 10 10 10 10 10 10 12 10 10 10 10 10 10 10 10 12 10<				U Chit Khaing			3%	Myanmar	No	No
N/C 24% Myanmar No No N/C 5% Myanmar No No N/C 2% Myanmar No No N/C 1% Myanmar No No Daw Pyone Thandar 0 Myanmar No No Daw Pyone Thandar 0	32	N/C		29% Myanmar	No	No				
N/C 5% Myanmar No No N/C 2% Myanmar No No N/C 1% Myanmar				N/C			22%	Myanmar	No	No
N/C 2% Myanmar No No N/C 1% Myanmar No No N/C 14% Myanmar No No N/C Daw Waing Waint 40% Myanmar No No Daw Pyone Thandar 30% Myanmar No No No J U Yone Sein 49% Myanmar No No No Daw Yin Mon Myint @ Daw San San Nyo 49% Myanmar No No No Daw Yin Yin Daw Yin Yin 2% Myanmar No No <td></td> <td></td> <td></td> <td>N/C</td> <td></td> <td></td> <td>24%</td> <td>Myanmar</td> <td>No</td> <td>No</td>				N/C			24%	Myanmar	No	No
NC 1% Myanmar No No N/C 14% Myanmar No No J Myanmar No No No No J J Myanmar No No No No J J Myanmar No No No No No J J Myanmar No				N/C			5%	Myanmar	No	No
NC 1% Myanmar No No N/C 14% Myanmar No No N/C Daw Waing Waing Myint 40% Myanmar No No Daw Pyone Thandar Daw Waing Aung No No No No No J U Yone Sein 49% Myanmar No No No No Daw Yin Mon Myint @ Daw San San Nyo Aley Myanmar No No No Daw Yin Yin 2% Myanmar No				N/C			2%	Myanmar	No	No
N/C 1% Myanmar No No N/C Daw Waing Waing Myint 40% Myanmar No No N/C Daw Pyone Thandar 30% Myanmar No No Daw Pyone Thandar 0 No No No No J U Yone Sein Mganmar No No No No Daw Yin Mon Myint @ Daw San San Nyo Mganmar No No No Daw Yin Yin Yin 2% Mganmar No No Lucky Star U Sai Myo Myint 1% Mganmar No				N/C			1%	Myanmar	No	No
N/C 1% Myanmar No No N/C 14% Myanmar No No 33 Kyay Sin Phyu Daw Waing Waing Myint 40% Myanmar No No 34 U Yone Sein 49% Myanmar No No No 34 U Yone Sein 49% Myanmar No No No Jaw Yin Mon Myint @ Daw San San Nyo 49% Myanmar No No No Jaw Yin Yin 2% Myanmar No No No No Jaw Yin Yin Yin 2% Myanmar No No No Jaw Yin Yin Yin 2% Myanmar No No Jaw Yin Yin Yin 2% My				N/C			1%	Myanmar	No	No
N/C 14% Myanmar No No 33 Kyay Sin Phyu Daw Waing Waing Myint 40% Myanmar No No 34 Daw Pyone Thandar 30% Myanmar No No 34 U Yone Sein 49% Myanmar No No 34 U Yone Sein 49% Myanmar No No Daw Yin Mon Myint @ Daw San Nyo 49% Myanmar No No Daw Yin Yin 2% Myanmar No No 35 Lucky Star U Sai Myo Myint 25% Myanmar No				N/C			1%	Myanmar	No	No
33 Kyay Sin Phyu Daw Waing Waing Myint 40% Myanmar No No Daw Pyone Thandar 00% Myanmar No No No U Aung Aung 0 Myanmar No No No 34 U Yone Sein 49% Myanmar No No No Daw Yin Mon Myint @ Daw San San Nyo 49% Myanmar No No No Daw Yin Yin 2% Myanmar No No No 35 Lucky Star U Sai Myo Myint 25% Myanmar No No				N/C			1%	Myanmar	No	No
Nya marNoNoDaw Pyone Thandar30%MyanmarNoNoU Aung Aung30%MyanmarNoNo34U Yone Sein49%MyanmarNoNoDaw Yin Mon Myint @ Daw San San Nyo49%MyanmarNoNoDaw Yin Yin2%MyanmarNoNo35Lucky StarU Sai Myo Myint25%MyanmarNoNo				N/C			14%	Myanmar	No	No
Baw Pyone Thandar 30% Myanmar No No U Aung Aung 0 Myanmar No No No U Yone Sein 49% Myanmar No No No No Daw Yin Mon Myint @ Daw San San Nyo 49% Myanmar No No No Daw Yin Yin 2% Myanmar No No No San Yin Yin 1% 2% Myanmar No No San Yin Yin 1% 1% No No No No San Yin Yin 1% 1% No No <t< td=""><td>33</td><td>Kyay Sin Phyu</td><td></td><td>Daw Waing Waing</td><td>Myint</td><td></td><td>40%</td><td>Myanmar</td><td>No</td><td>No</td></t<>	33	Kyay Sin Phyu		Daw Waing Waing	Myint		40%	Myanmar	No	No
34 U Yone Sein 49% Myanmar No No Daw Yin Mon Myint @ Daw San San Nyo 49% Myanmar No No Daw Yin Yin 2% Myanmar No No 35 Lucky Star U Sai Myo Myint 25% Myanmar No				Daw Pyone Thanda	r		30%	Myanmar	No	No
Daw Yin Mon Myint @ Daw San San Nyo 49% Myanmar No No Daw Yin Mon Myint @ Daw San San Nyo 49% Myanmar No No Daw Yin Yin 2% Myanmar No No 35 Lucky Star U Sai Myo Myint 25% Myanmar No				U Aung Aung			30%	Myanmar	No	No
Daw Yin Yin2%MyanmarNoNo35Lucky StarU Sai Myo Myint25%MyanmarNoNo	34	U Yone Sein	49%	Myanmar	No	No				
Daw Yin Yin2%MyanmarNoNo35Lucky StarU Sai Myo Myint25%MyanmarNoNo				Daw Yin Mon Myint	@ Daw San Sar	n Nyo	49%	Myanmar	No	No
35 Lucky Star U Sai Myo Myint 25% Myanmar No No					-	-	2%	Myanmar	No	No
	35	Lucky Star		U Sai Myo Myint			25%		No	No
				U Nyi Nyi			25%	Myanmar	No	No

No.	Company	N°	Name/Entity		Level of ownership	Nationality of the owner	Stock exchange quotations (yes/no)	Stock exchange
		U Aung Aung My	int		25%	Myanmar	No	No
		Daw Yin Yin			12%	Myanmar	No	No
		U Yone Shwe			12%	Myanmar	No	No
36	Daw Tin Moe Khine	44% Myanma	ar No	No				
		Daw Aye Aye Wi	n		11%	Myanmar	No	No
		U Tun Aung			22%	Myanmar	No	No
		Daw Yan Lin May	/		11%	Myanmar	No	No
		U Yan Kwal Kyar	1		11%	Myanmar	No	No
37	U Kyaw Tun Naing	100% Myanmar	No	No				
		U Sai Wan Hlaing	3		0%	Myanmar	No	No
		Daw Yee Yee			0%	Myanmar	No	No
38	U Min Naing	63% Myanma	ar No	No				
		Daw Hla Hla Myii	nt		8%	Myanmar	No	No
		U Than Zaw			28%	Myanmar	No	No
		U Dur Bahadu			0%	Myanmar	No	No
		U Aye			0%	Myanmar	No	No
39	San Hlaing	79% Myanmar	No	No				
		Yi Yi Cho			2%	Myanmar	No	No
		Phone yu Kyauk	@ Aye Aye		19%	Myanmar	No	No
40	U Sai Myo Myint	98% Myanma	ar No	No				
		U Myint Ko			1%	Myanmar	No	No
		U La Mai			1%	Myanmar	No	No
41	N/C	Myanma	ar No	No				
42	U Aung Ko Win	42% Myanma	ar No	No				
		Daw Nan Than H	twe		33%	Myanmar	No	No
		Daw Nang Lang	Kham		25%	Myanmar	No	No
43	N/C	Myanmar	No	No				
44	Ayar Yadanar	U Soe Win			100%	Myanmar	No	No
		U Kyaw Swar Oo			0%	Myanmar	No	No
_		U Kyaw Thuya O	0		0%	Myanmar	No	No
45	U Tun Kyi	11% Myanmar	No	No				

No.	Company	N°	Name/Entity		Level of ownership	Nationality of the owner	Stock exchange quotations (yes/no)	Stock exchange	
		U Hla	Myint			11%	Myanmar	No	No
		U Sa	<i>w</i> Lin			11%	Myanmar	No	No
		Daw	Wai Wai Htwe			33%	Myanmar	No	No
		Daw	Kyi Kyi Htwe			33%	Myanmar	No	No
46	U Tin Tun @ Kyan Ein Htee	40%	6 Myanmar	No	No				
		Daw	Nan Aye Htwen			60%	Myanmar	No	No
47	U THIHA OO	95% My	anmar No		No				
		U HT	IN AUNG SAN			1%	Myanmar	No	No
		U TH	URA TUN			1%	Myanmar	No	No
		U WI	00 /			1%	Myanmar	No	No
		U CH	IT NYAN			3%	Myanmar	No	No
48	U Tin Maung	29%	6 Myanmar	No	No				
		Daw	Shwe Cynn			29%	Myanmar	No	No
		Daw	Myint			29%	Myanmar	No	No
		U Kya	aw Kyaw Tun			12%	Myanmar	No	No
49	U Chit Lwin	54%	6 Myanmar	No	No				
		U Tha	an Htay(a)U Maung	g Maung		24%	Myanmar	No	No
		Daw	Hmawe Hmawe			13%	Myanmar	No	No
		U Au	ng Thwin Lay			7%	Myanmar	No	No
		U Sha	ay Reh			1%	Myanmar	No	No
		U My	int Aung			1%	Myanmar	No	No
50	U Yone	53%	6 Myanmar	No	No				
		Daw	Pe			42%	Myanmar	No	No
		Daw	Moe			5%	Myanmar	No	No
51	Xie Family (*)	U Tin	Maung			20%	Myanmar	No	No
		U Ma	ung Gyi			20%	Myanmar	No	No
		Daw	Myint			20%	Myanmar	No	No
		Daw	Shwe Cynn			20%	Myanmar	No	No
		Daw	Law Kyein			12%	Myanmar	No	No
		U Kya	aw Kyaw Tun			8%	Myanmar	No	No

No.	Company	N°	Name/Entity	Level of ownership	Nationality of the owner	Stock exchange quotations (yes/no)	Stock exchange	Owner (if the company's shares are not quoted)
1	San Na DiCo. Ltd.	N/C	N/C	N/C	N/C	N/C	N/C	N/C
2	Myanmar CNMC Nickel Co; LTD (*)	1	CNMC Nickel Co., Ltd.	100%	China	Yes	N/C	N/C
3	Ruby Dragon Mining Co., Ltd.	1 2 3 4 5 6 7 8 9 10 11 12 13 14 15 16 17 18 19 20 21 22	U Nay Win Tun (a) U Nay Win Swe U Ye Myat Thu Daw Aye Aye Myint Daw Myint Myat Thu U Min Myat Thu U Khin Zaw U Maung Maung Naing U Zaw Weik U Win Naing U Zaw Weik U Win Naing U Zaw Lay Myint U Nay Soe Kyaw U Wunna Aung U Myint Thein U Khun Tun Kyaw U Sai San Tit U Khin Maung Than U Ye Min Htut U Tun Win U Tun Aung U Min Thein Htike U Sai Tin Tun Aung U Min Thein Htike	$\begin{array}{c} 33.66\% \\ 13.40\% \\ 10.05\% \\ 10.05\% \\ 10.05\% \\ 1.68\% \\ 1.68\% \\ 1.68\% \\ 1.68\% \\ 1.68\% \\ 1.68\% \\ 1.68\% \\ 1.68\% \\ 1.67\% \\ 1.67\% \\ 1.67\% \\ 1.67\% \\ 1.67\% \\ 1.67\% \\ 1.67\% \\ 1.67\% \\ 0.67\% \\ 0.33\% \\ 0.67\% \\ 0.67\% \end{array}$	Myanmar Myanmar	No No No No No No No No No No No No No N	No No No No No No No No No No No No No N	N/C N/C N/C N/C N/C N/C N/C N/C N/C N/C
4	Thein Than Mining CO.,LTD	N/C	N/C	N/C	N/C	N/C	N/C	N/C
5	Shwe Sapar Mining Co.,Ltd.	N/C	N/C	N/C	N/C	N/C	N/C	N/C
6	Cornerstone Resources Myanmar Co.	N/C	N/C	N/C	N/C	N/C	N/C	N/C
7	Myanmar Golden High Land Mining Co.,Ltd.	1 2 3 4	U T Khun Myat U Myo Thu U Khun Htee Seng U L seng Khun	49.80% 49.20% 0.60% 0.40%	Myanmar Myanmar Myanmar Myanmar	No No No No	No No No	N/C N/C N/C N/C
8	Win Myint Mo Industries Co.,Ltd (*)	1 2 3	U Maung Kyay U Than Myint U Ye Htut	15% 23% 2%	Myanmar Myanmar Myanmar	No No No	No No No	N/C N/C N/C

Appendix 2.c. Other minerals

No.	Company	N°	Name/Entity	Level of ownership	Nationality of the owner	Stock exchange quotations (yes/no)	Stock exchange	Owner (if the company's shares are not quoted)
		4	U Naylin	2%	Myanmar	No	No	N/C
		5	Daw Aye	2%	Myanmar	No	No	N/C
		6	U Kyaw Thar	3%	Myanmar	No	No	N/C
		7	U Kyaw Myint	3%	Myanmar	No	No	N/C
		8	NHC	51%	Myanmar	No	No	N/C
		1	U Thein Myint @ Kyaung Hpin	43.55%	Chinese	No	No	N/C
		2	U Myint Shein	29.20%	Chinese	No	No	N/C
		3	U Kyaw Shein	6.81%	Chinese	No	No	N/C
9	NgweYi Palae Mining Co.,Ltd (*)	4	U Tun Win	6.81%	Chinese	No	No	N/C
5	Ngwerrr alae Minning Co.,Etd ()	5	Ushin Si @ U Hla Win	4.87%	Chinese	No	No	N/C
		6	U Shwe @ Khin Maung Swe	4.87%	Chinese	No	No	N/C
		7	U Sein Myo Aung	1.95%	Burmese	No	No	N/C
		8	Daw Khin Khin Myint	1.95%	Chinese	No	No	N/C
10	Shwe Taung Mining Co., Ltd.	1	Shwe Taung Development Co.,Ltd	0.88	Myanmar	No	No	N/C
10	Criwe rading Mining CO., Etc.	2	U Aung Zaw Naing	0.08	Myanmar	No	No	N/C
		3	U Chan Mya	0.04	Myanmar	No	No	N/C
11			Dr.Tun Min Latt	83.33%	Myanmar	No	No	N/C
	Tha Byu Mining Co.,Ltd (*)		Dr. Win Min Soe	16.50%	Myanmar	No	No	N/C
			U Win Maung	0.17%	Myanmar	No	No	N/C
12		1	U Khin Maung Myint	0%	Myanmar	No	No	N/C
		2	Daw Shwe Ou	28%	Myanmar	No	No	N/C
	Myanmar Golden Point Family Co.,	3	U Kyaw Shwe	14%	Myanmar	No	No	N/C
	Ltd.	4	U Kyaw Ngwe	14%	Myanmar	No	No	N/C
	Etd.	5	Daw Theint Theint Swe	28%	Myanmar	No	No	N/C
		6	U Maung Maung Latt	14%	Myanmar	No	No	N/C
		7	U Kyaw Nyunt	0%	Myanmar	No	No	N/C
13	Myanma Economic Corporation		N/C	N/C	N/C	N/C	N/C	N/C
		1	Max (Myanmar) Co. Ltd	80%	Myanmar	No	No	N/C
		2	M.Y Associate Co.,Ltd	10%	Myanmar	No	No	N/C
14	Max Myanmar Industry Co;.,Ltd (*)	3	U Zaw Zaw (a) U Pho Zaw	10%	Myanmar	No	No	N/C
17		4	U Soe Tint	0%	Myanmar	No	No	N/C
		5	U Ohn Kyaw (a) U Aye Twin	0%	Myanmar	No	No	N/C
		6	Daw Htay Htay Khine	0%	Myanmar	No	No	N/C
15	THAN TAW MYAT CO,LTD	1	U Sai Myo Thant	5%	Shan	No	No	N/C

No.	Company	N°	Name/Entity	Level of ownership	Nationality of the owner	Stock exchange quotations (yes/no)	Stock exchange	Owner (if the company's shares are not quoted)
		2	U Tun Tun Oo	84%	Chinese	No	No	N/C
		3 4	U Kyaw Oo U Toe Lone	5% 5%	Chinese	No	No	N/C
16	Myanmar Yang Tse Copper Limited	4 Yang Tse I			Myanmar ng Kong NO	No	No N/C	N/C
10	Swan Min Htet Mining Co;Ltd	N/C	N/C	N/C	N/C	N/C	N/C	N/C
17	Sea Sun Star	N/C	N/C	N/C	N/C	N/C	N/C	N/C
10		1	U Khine Lin	40%	No	No	No	N/C
19	Eastern Mining Co., Ltd	2	Daw Jan Yon Lee @ Daw Khin Shwe	40%	No	No	No	N/C
	3 • <i>i</i>	3	U Kyaw Htoo Lin	20%	No	No	No	N/C
		1	U Soe Htun Shein	N/C	N/C	N/C	N/C	N/C
		2	U Thiha Zaw Lynn	N/C	N/C	N/C	N/C	N/C
20	National Prosperity Gold Production	3	Daw Nandy Lynn	N/C	N/C	N/C	N/C	N/C
20	Group Ltd.	4	U Khaing Zaw Lynn	N/C	N/C	N/C	N/C	N/C
		5	Daw Nan Tit Phoung	N/C	N/C	N/C	N/C	N/C
		6	U Aung Moe	N/C	N/C	N/C	N/C	N/C
		7	U Kyaw Min Naing	N/C	N/C	N/C	N/C	N/C
21		1	U Kyaw Aung	47%	Myanmar	No	No	N/C
	Shwe Moe Yan Co.,Ltd	2	U Kyaw Sein	35%	Myanmar	No	No	N/C
	Chiwe Moe Tan OO.,Eld	3	U KYAW WIN LWIN	17%	Myanmar	No	No	N/C
		4	Daw Myint Myint Aye	0%	Myanmar	No	No	N/C
		5	U San Win OO	0%	Myanmar	No	No	N/C
22		1	U Maung Ko	34%	Myanmar	No	No	N/C
	Eternal Mining Co., Ltd (*)	2	U Sai Maung Aye	17%	Myanmar	No	No	N/C
	0 , ()	3	U Aik Shan	33%	Myanmar	No	No	N/C N/C
23		4	U Maung Maung Latt U MYINT OO	16% 15%	Myanmar MYANMAR	No No	No No	N/C N/C
23		2	U AUNG KYAW SINT	10%	MYANMAR	No	No	N/C
	Geo Asia Industrial and Mining Co.,	3	U THAN HTEIK AUNG	15%	MYANMAR	No	No	N/C
	Ltd.	4	U THEIN OO	10%	MYANMAR	No	No	N/C
	Ltd.	5	U BO BO KYAW	10%	MYANMAR	No	No	N/C
		6	U WIN NAING TUN	40%	MYANMAR	No	No	N/C
24		1	Mr. Sompong Chaltanpipt	55%	Thailand	No	No	N/C
	Myanmar Pongpipat Co.,L td (*)	2	Mr. Kriangkrai Chavaltanpipat	20%	Thailand	No	No	N/C
		3	Ms. Sirima Chavaltanpipat	25%	Thailand	No	No	N/C
			•••					

No.	Company	N°	Name/Entity	Level of ownership	Nationality of the owner	Stock exchange quotations (yes/no)	Stock exchange	Owner (if the company's shares are not quoted)
		1	U Ding Ying	70%	Myanmar	No	No	N/C
25	Delco Co.,Ltd (*)	2	U Ying Bawm	20%	Myanmar	No	No	N/C
		3	Daw Hkaw Win	10%	Myanmar	No	No	N/C
26	Kayar Mine Production Co., Ltd	1	UMEHL	100%	N/C	N/C	N/C	N/C
27	Ye Htut Kyaw Mining Co.,Ltd	1	ҮНКМ	100%	N/C	No	No	N/C
		1	U Min Din	54%	N/C	N/C	N/C	N/C
		2	U Aung Thein	12%	N/C	N/C	N/C	N/C
		3	U Maung Maung Lwin	6%	N/C	N/C	N/C	N/C
28	A&A Natural Resources Development Co.,Ltd	4	U Khin Maung Nyo	6%	N/C	N/C	N/C	N/C
	00.,Eld	5	U Mya Thaung	8%	N/C	N/C	N/C	N/C
		6	U Tint Lwin	6%	N/C	N/C	N/C	N/C
		7	U Aung Zaw Moe	6%	N/C	N/C	N/C	N/C

Appendix 3: Adjustments to Oil & Gas Sub-sector

Appendix 3.1. Extractive company adjustments

The adjustments were carried out on the basis of confirmations from extractive companies and Government Entities and were supported by adequate evidence wherever deemed appropriate. The adjustments made are detailed as follows:

Adjustments to extractive company payments	Total Amount (in MMK)
Tax paid not reported	219,208,363,779
Tax amount incorrectly reported	(111,249,473,472)
Tax reported but not paid	(70,826,352,959)
Tax paid reported but outside the period covered	(8,021,935,398)
Tax paid reported but outside the reconciliation scope	(618,482,681)
Total added to amounts originally reported	28,492,119,270

(a) Tax paid not reported

Corresponds mainly to payments of 2015-2016 amounting to MMK 219,208,363,780 made by companies and not reported in their reporting templates. The amount was confirmed with the companies before adjustment. The detail by tax and by company is set out in the tale below:

Adjustments to extractive company payments	Total Amount (in MMK)	MOGE share (Profit and Cost- G&O sales)	Royalties	Other Taxes
Daewoo International Corporation	203,066,946,169	182,295,299,892	20,771,646,277	-
Petronas Carigali Hong Kong Ltd (PCML)	9,950,101,700	-	9,950,101,700	-
Petronas Carigali Myanmar Inc (PCMI)	6,117,876,448	-	-	6,117,876,448
Ophir Myanmar Ltd	73,439,463	-	-	73,439,463
Total added to amounts originally reported	219,208,363,780	182,295,299,892	30,721,747,977	6,191,315,911

(b) Tax amount incorrectly reported

These adjustments correspond to tax payments incorrectly reported by PTTEP International Ltd. Accordingly, we corrected its reporting and added the payments made that it made. We set out in the table below a summary of the adjustments made by tax:

Adjustments to Oil & Gas Companies	Total Amount (in MMK)
MOGE share (Profit and Cost- G&O sales)	(65,911,080,893)
Production Split (State share- Gas&Oil sales)	(48,148,048,668)
Royalties	6,964,970,654
Withholding tax	(4,155,314,566)
Total amounts adjusted	(111,249,473,473)

(c) Tax reported but not paid

Companies reported payments amounting to MMK 70,826,352,959. However, during the reconciliation work they stated that this payment was not made. Accordingly, we adjusted their reporting template. We set out in the table below a summary of the adjustments made by company:

Adjustments to extractive company payments	Total Amount (in MMK)	Production Split (State share- Gas&Oil sales)	Income Tax (IT)	Royalties	Training Fund
Daewoo International Corporation	(51,217,856,907)	(51,034,320,614)	-		- (183,536,293)

Adjustments to extractive company payments	Total Amount (in MMK)	Production Split (State share- Gas&Oil sales)	Income Tax (IT)	Royalties	Training Fund
Petronas Carigali Hong Kong Ltd (PCML)	(19,486,138,522)	-	(14,605,200,326)	(4,758,580,667)	(122,357,529)
TOTAL	(122,357,529)	-	-	-	(122,357,529)
Total added to amounts originally reported	(70,826,352,959)	(51,034,320,614)	(14,605,200,326)	(4,758,580,667)	(428,251,351)

(d) Taxes paid reported but outside the period covered by the EITI Report

These are payments reported, but which fall outside the reconciliation period, i.e. before 1 April 2015 or after 31 March 2016. The amount adjusted was related to Income Tax (IT) final payment made by "Petronas PTTEP International Ltd.". According to the company confirmation, the amount reported was adjusted.

(e) Taxes reported but outside the reconciliation scope

Corresponds mainly to "Other material payments (> 50,000 USD)" amounting to MMK 618,482,681 reported by "Total".

Appendix 3.2. Adjustments to Government Entity templates

The adjustments were carried out on the basis of confirmations received from extractive companies or from Government Entities and supported by payment receipts wherever deemed appropriate. These adjustments are detailed as follows:

Adjustments to Government Entity payments	Total Amount (in MMK)
Tax received not reported	403,512,311,758
Tax amount incorrectly reported	324,740,198,219
Tax reported but not received	(19,168,539,378)
Tax received on other identification number	(2,912,051,622)
Total added to amounts originally reported	706,171,918,978

(a) Taxes received not reported

These are payment flows reported by extractive companies, but which were not reported by Government Bodies. We set out in the table below a summary of the adjustments made to Government Bodies' initial reporting:

Adjustments to Government Entity payments	Total Amount (in MMK)	Production Split (State share- Gas&Oil sales)	Withholding tax	Stamp Duties	Commercial Tax on Imports
PTTEP International Ltd.	400,392,748,249	381,151,278,573	19,241,469,677	-	-
Daewoo International Corporation	2,603,099,983	-	-	2,603,099,983	-
TOTAL	499,886,250	-	-	150,000	499,736,250
Bashneft International B.V	6,246,279	-	-	6,246,279	-
Geopetrol International Holding	5,157,370	-	-	5,157,370	-
Goldpetrol Co Ltd	5,173,627	-	-	5,173,627	-
Total added to amounts originally reported	403,512,311,758	381,151,278,573	19,241,469,677	2,619,827,259	499,736,250

The adjustement related to the withholding tax PTTEPI is explained by the fact that this withholding is paid by PTTEPI as tax agent on behalf of its suppliers and sub-contractors. IRD did not maintain in its record the identity of the company that paid this withholding tax and can not therefore confirm that this amount was paid by PTTEPI. The payment receipt (challan) mention only the name of the supplier or sub-contractor and do not include the name of the company that withheld and paid the tax to IRD.

Therefore, the copies of the receipts were obtained from PTTEPI and communicated to IRD for confirmation. We note that IRD confirmed that the amounts were received during 2015-2016 but can not confirm that there were paid by PTTEPI.

(b) Tax amount incorrectly reported

These adjustments correspond to tax payments incorrectly reported by the Government Entities. Accordingly, we corrected their reporting and added the payments made by them. We set out in the table below a summary of the adjustments made by tax:

Adjustments to Government Entity payments	Total Amount (in MMK)	Production Split (State share- Gas&Oil sales)	MOGE share (Profit and Cost- G&O sales)	Royalties	Income Tax (IT)
Daewoo International Corporation	152,032,625,555	152,032,625,555	-	-	-
PTTEP International Ltd.	(103,778,063,505)	-	(61,847,336,756)	(41,930,726,749)	-
TOTAL	279,397,053,491	294,812,436,971	-	-	(15,415,383,480)
Petronas Carigali Hong Kong Ltd	(2,911,417,322)	-	-	-	(2,911,417,322)
Total added to amounts originally reported	324,740,198,219	446,845,062,526	(61,847,336,756)	(41,930,726,749)	(18,326,800,802)

(c) Taxes reported but not received

These adjustments were made to the Government Entity reporting templates. During the reconciliation work they stated that this payment was not received. Accordingly, we adjusted the "Income Tax (CIT)" in Petronas Carigali Myanmar Inc (PCMI) reporting template for MMK (18,148,427,148). This is mainly explained by the fact that IRD included in its reported amount advances received during 2014-2015 for an amount of MMK (18,148,427,148).

(d) Tax received on other identification number

These adjustments were made to the Income Tax (IT) declared received by IRD from Daewoo International Corporation.

Appendix 4: Adjustments to Gems & Jade Sub-sector

Appendix 4.1. Extractive company adjustments

The adjustments were carried out on the basis of confirmations from extractive companies and Government Agencies and were supported by adequate evidence wherever deemed appropriate. The adjustments made are detailed as follows:

Adjustments to Gems & Jade Companies	Total Amount (in MMK)
Tax paid not reported	9,147,961,508
Tax reported but not paid	(838,090,759)
Tax paid reported but outside the reconciliation scope	(411,209)
Total adjustments	8,309,459,540

(a) Taxes paid not reported

These are payment flows reported by Government Agencies but were not reported by Gems and Jade companies. Adjustments were based on the receipt or confirmation of the company. We set out in the table below a summary of the adjustments made to company payments:

Adjustments to extractive company payments	Total Amount (in MMK)	Permit fees	Commercial Tax - 15%, 5% collected by (paid to) MGE	Commercial Tax IRD	Other significant payments (> 50,000 USD)	Income Tax (IT)	Other Taxes
Ayar Yadanar	2,539,152,594	1,609,300,000	-	738,147,702	-	191,704,892	-
Richest Gems Co;Ltd.	2,429,538,327	-	2,429,538,327	-	-	-	-
Sein Lom Taung Tan Gems Ltd.	1,219,501,489	876,060,000	27,390,300	-	181,687,207	6,329,607	128,034,375
Nay La Pwint Gems Co; Ltd.	732,109,646	731,600,000	509,646	-	-	-	-
Kyay Lin	570,880,000	570,880,000	-	-	-	-	-
Linn Lett Win Yadanar Gems	530,699,858	338,170,000	28,694,601	-	-	73,744,766	90,090,491
Yadanar Yaung Chi Gems Co;Ltd.	378,452,864	300,240,000	-	-	-	-	78,212,864
Kyaing International Gems	222,339,170	-	-	-	-	-	222,339,170
Myanmar Sithu Jewellery	152,555,700	-	-	-	96,410,842	-	56,144,859
Other Companies	372,731,859	123,600,000	118,446,889	-	-	-	130,684,970
Total added to amounts originally reported	9,147,961,508	4,549,850,000	2,604,579,763	738,147,702	278,098,049	271,779,265	705,506,729

(b) Tax reported but not paid

These adjustments were made to the Gems & Jade reporting templates. During the reconciliation work they stated that this payment was not made. Accordingly, we adjusted their reporting template.

Adjustments to extractive company payments	Total Amount (in MMK)	Emporium Fees / Sale Fees	Royalties on production - 20% collected by/paid to MGE	Commercial Tax	Sale Split - 40%
Yadanar Yaung Chi Gems Co;Ltd. (*)	(628,351,150)	(628,351,150)	-	-	-
Linn Lett Win Yadanar Gems (*)	(209,739,609)	-	(112,791,600)	(90,248,247)	(6,699,762)
Total added to amounts originally reported	(838,090,759)	(628,351,150)	(112,791,600)	(90,248,247)	(6,699,762)

(c) Tax paid reported but outside the period covered by the EITI Report

These are payments reported, but which fall outside the reconciliation period, i.e. before 1 April 2015 or after 31 March 2016. Adjustments were made to the reporting template of "Sein Thura San Gems Company" for the "Other significant payments (> 50,000 USD) MGE »

Appendix 4.2. Adjustments to Government Agencies templates

The adjustments were carried out on the basis of confirmations received from extractive companies or from Government Agencies and supported by payment receipts wherever deemed appropriate. These adjustments are detailed as follows:

Adjustments to Government Entity payments	Total Amount (in MMK)
Tax reported but not received	(60,816,987,078)
Tax received on other identification number	(4,011,313,461)
Tax received not reported	175,672,199
Total added to amounts originally reported	(64,652,628,340)

(a) Taxes reported but not received

These adjustments were made to the Government Entity reporting templates. During the reconciliation work they stated that this payment was not received. Accordingly, we adjusted their reporting template. We set out in the table below a summary of the adjustments made to Government Agencies' initial reporting:

Adjustments to Government Entity payments	Total Amount (in MMK)	Commercial Tax	Royalties on Sales	Income Tax (IT)
Great Genesis Gems Co; Ltd.	(6,158,550,026)	(6,158,550,026)	-	-
Sein Lom Taung Tan Gems Ltd.	(5,947,344,826)	(5,947,344,826)	-	-
Wai Aung Gabar Gems Co; Ltd.	(3,946,895,503)	(2,779,091,371)	(1,167,804,132)	-
Richest Gems Co;Ltd.	(3,676,832,052)	(2,604,940,983)	(1,071,891,069)	-
Linn Lett Win Yadanar Gems	(3,643,385,800)	(2,686,826,426)	-	(956,559,374)
Ayar Jade Co; Ltd.	(3,490,269,064)	(3,490,269,064)	-	-
Yadanar Yaung Chi Gems Co;Ltd.	(3,358,860,250)	(3,358,860,250)	-	-
Yadanar Taung Tann Gems	(3,092,865,432)	(2,165,322,122)	(927,543,310)	-
Khin Zaw Aung & Brothers Gems & Jewellery	(2,907,442,686)	(2,150,913,474)	(756,529,211)	-
Shining Star Light Gems & Jewellery	(2,583,921,365)	(2,583,921,365)	-	-
Jade Mountain Gems Co;Ltd.	(2,116,799,057)	(1,587,025,710)	(529,773,347)	-
Lucky Star	(2,078,314,747)	(2,078,314,747)	-	-
Khun Pa-Oh Gems & Jewellery	(2,004,354,487)	(1,373,087,002)	(631,267,485)	-
Phyo Thiha Kyaw Gems	(1,872,054,171)	(1,281,317,790)	(590,736,381)	-
Kachin National Development	(1,817,927,697)	(1,552,431,650)	(265,496,047)	-
Green Comet Gems	(1,591,141,601)	(1,591,141,601)	-	-
Pang Huke Duwa Co; Ltd.	(1,521,179,620)	(1,159,720,462)	(361,459,158)	-
Myanmar Sithu Jewellery	(1,307,747,630)	(891,634,245)	(416,113,385)	-
SEIN THURA SAN GEMS COMPANY	(1,134,600,387)	(773,580,843)	(361,019,543)	-

Adjustments to Government Entity payments	Total Amount (in MMK)	Commercial Tax	Royalties on Sales	Income Tax (IT)
Unity Gems Co;Ltd.	(798,658,559)	(724,068,829)	(74,589,730)	-
Thi Raw Mani Gems & Jewellery	(797,871,002)	(578,685,975)	(219,185,026)	
Myanma Seinn Lei Aung Gems	(705,347,262)	(480,912,562)	(224,434,700)	
Khaing Lon Gems Co;Ltd.	(688,767,125)	(523,861,639)	(164,905,486)	
Nay La Pwint Gems Co; Ltd.	(643,942,312)	(450,879,856)	(193,062,456)	
Other companies	(2,931,914,419)	(2,233,331,809)	(698,582,610)	-
Total added to amounts originally reported	(60,816,987,078)	(51,206,034,628)	(8,654,393,076)	(956,559,374)

(b) Taxes received on other identification number

These are payment flows reported by Government Entity, but which were not reported by Gems & Jade companies. During the reconciliation work we stated that these payments was made by companies on another identification number. We set out in the table below a summary of the adjustments made to Government Agencies' initial reporting:

Adjustments to Government Entity payments	Total Amount (in MMK)	Commercial Tax	Income Tax (CIT)	6- Permit fees
NILAR YOMA TRADING	(3,861,313,461)	(2,975,884,522)	(885,428,939)	-
Jade Mountain Gems Co;Ltd.	(150,000,000)	-	-	(150,000,000)
Total added to amounts originally reported	(4,011,313,461)	(2,975,884,522)	(885,428,939)	(150,000,000)

(c) Taxes received not reported

These are payment flows reported by extractives companies, but which were not reported by Government Agencies. We set out in the table below a summary of the adjustments made to Government Agencies' initial reporting: We set out in the table below a summary of the adjustments made to Government Agencies' initial reporting:

Adjustments to Government Entity payments	Total Amount (in MMK)	Income Tax (IT)	Royalties on production - 20% collected by/paid to MGE	Permit fees	Custom Duites	Sale Split - 40%
Linn Lett Win Yadanar Gems	145,734,575	96,864,334	30,215,040	18,655,201	18,655,201	-
Phyo Thiha Kyaw Gems	25,018,000	-	-	25,000,000	18,000	-
Shwe Gaung Gaung Gems	4,919,624	-	-	-	-	4,919,624
Total added to amounts originally reported	175,672,199	96,864,334	30,215,040	43,655,201	18,673,201	4,919,624

Appendix 5: Adjustments to Other minerals Sub-sector

Appendix 5.1. Extractive company adjustments

The adjustments were carried out on the basis of confirmations from extractive companies and Government Entities and were supported by adequate evidence wherever deemed appropriate. The adjustments made are related to "Other significant payments (> 50,000 USD)" paid but outside of the reconciliation scope for a total amount of (MMK 1,655,075,448).

The payments were reported by "National Prosperity Gold Production Group Ltd." for MMK 1,379,314,250 and "Myanmar CNMC Nickel Co; Ltd" for MMK 275,761,198.

Appendix 5.2. Adjustments to Government Entity templates

The adjustments were carried out on the basis of confirmations received from mineral companies or from Government Bodies and supported by payment receipts wherever deemed appropriate. The adjustments made are made to the reporting template of IRD and related to the payments received from "Myanmar Economic Corporation".

The adjustments were made to the taxes below:

- Income Tax (IT) for (3,276,658,243); and
- Commercial Tax for (4,463,736,722).

Appendix 6: Production and export detail

Appendix 6.a. Oil & Gas

Oil and	Volum	ies	Value	•	
Condenstae	Oil (Barrels) Condensate (Barrels)		In million USD	In million MMK	
Myanmar Production	1,506,345	2,003,419	171	209,085	
Myanmar Exports	0	1,084,606	49.8	60,948	
	Volum	ies	Value		
Gas	Gas (MMscf) Offshore	Gas (MMscf) Onshore	In million USD	In million MMK	
	070.054	710	4 700 44	E 70E 2EG	
Myanmar Production	676,954	713	4,736.41	5,795,356	
Myanmar Production Myanmar Exports	676,954 541,784	713	3,786.68	4,633,290	

Appendix 6.b. Gems & Jade

Producion

	Region	Sharing / Private		Production	Unit	Value (in million MMK)
		Joint Venture	Ruby & Sapphire	765,259	Carat	144.95
	Mogoke	Joint Venture	Assorted Colour Gem	71	Kg	0.60
Gems	Moyoke	Private	Ruby & Sapphire	10,810,781	Carat	870.86
Genis		Privale	Assorted Colour Gem	23,501	Kg	213.79
	Mong Hsu	Joint Venture	Ruby & Sapphire	58,300	Carat	2.91
	Mong Hsu	Private	Ruby & Sapphire	1,849,042	Carat	96.90
Total G	ems					1,330.00
	Kachin State	Joint Venture	Jade	17,258,772	Kg	40,831.87
			Quartzite & Amber	80,319	Kg	10,001.01
		Private	Jade	17,425,166	Kg	
Jade			Quartzite & Amber	343,905	Kg	
	Sagaing Region	Private	Jade	944,343	Kg	44,190.69
	-		Quartzite & Amber	6,682	Kg	
Total Ja	de					85,022.56
Total						86,352.56

Emporium sales

		Vol	ume	Sale Price	Volu	ume	Sale Price	Total
	JV/Private	Carat	Kg	EUR	Carat	Kg	(in million MMK)	(in million MMK)
Gems	Joint Venture	864,225	22.62	3,361,138	52,860	30.00	97.31	4,643.78
	Private	419,339	247.86	1,990,400	567,014	120.23	1,593.02	4,285.35
Jade	Joint Venture	-	950,032	281,205,573	-	1,780,526	21,298.59	401,672.89
	Private		1,233,861	285,557,415		2,608,202	47,197.05	433,457.89
Total								844,059.91

SOE	Туре	Minerals	Qte	Unit	Amount in million MMK				
Companies under ME1	Production	Lead Ore	17,463	MT	1,048				
Companies under ME1	Production	Lead Concentrate	4,319	MT	586				
Companies under ME1	Production	Zinc Ore	31,025	MT	2,483				
Companies under ME1	Production	Copper Ore	6,015	MT	301				
Companies under ME1	Production	Iron Ore	1,286	MT	90				
Companies under ME1	Production	Anitimony Ore	5,777	MT	2,021				
Companies under ME1	Production	Anitimony Concenteate	760	MT	380				
Companies under ME1	Production	Zinc Concentrate	757	MT	114				
Companies under ME1	Production	Chromium Ore	1,200	MT	90				
			7,111						
Companies under ME2	Production	Tin	451	MT	3,074				
Companies under ME2	Production	Tungsten	10	MT	142				
Companies under ME2	Production	Tin/Tungsten Mixed	385	MT	2,784				
Companies under ME2	Production	Tin/Tungsten/Scheelite Mixed	242	MT	1,785				
Companies under ME2	Production	Gold	54,400	Toz	77,661				
	Sub-tota	ME (2)			85,445				
Companies under ME 3	Production	Coal	419,862	MT	41,989				
Companies under ME 3	Production	Limestone	3,427,909	MT	4,144				
Companies under ME 3	Production	Maganesedioxide	4,722	MT	246				
Companies under ME 3	Production	Marble	5,760	MT	458				
Companies under ME 3	Production	Granite	200	MT	3				
Companies under ME 3	Production	Gypsum	99,859	MT	1,198				
Companies under ME 3	Production	Quartz	2,715	MT	18				
Companies under ME 3	Production	Bauxite	7,968	MT	64				
Companies under ME 3	Production	Limestone(decorative)	2,366	MT	47				
Companies under ME 3	Production	Barite	2,836	MT	34				
Companies under ME 3	Production	White Clay	5,250	MT	34				
Companies under ME 3	Production	Barite Powder	2,000	MT	200				
Companies under ME 3	Production	Clay	1,650	MT	17				
Companies under ME 3	Production	Ferro Nickel	65,466	MT	276,152				
Companies under ME 3	Production	Bantonite	700	MT	6				
Companies under ME 3	Production	Dolomite	2,200	MT	10				
	Sub-total	ME (3)			324,619				
	Total								

Appendix 6.c. Other minerals

SOE	Туре	Minerals	Qte	Unit	Amount in million MMK	
ME1	Export	Lead Ore	36,706	MT	2,938	
ME1	Export	Lead Concentrate	Lead Concentrate 827			
ME1	Export	Iron Ore	Iron Ore 20,000 M			
ME1	Export	Anitimony Ore	910	MT	573	
ME1	Export	Anitimony Concenteate	1,000	MT	1,705	
ME1	Export	Zinc Ore	710	MT	54	
		Sub-total ME (1)			7,024	
ME2	Export	Tin Concentrate	208	MT	1,674	
ME2	Export	Tin&Tongsten MixedConcentrate	191	MT	1,724	
		Sub-total ME (2)			3,398	
ME3	Export	Ferro Nicke	33,745	MT	2,502	
		Sub-total ME (3)			2,502	
		Total			12,924	

Appendix 7: Reporting templates

See excel sheets

Appendix 8: SOEs reconciliation sheets

MOGE

Description of payment Paid to			MOGE			МоРҒ		
		Initial	Ajust	Final	Initial	Ajust	Final	
Transfers to budget accounts		717,819,094,348	(7,301,843,951)	710,517,250,396	612,538,695,800	97,978,554,596	710,517,250,396	
1 Income Tax (IT)	IRD	211,840,852,000		211,840,852,000	211,840,852,000		211,840,852,000	
2 Commercial Tax	IRD	266,624,130,348	(7,301,843,951)	259,322,286,396	161,343,731,800	97,978,554,596	259,322,286,396	
3 Customs Duties	Customs Department	22,000,000,000		22,000,000,000	22,000,000,000		22,000,000,000	
4 State conttribution	MoPF (Treasury Department	217,354,112,000		217,354,112,000	217,354,112,000		217,354,112,000	
Other accounts - SOE Own Accounts		788,881,563,000	-	788,881,563,000	788,881,563,000	-	788,881,563,000	
5 Transfers to MOGE other accounts (+)	MoPF (Budget Department)	788,881,563,000		788,881,563,000	788,881,563,000		788,881,563,000	
Quasi fiscal expenditure		3,955,024,000	-	3,955,024,000	-	-	-	
6 In kind payments				-			-	
7 Cash payments		3,955,024,000		3,955,024,000			-	
		1,510,655,681,348	(7,301,843,951)	1,503,353,837,396	1,401,420,258,800	-	1,499,398,813,396	

- The adjustment made in the Commercial Tax declared by IRD is due to the fact that IRD did not include in its Reporting Template the CT paid by MOGE to the regions revenues offices. During the reconciliation phase IRD confirmed that Commercial Tax amounting MMK 97,978,554,596 was paid by MOGE to regions revenues offices during 2015-2016;
- The adjustment made in the Commercial Tax declared by MOGE is due to the fact that MOGE included in its Reporting Template the CT paid back by MOGE to Oil and Gas companies.

<u>MGE</u>

									In MMK
N°	Description of novement	Paid to		MGE			MoPF		Final difference
N	Description of payment	Paluto	Initial	Ajust	Final	Initial	Ajust	Final	
Transfe	ers to budget accounts		117,886,342,176	-	117,886,342,176	100,637,255,000	-	100,637,255,000	17,249,087,176
1	Income Tax (IT)	IRD	53,788,313,000		53,788,313,000	53,788,313,000		53,788,313,000	-
2	Commercial Tax	IRD	15,000,000		15,000,000	15,000,000		15,000,000	-
3	Royalties on Production	DoM	17,249,087,176		17,249,087,176			-	17,249,087,176
4	State Contribution	MoPF (Treasury Department	46,833,942,000		46,833,942,000	46,833,942,000		46,833,942,000	-
Other a	accounts - SOE Own Accounts		634,414,129,497	(529,258,641,497)	105,155,488,000	107,705,106,000	-	107,705,106,000	(2,549,618,000)
5	Other Transfers to MGE other accounts (+)	MoPF (Budget Department)	634,414,129,497	(529,258,641,497)	105,155,488,000	107,705,106,000		107,705,106,000	(2,549,618,000)
6	Transfers from Government Budget to MGE (-)	MoPF (Budget Department)	4,969,069,052		4,969,069,052			-	4,969,069,052
			752,300,471,673	(529,258,641,497)	223,041,830,176	208,342,361,000	-	208,342,361,000	14,699,469,176

<u>ME1</u>

								In MM
N Description of normal	Paid to		ME1			MoPF		Final
Description of payment	Pald to	Initial	Ajust	Final	Initial	Ajust	Final	difference
Transfers to budget accounts		3,664,649,000	-	3,664,649,000	3,664,649,000	-	3,664,649,000	
1 Corporate Income Tax (CIT)	IRD	2,035,916,000		2,035,916,000	2,035,916,000		2,035,916,000	
2 State Contribution	MoPF (Treasury Department	1,628,733,000		1,628,733,000	1,628,733,000		1,628,733,000	
Other accounts - SOE Own Accounts		7,934,612,060	-	7,934,612,060	7,934,612,060	-	7,934,612,060	
3 Transfers to other accounts (+)	MoPF (Budget Department)	7,934,612,060		7,934,612,060	7,934,612,060		7,934,612,060	
4 Transfers from Government Budget to ME1(-)	MoPF (Budget Department)	3,399,939,967		3,399,939,967			-	3,399,939,96
		11,599,261,060	-	11,599,261,060	11,599,261,060	-	11,599,261,060	

<u>ME2</u>

									In MMK
N°	Description of payment	Paid to		ME2			MoPF		Final
			Initial	Ajust	Final	Initial	Ajust	Final	difference
Trar	sfers to budget accounts		13,932,507,488	-	11,938,943,182	11,938,943,182	-	11,938,943,182	
1	Corporate Income Tax (CIT)	IRD	4,495,237,000		4,495,237,000	4,495,237,000		4,495,237,000	
2	State Contribution	MoPF (Treasury Department	3,596,190,000		3,596,190,000	3,596,190,000		3,596,190,000	
3	Commercial Tax	IRD	453,136,005		453,136,005	453,136,005		453,136,005	
4	Royalties	DoM	3,394,380,177		3,394,380,177	3,394,380,177		3,394,380,177	
5	Signature Bonus/ Application Fees		1,057,500,000	(1,057,500,000)	-			-	
6	Other material transfers (> 50,000 USD)		936,064,306	(936,064,306)	-			-	
	er accounts - SOE Own ounts		23,882,560,159	•	23,882,560,159	23,882,560,159	-	23,882,560,159	
7	Transfers to other accounts (+)	MoPF (Budget Department)	23,882,560,159		23,882,560,159	23,882,560,159		23,882,560,159	
8	Transfers from Government Budget to ME2 (-)	MoPF (Budget Department)	11,403,687,258		11,403,687,258			-	11,403,687,25
			37,815,067,647	-	35,821,503,341	35,821,503,341	-	35,821,503,341	

- The adjustment made in the signature bonus/application fees and other significant transfers is due to the fact that these amounts were wrongly reported by ME2. These are revenues collected by ME2 and not transfers;

<u>ME3</u>

N°	Description of normant	Paid to		ME1			MoPF		Final
N [*]	Description of payment	Paid to	Initial	Ajust	Final	Initial	Ajust	Final	difference
Trans	fers to budget accounts		13,251,341,466	-	13,251,341,466	13,251,341,466	-	13,251,341,466	-
1	Corporate Income Tax (CIT)	IRD	7,359,828,466		7,359,828,466	7,359,828,466		7,359,828,466	-
2	State Contribution	MoPF (Treasury Department	5,891,513,000		5,891,513,000	5,891,513,000		5,891,513,000	-
Othe	r accounts - SOE Own Accounts		(7,333,800,554)	-	(7,333,800,554)	(7,333,800,554)	-	(7,333,800,554)	-
3	Transfers to other accounts (+)	MoPF (Budget Department)	(7,333,800,554)		(7,333,800,554)	(7,333,800,554)		(7,333,800,554)	-
4	Transfers from Government Budget to ME3 (-)	MoPF (Budget Department)	2,027,042,689		2,027,042,689			-	2,027,042,689
			5,917,540,912	-	5,917,540,912	5,917,540,912	-	5,917,540,912	-

Appendix 9: Payment flows description

a. Common law taxes

N°	Payment flows	Definition
Paymer	nts to IRD and Custom	Department
1	Income Tax (IT)	An enterprise registered under the Myanmar Companies Act, an entity registered under the Myanmar Foreign Investment Law (MFIL) and a registered Myanmar branch of a foreign entity which enjoys incentives under MFIL are subject to income tax at 25%.
		A registered Myanmar branch of a foreign entity does not enjoy incentives under MFIL, and other non-resident entities, are subject to income tax at the higher rate of 35%.
2	Commercial Tax	Commercial tax is levied on the sales of goods and services and applies to certain transactions as defined in the Commercial Tax Law. Commercial tax is applied to the gross sales of goods and services. For imported goods, commercial tax is calculated on the "cost, insurance and freight" (CIF) value of goods.
		Commercial tax is levied at 5% on goods other than exempted goods.
		Commercial tax is not applicable on exports, except in the case of natural gas, crude oil, jade, gemstones and timber.
3	Stamp Duties	Stamp duty applies to a number of transactions. The Myanmar Stamp Act defines the rules to implement Stamp Duties for various types of instruments payable in Kyats and in other currencies.
4	Capital Gains Tax	The sale or transfer of capital assets are levied for income tax purposes on gains calculated based on the difference between gross sales and the purchase cost of assets plus any additions less depreciation. Capital assets for income tax purposes are defined as lands, buildings, vehicles, or any other asset owned by an entity including shares, bonds and intangibles
5	Withholding tax	Withholding tax is a tax where any person or company making certain payments is required to deduct from such payments and remit to Government Agencies. The payments that attract WHT include management and consultant fees, commissions, rent dividends and payments to non-resident contractors.
6	Other significant payments (> 50,000 USD)	To avoid material omissions, a line entitled "Other significant payments flows" has been included in the reporting template for extractive companies to report any significant payments including any payment flows which sre not expected in the reporting template and which are above USD 50,000.
Paymer	nts to Custom Departme	ent
1	Commercial Tax	A commercial tax is levied on the sales of goods and services and applies to certain transactions as defined in the Commercial Tax Law. Commercial tax is applied to the gross sales of goods and services. For imported goods, commercial tax is calculated via the "cost, insurance and freight" (CIF) value of goods.
		Goods imported in Myanmar are subject to Customs Duties and are required to be declared to the Myanmar Customs Department accordingly.
2	Customs Duties	Currently, the Customs Duties levied on the import of machinery, spare parts, and inputs generally range from 0% to 40% of the value of the goods.
		For exports of goods, export duty is levied on certain commodities.

b. Oil & Gas payments

Payment flows in kind

N°	Payment flows	Definition
Paymer	nts to MOGE	
1	State production entitlement	It is the State's entitlement to the Profit Oil/Gas of the Oil and Gas produced.
2	MOGE production entitlement	It is MOGE's entitlement on the Profit Oil/Gas and Cost Oil/Gas of the Oil and Gas produced. All three of the Standard PSCs used by OGPD/EPD contain state buy-in provisions. For onshore blocks, the standard PSC reserves a 15% undivided interest for MOGE, with the option for the state to increase their share up to a 25% undivided interest in the project. For offshore blocks, MOGE has the right to buy-in to the project up to 20% upon a commercial discovery (increasing to 25% if the reserves are greater than 5 TCF).

N ⁻	Payment flows	Definition				
3	Royalties	Royalties are charged at the percentage (mentioned in the PSC) of the value of production. The same rate applies for both oil and natural gas. Royalties in Myanmar could be paid in kind or in cash.				
4	Baseline payment	In-kind payment made by Oil and Gas onshore companies to MOGE. The amount a payment modalities are detailed in the PCC (Performance Compensation Contracts and IPR (Improved Petroleum Recovery Contract).				
5	Risk compensation	In-kind payment made by Oil and Gas onshore companies to MOGE. The amount and payment modalities are detailed in the PCC (Performance Compensation) Contracts and IPR (Improved Petroleum Recovery Contract).				
6	Payment out of production (-)	The reimbursement of undivided interests by MOGE in the total of the rights and obligations can be made in kind or "Payment out of Production" of fifty percent (50%) of MOGE'S production entitlement under the Contract valued commencing from the beginning of Commercial Production.				

Payment flows in cash

N°	Payment flows	Definition				
Paymer	Payments to Ministry of Energy/MOGE					
7	Signature Bonus	Bonus paid upon conclusion of a (Production Sharing Contract (PSC). The amount of the Signature Bonus is specified in the PSC.				
8	Royalties	Royalties are charged at percentage (mentioned in the PSC) of the value of production. The same rate applies for both oil and natural gas. Royalties in Myanmar could be paid in kind or in cash.				
9	Production Split (State share)	It is the State's entitlement on the Profit Oil/Gas of the Oil and Gas produced. Production of petroleum net of cost is shared between PSC parties, based on a progressive sliding scale linked to average daily production levels from the production area. The rates are distinct for oil and for natural gases.				
10	Production Bonus	Bonus paid to MOGE in proportion to the quantities of hydrocarbons produced. The amount of the Production Bonus is specified in the PSC.				
11	MOGE share (Profit and Cost)	It is MOGE's entitlement on the Profit Oil/Gas and Cost Oil/Gas of the Oil and Gas produced. All three of the Standard PSCs used by OGPD/EPD contain state buy-in provisions. For onshore blocks, the standard PSC reserves a 15% undivided interest for MOGE, with the option for the state to increase its share up to a 25% undivided interest in the project. For offshore blocks, MOGE has the right to buy-in to the project up to 20% upon commercial discovery (increasing to 25% if the reserves are greater than 5 TCF).				
12	Dividend	This is the distribution of profits in proportion to the number of shares held directly in the Extractive Company.				
13	Training Fund	A training contribution is payable annually by concession holders. Different annual payments apply during the exploration and production periods. The payments to the training fund are not transferred to MOGE, they are held by the extractive companies and managed by a monitoring committee of which MOGE is a member.				
14	Research and Development Fund	Contractors should pay an annual contribution to a Research and Development (R&D) Fund from the start of production. This contribution is equal to 0.5% of contractor's share of profit production.				
15	Domestic Market Obligation (DMO)	The Contractor's obligatory share of the domestic market obligation will be in the proportion that the Contractor's entitlement to crude oil and gas to all produced in Myanmar, up to 20% of the crude oil allocated to the Contractor.				
16	Data fee	Data fee is levied only on offshore blocks. It is payable within 30 days after the signature of the PSC.				
17	Land fees/Dead rent fee	Land fees is payable to the Ministry of Environmental Conservation and Forestry. The amount of the land rent is specified in the PSC				
18	Other significant payments (> 50,000 USD)	To avoid material omissions, a line entitled "Other significant payments flows" has been included in the reporting template for extractive companies to report any significant payments including any payment flows which are not expected in the reporting template and which are above USD 50,000.				
19	Contribution to the State/region social development fund	It is the annual contribution made by Oil and Gas companies to the State/region social development fund.				

c. O&G transportation payments

N°	Payment flows	Definition		
Payments	to MOGE			
1	Profit Sharing Oil and Gas transportation	It is MOGE's share of the Oil and Gas transported via the pipeline.		
2	Transit fees Oil and Gas transportation	Transit fees are paid by extractives companies to MOGE for the use of the pipelines.		
3	Road right fee Oil and Gas transportation	Road right fees are paid to MOGE by the companies which operate the pipelines.		

d. Mining sector payments

Payment flows in kind

N°	Payment flows	Definition				
Payme	nts to MONREC					
1	Production Split	Production is shared between the parties. The percentage of the SOE and the percentage of each partner are mentioned in the PSC. The Ministry of Mines share can be increased if production increases.				
2	Royalties	Royalties are paid by a mining licence holder to SOEs on the sales value of all products extracted. Royalties for Mining Projects are payable on: -Precious metallic minerals from 5% to 7.5% -Iron, copper, zinc, lead, etc. from 3% to 4%; and Gold, silver, platinum from 4% to 5%.				

Cash payment

N°	Payment flows	Definition
Payments to Ministry of Mines Department of Mines N°1 Mining Enterprise (ME1) N°2 Mining Enterprise (ME2) N°3 Mining Enterprise (ME3)		
1 Royalties		Royalties are paid by a mining licence holder to SOEs on the sales value of all products extracted. Royalties for Mining Projects are payable on: -Precious metallic minerals from 5% to 7.5% -Iron, copper, zinc, lead, etc. from 3% to 4%; and -Gold, silver, platinum from 4% to 5%.
2	Signature Bonus	Bonus paid within 30 days after conclusion of mining agreement. The amount of the Signature Bonus is specified in the agreement.
3	Production Split	Production is shared between the parties. The percentages payable to the SOE and to each partner are mentioned in the PSC. The Ministry of Mines' share can be increased if production increases.
4	Dead Rent Fees	Land rent also called "dead rent" is payable during mineral prospecting and exploration stages. The amount of the land rent is specified by the mining agreement.
5	Licence Fees	Fees payable by an applicant of mining rights to be granted a mining license or permit.
6	Application Fees	Fees payable by an applicant for a mining right
7	Dividend	This is the distribution of profits in proportion to the number of shares held directly in the Extractive Company.
8	Other significant payments (> 50,000 USD)	To avoid material omissions, a line entitled "Other significant payments flows" has been included in the reporting template for extractive companies to report any significant payments including any payment flows which are not expected in the reporting templates and which are above USD 50,000.

Payments to MGE

9	Royalties (20%)	Royalties is levied on the Gems and Jade sales production at the rate of 20% These royalties are paid to MGE.
10	Royalties (10%)	Royalties is levied on the Gems and Jade sales in the annual emporium at the rate of 10%. Royalties is split between IRD (7%) and MGE (3%).
11	Sale Split	It is the share of the State on the revenues of Gems & Jade sales made in te annual

N°	Payment flows	Definition				
		emporium.				
12	Emporium Fees / Sale Fees	These fees are payable by the participants at the Gems and Jade Emporium.				
13	Commercial Tax	A commercial tax is levied on the sales of goods and services and applies to certain transactions as defined in the Commercial Tax Law. The commercial tax arising from the sales of Gems and Jade was collected by MGE in FY 2015-2016.				
14	Permit Fee	Permit fees are payable by the holders of Gems and Jade rights				
15	Service Fees	Service fees are payables by the participants to the Emporium at the rate of 3% for the raw materials and 1% for the values added products				
16	Incentives	These fees are payable at the rate of 1% or 2% only by Joint Venture partners.				
N°	Payment flows	Definition				
Payments to Forest Department -Ministry of Environmental Conservation and Forestry						
13	Land rental fees	Land rent also called "dead rent" is payable on mineral prospecting and exploration stages. The amount of the land rent is specified by the mining agreement.				
14	Environmental / Plantation fees	Environmental / Plantation fees is payable by mining companies when they obtain their mining licenses.				
Payment	ts General Administrati	ion Department-Ministry of Home Affairs				
15	Mineral taxes	This includes 'fees from licenses for the extraction of minerals such as stone, laterite, limestone, marble, gypsum, clay, or other minerals which are not under the special mining rule.' In some cases, there is a fee per mill or rent per acre; in other cases, as with marble, GAD receives a certain number of kyat per 100 cubic feet extracted.				
Paymen	ts to States/Regions					
16	Contribution to the State/region social development fund	It is the annual contribution made by companies to the State/region social development fund.				

Appendix 10: Detail of Licenses

Appendix 10.a. Oil & Gas

See excel sheets

Appendix 10.b. Gems & Jade

See excel sheets

Appendix 10.c. Other minerals

See excel sheets

Appendix 11: Award Process

Appendix 11.a. Oil & Gas See excel sheets

Appendix 11.b. Gems & Jade

See excel sheets

Appendix 11.c. Other minerals

See excel sheets

Appendix 12: Standard Terms and Conditions of Oil and Gas contracts

Sr. No.							
110.		for Onshore Block(Mann Oil Field)					
1,	Contract Area	MANN OIL FIELD					
2	Type of Contract	Performance Compensation Contract (PCC)					
3	Total Contract Term	(9) years					
4	Terms of Contract	 (1) Field Management Plan Period (2) Mbilization Period (3) Production Enhacement Operation Period 					
5	Data Study Fee	US\$ 50,000					
6	Signature Bonus	Contractor shall not be obligated to pay any annual bonus,rental,minimum payment or singing bonus.					
7	Royalty	-					
8	Cost Recovery	Maximum 40% of all Incremental Petroleum.					
9	Production Split (Profit Petroleum Allocation)	Intremental Crude Oil MOGE(%) 65 35					
10	Exploration & Development Bonus	Contractor shall not be obligated to pay any annual bonus,rental,minimum payment or singing bonus					
11	Production Bonus	Contractor shall not be obligated to pay any annual bonus,rental,minimum payment or singing bonus					
12	Domestic Crude Oil Requirement	-					
13	State Participation	-					
14	Training Fund	-					
15	R & D Fund						
16	Income Tax	Myanmar Income Tax Law					
17	Governing Law	Laws of the Union of Myanmar.					
18	Arbitration	Myanmar Courts of Law					
19	Sharing of profit made from o transfer of the shares in Company formed under Section 16.2(p) of the IPR Contract	-					

Performance Compensation Contract – PCC Onshore Block

Performance Compensation Contract – IPR Onshore Block

Sr. No.	Particulars	Standard ⁻	Terms and Co	nditions of Impr for Onshore		ecovery Contract
1,	Contract Area					
2,	Area of Block					
3, 4,	Type of Contract Preparation Period	Improved Petroleum Recovery Contract (IPR) - 6 months (after the signing of the Contract) - Contractor shall conduct Environmental Impact Assessment (EIA) and Social Impact Assessment (SIA) and shall submit the final report including executive summary and mitigation plan to MOGE for MIC approval. Min. Expenditure =US\$ { Contractor shall enter into Exploration Period after approval of MIC on EIA /				
5,	Data Fee	SIA reports}	US\$			
6,	Initial Joint Study Period	(Payment within 3 Initial Joint Stud (Existing Petroleuby both parties b Min. Expenditure	ly Period - 6 M Im Production f ase on the dec	onths or the whole field lines curve.)	will be determined	
7,	Signature Bonus	 (Payment within 3		e commencemer	nt of the Pilot Projec	t Period)
8,						Min. Expenditure
	Pilot Project Period (Minimum Work	Year 1 - Study ^{Year 2} -		ased on the outc	t Period (3 years) ome of Initial Joint GE and Contractor. Year 3 - Total	US\$ US\$ US\$ =US\$
	Commitment and Expenditure)			{Contractor wi	ill have the option	to back-off}
		Extension (2 ye Year 4 - Year 5 -		WorkProgram	Total	Min. Expenditure US\$ US\$ =US\$
9,	Production Period	15 years from the until the expiration			on incremental pet	roleum production (or)
, 10	Royalty	12.5% of all Incre				
, 11	Cost Recovery	Maximum 40% of		l Petroleum.		
12	Profit Petroleum	Incremental Cru	de Oil			
,	Allocation	BOPD 0 - 5,000	<u>MOGE(%)</u> 60	<u>CONT(%)</u> 40		
		5,001 - 10,000	70	30		
		10,001 - 20,000	75	25		
		20,000 - 20,001 - 30,000	80	20		
		> 30,000	85	15		
		Incremental Nat	ural Gas			
		MMCFD	<u>MOGE(%)</u>	<u>CONT(%)</u>		
- 10		All	60	40		
, 13	Commerciality Bonus	US\$ (Payment within 30 days after the commencement of the Production Period)				
, 14	Production Bonus	production) 5 days p consecutive day 60 consecutive	BOPD (for 60 c 5,000 BOPD (for roduction) 10,00 s production) 20 days production 50 consecutive	ental Crude Oil consecutive days r 60 consecutive 00 BOPD (for 60 0,000 BOPD (for n) 30,000 BOPD days production) tal Natural Gas	MMUS\$ = 0.50 MMUS\$ = 1.00 MMUS\$	

		15 MMCFD (for 60 consecutive days production)= 0.5030 MMCFD (for 60 consecutive days production)MMUS\$60 MMCFD (for 60 consecutive days production)= 1.00 MMUS\$150 MMCFD (for 60 consecutive days production)= 1.50 MMUS\$production)= 2.00 MMUS\$				
, 15	Domestic Requirement	10% of Crude Oil and 15% of Natural Gas of CONTRACTOR's share of profit petroleum at 75% of Fair Market Prices.				
Sr. No.	Particulars	Standard Terms and Conditions of Improved Petroleum Recovery Contract for Onshore Blocks				
, 16	Training Fund	Initial Joint Study Period = 10,000 US\$ Pilot Project Period = 50,000 US\$ per Year Production Period = 50,000 US\$ per Year If any average daily gross production rate exceeds 30,000 BOPD, Production Period = 100,000 US\$ per Year				
, 17	Research and Development Fund	0.5% of CONTRACTOR's share of Profit Petroleum.				
, 18	State Participation.	15 % undivided interest.				
, 19 ,	Income Tax	According to the "Myanmar Income Tax Law"				
, 20	Governing Law	Laws of the Republic of the Union of Myanmar.				
, 21	Arbitration	Myanmar Arbitration Act, 1944.				
. 22	Sharing of Profits made from the sale or transfer of the shares in the Company formed under the contract	If the Company formed under the provisions of the Contract sell or transfer its shares of the Company and if a Profit is being made, CONTRACTOR is liable to pay to the Union Government of the Republic of the Union of Myanmar the following tranches out of the Net Profit made on the sale or transfer of the shares of the Company, registered under the Contract:- - If the amount of Net Profit is up to 100 MMUS\$ 40% - If the amount of Net Profit is between 100 MMUS\$ and 150 MMUS\$ 45% - If the amount of Net Profit is over 150 MMUS\$ 50%				
23	EITI	MOGE and CONTRACTOR shall collaborate to implement the Extractive Industries Transparency Initiative.				

Performance Compensation Contract – PSC Onshore Blo	ck

Sr	Particulars	Standard Terms and Conditions of Production Sharing Contract for Onshore Blocks					
<u>No.</u> 1,	Contract Area						
2,	Area of Block						
,		Droduction Charin	a Contract (D	20)			
3,	Type of Contract	Production Sharin	• •				
4,	Preparation Period	- Contractor shall co Assessment (SIA) a plan to MOGE for N Min. Expenditure	 - 6 months (after the signing of the Contract) - Contractor shall conduct Environmental Impact Assessment (EIA) and Social Impact Assessment (SIA) and shall submit the final report including executive summary and mitigation plan to MOGE for MIC approval. Min. Expenditure =US\$ { Contractor shall enter into Exploration Period after approval of MIC on EIA / SIA 				
-	Oirrestant Demos	reports}					
5,	Signature Bonus	(Payment within 30	US\$ days after app	roval from MIC or	,		
6,	Exploration Period (Minimum Work Commitment and Expenditure)	Year 1 - G&G stu	(A Year3 - po	PI)Year 2 - drill st- well evaluatio	- 3 years cessing, Interpretation minimum 1 (one) well n & to drill 1 (one) well vells during Year 2 & 3 Total	US\$	
						US\$	
					ve the option to back	-off}	
		1st Extension (2 ye evaluation Year 5 -	e <mark>ar x 1 time)</mark> Ye To drill 1 (one	ear 4 - prospect) well		Min. Expenditure US\$ US\$	
				ontractor will be	Total ve the option to back	US\$	
		2nd Extension (1 y			•	•	
		Year 6 - To drill or		well	Min. Expenditure	US\$	
7,	Production Period	20 years from the d according to Petrole	ate of completieum (Crude Oil	on of developmer / Natural Gas) Sa	nt in accordance with D ales Agreement, whiche	evelopment Plan (or) ever is longer.	
8,	Royalty	12.5% of all Availab	ole Petroleum.				
9,	Cost Recovery	Maximum 50% of a	ll Available Pet	roleum.			
10,	Profit Petroleum Allocation	Crude Oil					
		BOPD	<u>MOGE(%)</u>	<u>CONT(%)</u>			
		0 - 10,000	60	40			
		10,001 - 20,000	65	35			
		20,000 - 50,000	70	30			
		50,001 - 100,000	80	20			
		100,001 - 150,000	85	15			
		> 150,000	90	10			
		Natural Gas					
		MMCFD	<u>MOGE(%)</u>	<u>CONT(%)</u>			
		up to 60	60	40			
		61 - 120	65	35			
		121 - 300	70	30			
		301 - 600	80	20			
		601 - 900	80 85	20 15			
		above 900	85 90	10			
11,	Production Bonus	Upo 10,000 BOPD (for 9 20,000 BOPD (for 9 50,000 BOPD (for 9 100,000	n approval of D 20 consecutive 20 consecutive 20 consecutive BOPD (for 90 o 0,000 BOPD (for	<u>Crude Oil</u> evelopment Plan days production) days production)	= 0.50 MMUS\$ = 1.50 MMUS\$ = 2.00 MMUS\$ = 3.00 MMUS\$ = 4.00 MMUS\$ = 6.00 MMUS\$		

Sr :	Particulars	Standard Terms and Conditions of Production Sharing Contract for Onshore Blocks
No.		
12,	Domestic Requirement	20% of Crude Oil and 25% of Natural Gas of CONTRACTOR's share of profit petroleum at 90% of Fair Market Prices.
13,	Training Fund	Exploration Period= 25,000 US\$ per Year.Production Period= 50,000 US\$ per Year.
14,	Research and Development Fund	0.5% of CONTRACTOR's share of Profit Petroleum.
15,	State Participation.	15 % undivided interest and MOGE has the option to extend up to 25% at its own discretion.
16,	Income Tax	25% on CONTRACTOR's Net Profit. (5 years Tax Holiday starting from the Production.)
17,	Governing Law	Laws of the Republic of the Union of Myanmar.
18,	Arbitration	Myanmar Arbitration Act, 1944.
19,	Sharing of Profits made from the sale or transfer of the shares in the Company formed under the contract	If the Company formed under the provisions of the Contract sell or transfer its shares of the Company and if a Profit is being made, CONTRACTOR is liable to pay to the Union Government of the Republic of the Union of Myanmar the following tranches out of the Net Profit made on the sale or transfer of the shares of the Company, registered under the Contract:- If the amount of Net Profit is up to 100 MMUS\$ 40% If the amount of Net Profit is between 100 MMUS\$ and 150 MMUS\$ 45%
		- If the amount of Net Profit is over 150 MMUS\$ 50%
20,	EITI	MOGE and CONTRACTOR shall collaborate to implement the Extractive Industries Transparency Initiative.

6	Denticulare	Stand	land Tanna an	d Conditions of Pr	aduation Charin	a Contract			
Sr	Particulars	Stand		Deep Water Offsh		ig Contract			
No.									
1,	Contract Area								
2,	Area of Block								
3,	Water Depth								
4,	Type of Contract	Production Sharing	•	•					
5,	Preparation Period (EIA/SIA/EMP)	- Contractor shall cor Assessment (SIA) ar plan to MOGE for MI Min. Expenditure	- 6 months (after the signing of the Contract) - Contractor shall conduct Environmental Impact Assessment (EIA) and Social Impact Assessment (SIA) and shall submit the final report including executive summary and mitigation plan to MOGE for MIC approval. Min. Expenditure =US\$ {Contractor shall enter into the Study Period after approval of MIC on EIA / SIA reports}						
6,	Data Fee	US\$	(if data is a	vailable) (Payment v	vithin 30 days aft	er commencement of the			
7	Study Devied	Study Period)				Min Expanditure			
7,	Study Period (TEA Period)	- 2 years - G&G Study and Sei Interpretation	•			Min. Expenditure US\$			
				ave the option to be	ack-off after 2 ye	ears Study Period}			
8,	Signature Bonus	US (Payment within 30 d		ring into the Explora	tion Period.)				
9,	Exploration Period (Minimum Work Commitment and Expenditure)	3 years Year 1 - Seismic Ac Interpretation Year 2 Year 3 - post-well (or) to drill 2 (two) we	<u>Min. Expenditure</u> US\$ US\$ US\$						
		{Contrac	tor will have	the option to back-	Total off after 3 vears	Exploration Period}			
		1st Extension Period evaluation Year 5 -	To drill 1 (one) well	_ Total	Min. Expenditure US\$ US\$ US\$			
		{Contrac	tor will have	the option to back-	off after 2 years	1st Extension Period}			
		2nd Extension Period Year 6 - To drill 1 (c {Contra	one) well		U Period upon co	Min. Expenditure S\$ mmercial discovery}			
10,	Production Period	20 years from the da according to Petroleu				Development Plan (or)			
11,	Royalty	12.5% of Available P							
12,	Cost Recovery	Water Depth,	less than or e more than 2,0	equal to 2000 feet	60% 70%				
13,	Profit Split	Crude Oil							
	(Profit	Water Depth	:	2000 feet or less	more th	an 2,000 feet			
	Petroleum	BOPD	MOGE(%)	<u>CONT. (%)</u>	<u>MOGE(%)</u>	CONT. (%)			
	Allocation)	0 - 25,000	60	40	55	45			
		25,001 - 50,000	65	35	60	40			
		50,001 -100,000	75	25	65	35			
		100,001 - 150,000	80	20	75	25			
		above 150,000	85	15	80	20			
		Natural Gas							
		Water Depth 2000 feet or less more than 2,000 feet							
		MMCFD	<u>MOGE(%)</u>	<u>CONT. (%)</u>	<u>MOGE(%)</u>	<u>CONT. (%)</u>			
		0 - 300		40	55	45			
		301 - 600	60 70						
			70 80	30 20	65 75	35			
		601 - 900	80	20	75	25			
		above 900	90	10	80	20			

Performance Compensation Contract – PSC Onshore Block Deep

Sr	Particulars	Standard Terms and Conditions of Production Sharing Contract for Deep Water Offshore Blocks				
No.		·				
14,	Production Bonus	Crude OilUpon approval of Development Plan= 1.00 MMUS\$ 25,000 BOPD (for90 consecutive days production)= 2.00 MMUS\$ 50,000 BOPD (for 90 consecutive daysproduction)= 3.00 MMUS\$ 100,000 BOPD (for 90 consecutive days production)=4.00 MMUS\$ 150,000 BOPD (for 90 consecutive days production)= 5.00 MMUS\$200,000 BOPD (for 90 consecutive days production)= 10.00 MMUS\$Matural Gas= 1.00 MMUS\$ 150 MMCFD (for90 consecutive days production)= 2.00 MMUS\$ 300 MMCFD (for 90 consecutive days90 consecutive days production)= 2.00 MMUS\$ 300 MMCFD (for 90 consecutive days90 consecutive days production)= 5.00 MMUS\$ 150 MMCFD (for90 consecutive days production)= 2.00 MMUS\$ 300 MMCFD (for 90 consecutive days90 consecutive days production)= 4.0090 consecutive days production)= 5.00 MMUS\$ 900 MMCFD90 consecutive days production)= 10.00 MMUS\$				
15,	Domestic Requirement	20% of Crude Oil and 25% of Natural Gas of CONTRACTOR's share at 90% of Fair Market Values.				
16,	Training Fund	Exploration Period= 50,000 US\$ per Year.Production Period= 100,000 US\$ per Year.				
17,	Research and Development Fund	0.5% of CONTRACTOR's share of Profit Petroleum.				
18,	State Participation	Undivided Interest up to 20% after Commercial Discovery and up to 25% if the reserves is greater than 5 TCF Barrel Oil Equivalent.				
19,	Income Tax	25% on CONTRACTOR's Net Profit. (5 years Tax Holiday starting from the Production.)				
20,	Governing Law	Laws of the Republic of the Union of Myanmar.				
21,	Arbitration	UNCITRAL Arbitration Rules.				
22,	Sharing of Profits made from the sale or transfer of the shares in the Company formed under the contract	If the Company formed under the provisions of the Contract sell or transfer its Shares of the Company and if a Profit is being made, CONTRACTOR is liable to pay to the Government of the Republic of the Union of Myanmar the following tranches out of the Net Profit made on the sale or transfer of the shares of the Company, registered under the Contract:- If the amount of Net Profit is up to 100 MMUS\$ 40% - If the amount of Net Profit is between 100 MMUS\$ and 150 MMUS\$ 45% - If the amount of Net Profit is over 150 MMUS\$				
23,	EITI	50% MOGE and CONTRACTOR shall collaborate to implement the Extractive Industries				
		Transparency Initiative.				
24,	CSR	Contractor shall expedite the Corporate Social Responsibility (CSR) in the Contract Area as well as for the people of Myanmar in consultation with MOGE according to the Contractor's code of conduct.				

Sr. No.	Particulars	Standar		tions of Produ Nater Offshor	iction Sharing Contract e Blocks			
1,	Contract Area							
2,	Area of Block							
3,	Water Depth							
4,	Type of Contract	Production Sharing Contract (PSC)						
5,	Preparation Period (EIA/SIA/EMP)	- 6 months (after the signing of the Contract) - Contractor shall conduct Environmental Impact Assessment (EIA) and Social Impact Assessment (SIA) and shall submit the final report including executive summary and mitigation plan to MOGE for MIC approval. Min. Expenditure =US\$ {Contractor shall enter into the Study Period after approval of MIC on EIA / SIA reports}						
6,	Data Fee	US\$(Payment within	30 days after comme	ncement of the	e Study Period)			
7,	Study Period		ed	otion to back-	. US\$ off after 6 ~ 12 months Study			
8,	Signature Bonus	Period} US\$(Payment within	30 days after entering	a into the Expl	pration Period)			
9,	Exploration Period (Minimum Work Commitment and Expenditure)	- 3 years Year 1 - Seismic Ac Processing, Interpreta minimum 1 (one) well Year 3 - post- well (one) well (or) to drill minimum 2	quisition, ation Year 2 - drill evaluation & to drill 1	<u>,</u>	<u>Min. Expenditure</u> US\$ US\$ US\$			
		Year 1 to 3		Total	off after 3 years Exploration			
		Period} <u>1st Extension Period</u> prospect evaluation Y (one) well	Min. Expenditure US\$ US\$					
		{Contractor will have the option to back-off after 2 years 1st Extension Period}						
		{Contractor will hav	e the option to back	Total -off after 2 yea	ars 1st Extension Period}			
		<u>2nd Extension Period</u> Year 6 - To drill 1 (o	l <u>(1 year)</u> ne) well	-off after 2 yea	Min. Expenditure US\$			
		<u>2nd Extension Period</u> Year 6 - To drill 1 (o	l <u>(1 year)</u> ne) well	-off after 2 yea				
10,	Production Period	2nd Extension Period Year 6 - To drill 1 (o (Contra 20 years from the dat (or)	l (<u>1 year)</u> ne) well actor may enter into e of completion of dev	-off after 2 yea Production Po velopment in a	Min. Expenditure US\$			
10,	Royalty	2nd Extension Period Year 6 - To drill 1 (o {Contra 20 years from the dat (or) according to Petroleu 12.5% of Available Petroleu	I (1 year) ne) well actor may enter into e of completion of dev m (Crude Oil / Natura etroleum.	-off after 2 yea Production Production Productin Production Production Production Produc	Min. Expenditure US\$ eriod upon commercial discovery} ccordance with Development Plan greement, whichever is longer.			
		2nd Extension Period Year 6 - To drill 1 (o {Contra 20 years from the dat (or) according to Petroleu 12.5% of Available Petroleu	I (1 year) ne) well actor may enter into e of completion of dev m (Crude Oil / Natura etroleum. e Petroleum for water	-off after 2 yea Production Production Productina Productina Productina Productina Produ	Min. Expenditure			
<u>11,</u> 12,	Royalty Cost Recovery Profit Split	2nd Extension Period Year 6 - To drill 1 (o {Contra 20 years from the dat (or) according to Petroleu 12.5% of Available Petroleu 50% of all Available F	I (1 year) ne) well actor may enter into e of completion of dev m (Crude Oil / Natura etroleum. e Petroleum for water	-off after 2 yea Production Production Productina Productina Productina Productina Produ	Min. Expenditure			
<u>11,</u> 12,	Royalty Cost Recovery Profit Split (Profit Petroleum	2nd Extension Period Year 6 - To drill 1 (o {Contra 20 years from the dat (or) according to Petroleu 12.5% of Available Petroleu 50% of all Available F 60% of all Available F <u>Crude Oil</u> Water Depth	L(1 year) ne) well actor may enter into e of completion of dev m (Crude Oil / Natura etroleum. e Petroleum for water etroleum for water dev <u>600 feet or less</u> <u>MOGE(%)</u> <u>CONT(%)</u> 60	Production Productina Productina Productina Productina Productina Productina	Min. Expenditure			
<u>11,</u> 12,	Royalty Cost Recovery Profit Split (Profit Petroleum	2nd Extension Period Year 6 - To drill 1 (o {Contra 20 years from the dat (or) according to Petroleu 12.5% of Available Petroleu 50% of all Available Petroleu 50% of all Available Petroleu 60% of all Available Petroleu BOPD	(1 year) ne) well actor may enter into e of completion of development m (Crude Oil / Natura etroleum. e Petroleum for water Petroleum for water development <u>600 feet or less</u> <u>MOGE(%)</u> 60 40 65	Production Productina Productina Productina Productina Productina Productina	Min. Expenditure			
<u>11,</u> 12,	Royalty Cost Recovery Profit Split (Profit Petroleum	2nd Extension Period Year 6 - To drill 1 (o {Contra 20 years from the dat (or) according to Petroleu 12.5% of Available Pe 50% of all Available P 60% of all Available P 60% of all Available P 60% of all Available P Crude Oil Water Depth BOPD 0 - 25,000	I (1 year) ne) well actor may enter into e of completion of dev m (Crude Oil / Natura etroleum. Petroleum for water Petroleum for water de <u>600 feet or less</u> <u>MOGE(%)</u> <u>CONT(%)</u> 60 40 65 35 80	Production Parent in a elegation of the second sec	Min. Expenditure			
<u>11,</u> 12,	Royalty Cost Recovery Profit Split (Profit Petroleum	2nd Extension Period Year 6 - To drill 1 (o {Contra 20 years from the dat (or) according to Petroleu 12.5% of Available Pe 50% of all Available P 50% of all Available F <u>Crude Oil</u> Water Depth BOPD 0 - 25,000 25,001 - 50,000	I (1 year) ne) well actor may enter into e of completion of dev m (Crude Oil / Natura etroleum. e Petroleum for water etroleum for water de <u>600 feet or less</u> <u>MOGE(%)</u> <u>CONT(%)</u> 60 40 65 35 80 20 85	Production Productina Productina Productina Productina Productina Productina	Min. Expenditure eriod upon commercial discovery} ccordance with Development Plan agreement, whichever is longer. et or less h 600 feet <u>more than 600 feet</u> <u>CONT(%)</u> 40 35			
<u>11,</u> 12,	Royalty Cost Recovery Profit Split (Profit Petroleum	2nd Extension Period Year 6 - To drill 1 (o {Contra 20 years from the dat (or) according to Petroleu 12.5% of Available Petroleu 50% of all Available 60% of all Available F Crude Oil Water Depth BOPD 0 - 25,000 25,001 - 50,000 50,001 - 100,000	I (1 year) ne) well actor may enter into e of completion of dev m (Crude Oil / Natura etroleum. Petroleum for water Petroleum for water dev <u>600 feet or less</u> <u>MOGE(%)</u> <u>CONT(%)</u> 60 40 65 35 80 20	Production Productina Productina Productina Productina Productina Productina	Min. Expenditure eriod upon commercial discovery) ccordance with Development Plan greement, whichever is longer. et or less h 600 feet <u>more than 600 feet</u> <u>CONT(%)</u> 40 35 25			
<u>11,</u> 12,	Royalty Cost Recovery Profit Split (Profit Petroleum	2nd Extension Period Year 6 - To drill 1 (o Year 6 - To drill 1 (o 20 years from the dat (or) according to Petroleu 12.5% of Available Pe 50% of all Available Pe 60% of all Available F Crude Oil Water Depth BOPD 0 - 25,000 25,001 - 50,000 50,001 - 100,000 100,001 - 150,000	(<u>1 year</u>) ne) well actor may enter into e of completion of dev m (<u>Crude Oil / Natura</u> etroleum. e Petroleum for water <u>600 feet or less</u> <u>MOGE(%)</u> <u>60</u> 40 65 35 80 20 85 15 90	Production Parallel Production Parallel velopment in a il Gas) Sales A depth 600 fee pth more than MOGE(%) 60 65 75 80	Min. Expenditure eriod upon commercial discovery} ccordance with Development Plan greement, whichever is longer. et or less h 600 feet more than 600 feet CONT(%) 40 35 25 20			
<u>11,</u> 12,	Royalty Cost Recovery Profit Split (Profit Petroleum	2nd Extension Period Year 6 - To drill 1 (o Year 6 - To drill 1 (o 20 years from the dat (or) according to Petroleu 12.5% of Available Pe 50% of all Available Pe 60% of all Available F Crude Oil Water Depth BOPD 0 - 25,000 25,001 - 50,000 50,001 - 100,000 100,001 - 150,000 above 150,000	(<u>1 year</u>) ne) well actor may enter into e of completion of dev m (<u>Crude Oil / Natura</u> etroleum. e Petroleum for water <u>600 feet or less</u> <u>MOGE(%)</u> <u>60</u> 40 65 35 80 20 85 15 90	Production Parallel Production Parallel velopment in a il Gas) Sales A depth 600 fee pth more than MOGE(%) 60 65 75 80	Min. Expenditure eriod upon commercial discovery} ccordance with Development Plan greement, whichever is longer. et or less h 600 feet more than 600 feet CONT(%) 40 35 25 20			
<u>11,</u> 12,	Royalty Cost Recovery Profit Split (Profit Petroleum	Image: Contrast of the second stress of the secon	(1 year) ne) well actor may enter into e of completion of development e Petroleum. e Petroleum for water Petroleum for water development <u>600 feet or less</u> <u>MOGE(%)</u> 60 40 65 35 80 20 85 15 90 10 <u>600 feet or less</u> <u>MOGE(%)</u>	Production Parallel Production Parallel velopment in a il Gas) Sales A depth 600 fee pth more than MOGE(%) 60 65 75 80	Min. Expenditure eriod upon commercial discovery} ccordance with Development Plan greement, whichever is longer. et or less n 600 feet <u>more than 600 feet</u> <u>CONT(%)</u> 40 35 25 20 15			
<u>11,</u> 12,	Royalty Cost Recovery Profit Split (Profit Petroleum	Image: Contrast of the second stress of the secon	(1 year) ne) well actor may enter into e of completion of development m (Crude Oil / Natura etroleum. e Petroleum for water Petroleum for water development <u>600 feet or less</u> <u>MOGE(%)</u> CONT(%) 60 40 65 35 80 20 85 15 90 10 <u>600 feet or less</u> <u>MOGE(%)</u> 20 85 15 90 10 <u>600 feet or less</u> <u>MOGE(%)</u> <u>CONT(%)</u> 65	Production Parallel Production Parallel velopment in a depth 600 fee opth more than MOGE(%) 60 65 75 80 85	Min. Expenditure eriod upon commercial discovery} ccordance with Development Plan greement, whichever is longer. et or less n 600 feet <u>more than 600 feet</u> <u>CONT(%)</u> 40 35 25 20 15 <u>more than 600 feet</u>			
<u>11,</u> 12,	Royalty Cost Recovery Profit Split (Profit Petroleum	2nd Extension Period Year 6 - To drill 1 (o Year 6 - To drill 1 (o 20 years from the dat (or) according to Petroleu 12.5% of Available Pe 50% of all Available Pe 50% of all Available Pe 60% of all Available Pe 60% of all Available Pe 0 - 25,000 25,001 - 50,000 50,001 - 100,000 100,001 - 150,000 above 150,000 Natural Gas Water Depth MMCFD	(1 year) ne) well actor may enter into e of completion of development e percoleum. e Petroleum for water 2etroleum for water development <u>600 feet or less</u> <u>MOGE(%)</u> GONT(%) 60 40 65 35 80 20 85 15 90 10 <u>600 feet or less</u> <u>MOGE(%)</u> CONT(%)	Production Parent in a velopment in a depth 600 fee opth more than MOGE(%) 60 65 75 80 85 MOGE(%)	Min. Expenditure min. Expenditure min. Expenditure min. Expenditure more than for the presence Min. Expenditure more than for the presence CONT(%) 40 35 25 20 15 more than for feet CONT(%)			

Performance Compensation Contract – PSC Onshore Block shallow

Sr. No.	Particulars	Standard Terms and Conditions of Production Sharing Contract for Shallow Water Offshore Blocks						
-		15						
		above 900 90 90 10						
-								
Sr. No.	Particulars	Standard Terms and Conditions of Production Sharing Contract for Shallow Water Offshore Blocks						
14 ,	Production Bonus	Crude OilUpon approval of Development Plan= 1.00 MMUS\$ 25,000 BOPD (for90 consecutive days production)= 2.00 MMUS\$ 50,000 BOPD (for 90 consecutive daysproduction)= 3.00 MMUS\$ 100,000 BOPD (for 90 consecutive days production)=4.00 MMUS\$ 150,000 BOPD (for 90 consecutive days production)= 5.00 MMUS\$200,000 BOPD (for 90 consecutive days production)= 10.00 MMUS\$Natural GasUpon approval of Development Plan= 1.00 MMUS\$ 150 MMCFD (for 90 consecutive days production)= 3.00 MMUS\$ 600 MMCFD (for 90 consecutive days production)= 4.00 MMUS\$ 750 MMCFD (for 90 consecutive days production)= 4.00 MMUS\$ 750 MMCFD (for 90 consecutive days production)= 5.00 MMUS\$ 900MMCFD (for 90 consecutive days production)= 10.00 MMUS\$						
15 ,	Domestic Requirement	20% of Crude Oil and 25% of Natural Gas of CONTRACTOR's share at 90% of Fair Market Values.						
16 ,	Training Fund	Exploration Period = 50,000 US\$ per Year. Production Period = 100,000 US\$ per Year.						
17 ,	Research and Development Fund	0.5% of CONTRACTOR's share of Profit Petroleum.						
18 ,	State Participation	Undivided Interest up to 20% after Commercial Discovery and up to 25% if the reserves is greater than 5 TCF Barrel of Oil Equivalent.						
19 ,	Income Tax	25% on CONTRACTOR's Net Profit. (5 years Tax Holiday starting from the Production.)						
20	Governing Law	Laws of the Republic of the Union of Myanmar.						
21	Arbitration	UNCITRAL Arbitration Rules.						
22	Sharing of Profits made from the sale or transfer of the shares in the Company formed under the contract	If the Company formed under the provisions of the Contract sell or transfer its Shares of the Company and if a Profit is being made, CONTRACTOR is liable to pay to the Government of the Republic the Union of Myanmar the following tranches out of the Net Profit made on the sale or transfer of the shares of the Company, registered under the Contract:- If the amount of Net Profit is up to 100 MMUS\$ 40% If the amount of Net Profit is between 100 MMUS\$ and 150 MMUS\$ 45% If the amount of Net Profit is over 150 MMUS\$						
23	EITI	50% MOGE and CONTRACTOR shall collaborate to implement the Extractive Industries						
, 24 ,	CSR	Transparency Initiative. Contractor shall expedite the Corporate Social Responsibility (CSR) in the Contract Area as well as for the people of Myanmar in consultation with MOGE according to the Contractor's code of conduct.						

Appendix 13: Oil & gas transportation volume and tariff

<u>MGTC</u>

Date/month	Volume transported (Gas)	Unit	Tariff rates (USD/MMBTU)	Block	Company	Amount received (in million MMK)
29.4.2015	15,820	MMSCF	4.2552	M5, M6	MGTC	8,280.54
26.5.2015	17,515	MMSCF	4.2552	M5, M6	MGTC	7,501.98
26.6.2015	11,258	MMSCF	3.8175	M5, M6	MGTC	2,216.09
27.7.2015	18,122	MMSCF	3.8175	M5, M6	MGTC	10,406.86
28.8.2015	16,950	MMSCF	3.8175	M5, M6	MGTC	8,369.72
28.9.2015	17,515	MMSCF	3.4576	M5, M6	MGTC	2,492.02
26.10.2015	17,515	MMSCF	3.4576	M5, M6	MGTC	7,836.94
27.11.2015	16,950	MMSCF	3.4576	M5, M6	MGTC	8,060.85
21.12.2015	16,247	MMSCF	2.9644	M5, M6	MGTC	1,926.15
29.1.2016	16,452	MMSCF	2.9644	M5, M6	MGTC	6,199.89
25.2.2016	17,142	MMSCF	2.9644	M5, M6	MGTC	6,113.53
28.3.2016	19,160	MMSCF	2.6326	M5, M6	MGTC	2,463.73

<u>TPC</u>

Date/mont h	Volume transporte d (Gas)	Unit	Tariff rates (USD/MMBTU)	Block	Compan y	Amount received (in million MMK)
9.4.2015	9,476	MMSC F	3.948	M12,M13,M1 4,	TPC	7,221.16
11.5.2015	10,238	MMSC F	3.948	M12,M13,M1 4,	TPC	7,797.78
9.6.2015	6,573	MMSC F	3.5419	M12,M13,M1 4,	TPC	4,497.76
24.6.2015		MMSC F		M12,M13,M1 4,	TPC	3,782.71
6.7.2015	10,086	MMSC F	3.5419	M12,M13,M1 4,	TPC	7,368.09
10.8.2015	9,572	MMSC F	3.5419	M12,M13,M1 4,	TPC	7,397.40
9.9.2015	9,225	MMSC F	3.208	M12,M13,M1 4,	TPC	6,759.62
7.10.2015	9,129	MMSC F	3.208	M12,M13,M1 4,	TPC	6,226.49
11.11.2015	8,367	MMSC F	3.208	M12,M13,M1 4,	TPC	5,643.43
7.12.2015	7,476	MMSC F	2.7504	M12,M13,M1 4,	TPC	4,639.66
7.1.2016	6,852	MMSC F	2.7504	M12,M13,M1 4,	TPC	4,096.35
11.2.2016	7,172	MMSC F	2.7504	M12,M13,M1 4,	TPC	3,977.87
7.3.2016	7,054		2.4425	M12,M13,M1 4,	TPC	3,547.42

Date/month	Volume transported (Gas)	Unit	Tariff rates (USD/MMBTU)	Block	Company	Amount received (in million MMK)
15-Apr	3,344.98	MMSCF	3.9354	M9	ATL	
15-May	8,107.10	MMSCF	3.9354	M9	ATL	
15-Jun	7,615.67	MMSCF	3.9354	M9	ATL	
15-Jul	8,363.57	MMSCF	3.5644	M9	ATL	
15-Aug	8,352.14	MMSCF	3.5644	M9	ATL	
15-Sep	8,001.31	MMSCF	3.5644	M9	ATL	No payment in
15-Oct	7,315.65	MMSCF	3.056	M9	ATL	2015-2016 - Loan repayment period
15-Nov	7,423.56	MMSCF	3.056	M9	ATL	
15-Dec	7,210.42	MMSCF	3.056	M9	ATL	
16-Jan	7,311.90	MMSCF	2.7139	M9	ATL	
16-Feb	5,865.87	MMSCF	2.7139	M9	ATL	
16-Mar	5,118.73	MMSCF	2.7139	M9	ATL	

<u>ATL</u>

SEAGP

Date/month	Volume transported (Gas)	Unit	Tariff rates (USD/MMBTU)	Block	Company	Amount received (EUR)
15-Apr	12,154.43	MMSCF	2.895	A1,A8	SEAGP	
15-May	11,894.63	MMSCF	2.895	A1,A9	SEAGP	
15-Jun	13,265.44	MMSCF	2.895	A1,A10	SEAGP	
15-Jul	15,862.15	MMSCF	2.895	A1,A11	SEAGP	
15-Aug	16,416.45	MMSCF	2.895	A1,A12	SEAGP	
15-Sep	16,201.59	MMSCF	2.895	A1,A13	SEAGP	
15-Oct	16,587.67	MMSCF	2.895	A1,A14	SEAGP	4,065,905.70
15-Nov	16,333.80	MMSCF	2.895	A1,A15	SEAGP	
15-Dec	17,809.73	MMSCF	2.895	A1,A16	SEAGP	
16-Jan	17,353.96	MMSCF	2.7343	A1,A17	SEAGP	
16-Feb	14,735.22	MMSCF	2.7343	A1,A18	SEAGP	
16-Mar	14,231.50	MMSCF	2.7343	A1,A19	SEAGP	

Appendix 14: Detail of Submission of the Reporting templates by extractive companies

Oil and Gas companies

Oil and Gas companies for the reconciliation scope 2014-2015 and 2015-2016			Soft	Hard	Audited
		Company	сору	сору	Report
SOE	1	MOGE	Yes	Yes	Yes
	2	Petronas Carigali Hong Kong Ltd (PCML)	Yes	Yes	Yes
	3	Total	Yes	Yes	Yes
Operators in	4	Daewoo International Corporation	Yes	Yes	Yes
producing fields	5	PTTEP International Ltd.	Yes	Yes	Yes
	6	Goldpetrol Co Ltd	Yes	Yes	Yes
	7	MPRL E&P Pte Ltd	Yes	Yes	Yes
	8	Nippon Oil	No	No	No
	9	ONGC Videsh Ltd	Yes	Yes	Yes
Partners in the	10	Gail JJ India Ltd	Yes	No	Yes
producing fields	11	Korea Gas Corporation	Yes	Yes	No
	12	Unocal Myanmar Offshore Co., Ltd	Yes	Yes	Yes
	13	Petronas Carigali Myanmar Inc (PCMI)	Yes	Yes	Yes
	14	Geopetrol International Holding	Yes	Yes	No
	15	Jubilant Oil & Gas Pte.Ltd	No	No	No
	16	PTTEP South Asia Ltd	Yes	Yes	Yes
	17	IsTech Energy EP5 Pte	Yes	Yes	No
	18	Asia Orient International Ltd	No	No	No
Operators in	19	CNPC International Ltd	Yes	Yes	No
exploration phase	20	SNOG Pte Ltd	Yes	Yes	No
	21	Eni Myanmar BV	Yes	Yes	Yes
	22	Central Asia Oil and Gas (CAOG) Pte. Ltd	Yes	Yes	Yes
	23	Pacific Hunt Energy Corporation	Yes	Yes	Yes
	24	Bashneft International B.V	Yes	Yes	No
	25	Brunei National Petroleum Co	Yes	Yes	Yes
	26	Petrovietnam Exploration Production Corporation	No	No	No
	27	Oil India Ltd	No	No	No
	28	Ophir Myanmar Ltd	Yes	Yes	No
Operators awarded	29	Barlanga Myanmar Pte. Ltd.	Yes	Yes	Yes
O&G Blocks in 2014	30	Shell Myanmar Energy Pte.Ltd	Yes	Yes	No
and 2015 (in Study phase)	31	BG Exploration & Production Myanmar Pte. Ltd.	Yes	Yes	Yes
	32	Woodside Energy (Myanmar) Pte. Ltd.	Yes	Yes	No
	33	CFG Energy Pte.Ltd.	No	No	No

Oil and Gas companies for the 2015-2016	reconciliation scope 2014-2015 and	Soft	Hard	Audited
	Company	сору	сору	Report
34	Reliance Industries Ltd	No	No	No
35	Statoil Myanmar Pte. Ltd.	Yes	Yes	Yes
36	Tap Energy Pte. Ltd.	No	No	No

Oil and Gas transportation companies

	Oil and Gas Transportation companies for the reconciliation scope 2015-2016	Soft copy	Hard copy	Audited Report
1	Andaman Transportation Limited (ATL)	Yes	Yes	Yes
2	Moattama Gas Transportation Company (MGTC)	Yes	Yes	Yes
3	Taninthayi Pipeline Company (TPC)	Yes	Yes	Yes
4	South-East Asia Gas Pipeline Co (SEAGP)	Yes	Yes	Yes
5	South East Asia Crude Oil Pipeline Co, Ltd (SEACOP)	No	No	No

Gems and Jade companies

N°	Gems and Jade companies for the reconciliation scope 2015- 2016	Soft copy	Hard copy	Audited Report
1	Great Genesis Gems Co; Ltd. (*)	Yes	Yes	Yes
2	Sein Lom Taung Tan Gems Ltd. (*)	Yes	Yes	Yes
3	Wai Aung Gabar Gems Co; Ltd. (*)	Yes	Yes	Yes
4	Ayar Jade Co; Ltd.	Yes	Yes	Yes
5	Shwe Pyi Tha Gems Trading & Faceting	Yes	Yes	Yes
6	Kyaing International Gems (*)	Yes	Yes	Yes
7	Linn Lett Win Yadanar Gems <mark>(*)</mark>	Yes	Yes	Yes
8	Richest Gems Co;Ltd. (*)	Yes	Yes	Yes
9	Myat Yamon Gems Co;Ltd. (*)	Yes	Yes	Yes
10	Yadanar Taung Tann Gems	Yes	Yes	Yes
11	Khin Zaw Aung & Brothers Gems & Jewellery (*)	Yes	Yes	Yes
12	Yar Za Htar Ne Gems Co;Ltd. (*)	Yes	Yes	Yes
13	Kachin National Development	Yes	Yes	Yes
14	Myanmar Imperial Jade(Gems & Jewellery) (*)	Yes	Yes	Yes
15	Myo Nwe Gems & Jewellery	Yes	Yes	Yes
16	Shining Star Light Gems & Jewellery (*)	Yes	Yes	Yes
17	Khun Pa-Oh Gems & Jewellery	Yes	Yes	Yes
18	Kan Pwint Oo Gems & Jewellery	Yes	Yes	Yes
19	Green Comet Gems	Yes	Yes	Yes
20	Thi Raw Mani Gems & Jewellery (*)	Yes	Yes	Yes
21	Myanma Seinn Lei Aung Gems	Yes	Yes	Yes
22	Nay La Pwint Gems Co; Ltd. (*)	Yes	Yes	Yes
23	Myanmar Win Gate Gems & Jewellery Mining	Yes	Yes	Yes
24	Khaing Lon Gems Co;Ltd.	Yes	Yes	Yes
25	Chaow Brothers Gemstone	Yes	Yes	Yes
26	Kyay Lin	Yes	Yes	Yes
27	Jade Mountain Gems Co;Ltd. (*)	Yes	Yes	Yes
28	Phyo Thiha Kyaw Gems	Yes	Yes	Yes
29	Silver Elephant Gems	Yes	Yes	Yes
30	Yadanar Yaung Chi Gems Co;Ltd. (*)	Yes	Yes	Yes

N°	Gems and Jade companies for the reconciliation scope 2015- 2016	Soft copy	Hard copy	Audited Report
31	Myanmar Sithu Jewellery (*)	Yes	Yes	Yes
32	Pang Huke Duwa Co; Ltd.	Yes	Yes	Yes
33	Kyay Sin Phyu	Yes KYEI	Yes	Yes
34	SEIN THURA SAN GEMS COMPANY	Yes	Yes	Yes
35	Lucky Star	Yes	Yes	Yes
36	San Taw Win Gems & Jewellery	Yes	Yes	No
37	Yadanar Kaung Kin Gems & JewelleryCo; Ltd	Yes	Yes	Yes
38	Mega Stone Co;Ltd	Yes	Yes	No
39	Yadanar San Shwin Gems Co., Ltd	Yes	Yes	Yes
40	Golden Wallet Jewellery Co.,Ltd	Yes	Yes	Yes
41	SHWE BYAIN PHYU CO	Yes	Yes	Yes
42	NILAR YOMA TRADING	Yes	Yes	Yes
43	Myanma Gon Yi Gems & Jewellery	N/A		
44	Ayar Yadanar	Yes	Yes	Yes
45	Kaung Myat Thukha	Yes	Yes	Yes
46	Unity Gems Co;Ltd.	Yes	Yes	Yes
47	Thiha & Three Brothers Gems & Jewellery	Yes	Yes	Yes
48	Emerald Garden	Yes	Yes	Yes
49	Shwe Gaung Gaung Gems	Yes	Yes	Yes
50	Green Light Treasure Co.,Ltd	Yes	Yes	Yes
51	Xie Family Co.,Ltd (*)	Yes	Yes	Yes
52	Kaung Myat Thu Kha Co. Ltd	Yes	Yes	Yes

Audit report submitted after the deadline

Other minerals companies

N°	Company	Soft copy	Hard copy	Audited Report
1	San Na DiCo. Ltd.	Yes	Yes	No ¹
2	Myanmar CNMC Nickel Co; LTD (*)	Yes	Yes	Yes
3	Ruby Dragon Mining Co., Ltd.	Yes	Yes	Yes
4	Thein Than Mining Co.,Ltd.	Yes	Yes	No
5	Shwe Sapar Mining Co.,Ltd.	Yes	Yes	Yes
6	Cornerstone Resources Myanmar Co.	Yes	Yes	Yes
7	Myanmar Golden High Land Mining Co.,Ltd.	Yes	Yes	Yes
8	Win Myint Mo Industries Co.,Ltd. (*)	Yes	Yes	No ²
9	Ngwe Yi Pale Mining Co., Ltd (*)	Yes	Yes	Yes
10	Shwe Taung Mining Co., Ltd.	Yes	Yes	Yes
11	Tha Byu Mining Co.,Ltd (*)	Yes	Yes	Yes
12	Myanmar Golden Point Family Co.,Ltd	Yes	Yes	Yes
13	Myanmar Economic Corporation	Yes	Yes	Yes
14	Max Myanmar Co., Group. (*)	Yes	Yes	Yes
15	Than Taw Myat	Yes	Yes	Yes
16	Myanmar Yang Tse Copper Ltd (*)	Yes	Yes	Yes
17	Swan Min Htet Mining Co;Ltd	Yes	Yes	Yes
18	Sea Sun Mining Production & Marketing Co.,Ltd	Yes	Yes	Yes
19	Eastern Mining Co.,Ltd	Yes	Yes	Yes
20	National Prosperity Gold Production Group Ltd.	Yes	Yes	Yes
21	Shwe Moe YanCo., Ltd.	Yes	Yes	Yes
22	Eternal Mining Co., Ltd (*)	Yes	Yes	Yes
23	Geo Asia Industrial and Mining Co., Ltd.	Yes	Yes	Yes
24	Myanmar Pongpipat Co.,L td (*)	Yes	Yes	Yes
25	Delco Co.,Ltd (*)	Yes	Yes	Yes
26	Kayar Mine Production Co., Ltd	Yes	Yes	Yes
27	Ye Htut Kyaw Mining Co.,Ltd	Yes	Yes	Yes
28	A&A, Natural Resources Development Co,Lt d	Yes	Yes	Yes

Audit report submitted after the deadline

¹ No audited report because no production in this year
² Audit report is in process

						Cash Payments (In MMK)	
No.	Com pany	Beneficiary Identity	Beneficiary Location	date	Description of the projects (activities undertaken, beneficiaries, objectives)	Mandatory Social Responsibility	Voluntary Social Responsibility
Oil and Gas						-	6,605,861,484
1	Petron as Cariga li Hong Kong Ltd	N/C	N/C	N/C	N/C	-	513,979,086
		Ministry of Education	Kyaukpyu	N/C	Construction of Two New School Buildings at Inngyinar & Laldarbyin Villages in Gonechwein Village Tract	-	141,934,734
		10 Deserving Students	Rakhine State	N/C	Shwe Scholarship Program	-	19,577,205
		Ministry of Education	Kyaukpyu	N/C	Provision of Teaching Aids & School Furniture	-	11,084,870
		Ministry of Education	Sittwe / Rakhine State	N/C	Maintenance of School Buildings in Sittwe	-	56,647,865
		Ministry of Education	Kyaukpyu	N/C	Provision of Computer Training Courses at Gonechwein High School & Malakyun Affiliated Middle School	-	10,075,824
	Daew oo	Ministry of Education	Kyaukpyu	N/C	Construction of Fencing, Toilets & Water Wells at Inngyinar & Laldarbyin School Compounds	-	17,130,054
2	Intern ational	Ministry of Education	Ponnakyun / Rakhine State	N/C	Construction of New School Building at Aungphyubyin Village in Ponnakyun Township Maintenance of Donated Sub Rural Health Center	-	35,235,738
	Corpor ation	Ministry of Health	Kyaukpyu	N/C	Buildings at Ohmdaw, Kyaukpyauk & Kalartwin Villages	-	12,861,294
		Residents from Gonechwein & Malakyun Villages	Kyaukpyu	N/C	Establishment of Shwe Free Medicare Centers (Shwe Clinics) in Gonechwein & Malakyun Village	-	17,168,890
		Ministry of Health	Kyaukpyu District	N/C	Provision of Medical Equipment to Kyaukpyu & Yanbye Hospitals	-	36,658,719
		Residents from Rural Area of Kyaukpyu District	Kyaukpyu	N/C	Sponsorship of Auxiliary Midwives Training at Kyaukpyu Hospital	-	9,433,203
		Ministry of Health	Yanbye / Kyaukpyu District	N/C	Construction of Operation Theatre at Yanbye Hospital	-	73,414,517

Appendix 15: Breakdown of the social payments by beneficiary and by project

No.	Com pany	Beneficiary Identity	Beneficiary Location	date	Description of the projects (activities undertaken, beneficiaries, objectives)	Cash Payments	i (In MMK)
		Residents from Gonechwein & Malakyun Villages	Kyaukpyu	N/C	Construction of Earth Ponds & Water Wells	-	7,767,439
		Residents from Gonechwein Village	Kyaukpyu	N/C	Upgrading Interconnection Road at Gonechwein (Phase II - 0.80 km)	-	303,446,672
		Residents from Malakyun Village	Kyaukpyu	N/C	Upgrading Interconnection Road at Malakyun (Phase I - 0.64 km)	-	208,007,799
		Kyaukpyu Fire Brigade	Kyaukpyu	N/C	Construction of Fire Water Supply Facility in Kyaukpyu	-	54,078,430
		Local Residents from Kyaukpyu	Kyaukpyu	N/C	Maintenance of Seven Earth Drainage Channels	-	37,096,221
		Flood Victims from Ann Township	Ann / Kyaukpyu District	N/C	Emergency Aids to Flood Victims in Ann Township	-	11,078,728
3	Goldp etrol	Yenangyaung	Yenangyaung, Magway	N/C	N/C	-	73,904,925
3	Co Ltd	Chauk	Chauk, Magway	N/C	N/C	-	63,766,000
4	MPRL 4 E&P Pte Ltd	N/C	N/C	N/C	N/C	-	458,243,910
		Parasite Free School	-	61,172,647			
		(A) Higher Education ass	-	26,150,251			
		(B) High Vocational Diplo	-	209,140,830			
		(C) Undergraduate Overs	-	10,522,747			
	PTTE	(E) Technical Capacity B	uilding and Development program			-	17,240,176
_	P	(A) Infrastructure Improv	ement (Construcstion school building	, road improvemen	t, renovation monstery etc.)	-	181,897,926
5	Intern ational	(B) Utility Supply Improve	ement (Provision electricity, water sup	oply system etc.)		-	11,544,433
	Ltd.	· · ·	port village and school activities, eme	ergency relief etc.)		-	4,282,514
		Mobile Health check program	Operation area and Vicinity Yangor	n area and other ar	rea in Myanmar	-	7,341,452
		• • •	uilding and Development program			-	10,341,658
		• •	ement (Construcstion school building	•	it, renovation monstery etc.)	-	6,158,254
		(C) Miscellanueous (Sup	port village and school activities, eme	ergency relief etc.)		-	3,670,726
	ONGC	N/C	Ministry of Energy	August 2015	For Flood and Landslide Victims	-	3,000,000
6	Videsh Ltd	N/C	Bago Regional Government	August 2015	For Flood and Landslide Victims	-	3,500,000
_		N/C	Sagaing Regional Government	August 2015	For Flood and Landslide Victims	-	3,500,000
7	Unoca I	PACT INSTITUTE, INC.	Dry Zone region	6/22/2015	N/C	-	1,371,069,949
	Myan mar	PACT INSTITUTE, INC.	Dry Zone region	2/29/2016	N/C	-	483,985,206

No.	Com pany	Beneficiary Identity	Beneficiary Location	date	Description of the projects (activities undertaken, beneficiaries, objectives)	Cash Payments	s (In MMK)
	Offsho re Co., Ltd	PACT INSTITUTE, INC.	Dry Zone region	3/3/2016	N/C	-	1,147,560,675
		(A) Mobile Health check	program			-	10,826,194
		(A) Technical Capacity B	Building and Development program			-	8,617,641
		(A) Infrastructure Improv	ement (Construcstion school buildin	g, road improveme	nt, renovation monstery etc.)	-	1,590,648
		(B) Reforestation (abided	d by Land-Use permission)			-	211,679
	PTTE P	(A) Mobile Health check program	Operation area and Vicinity Yango	on area and other a	rea in Myanmar	-	12,847,541
8	South		Building and Development program			-	6,893,623
	Asia Ltd		nt, renovation monstery etc.)	-	3,058,938		
	Liu	(A) Mobile Health check program	-	41,530,592			
		(A) Technical Capacity B	Building and Development program			-	6,893,623
		(A) Infrastructure Improv	ement (Construcstion school buildin	g, road improveme	nt, renovation monstery etc.)	-	13,459,328
		(B) Miscellanueous (Sup	-	5,643,129			
9	Eni Myan mar BV	AVSI foundation		2015/12/09		-	61,292,557
	Centra I Asia Oil	Red Cross	Flood affected People	2015/08/12		-	611,788
10	and Gas Pte. Ltd	Farmers	Block-4 Area			-	90,522,890
11	Ophir Myan mar Ltd	N/C	N/C	N/C	N/C	-	169,326,914
12	Barlan ga Myan mar Pte. Ltd.	Red Cross	Flood affected People	2015/08/12	N/C	-	1,835,363
	Wood	University of Western	Australia	2015/07/21	Postgraduate Scholarship for Myanmar Nationals	<u>-</u>	63,335,000
13	side Energ	Australia Save the Children	Australia	2015/08/19	undertaking study in Australia Donation to Save the Children Australia for	_	24,471,506
	y Pte.				Myanmar Flood Appeal		, ,

No.	Com pany	Beneficiary Identity	Beneficiary Location	date	Description of the projects (activities undertaken, beneficiaries, objectives)	Cash Paymen	ts (In MMK)
	Ltd.	Save the Children	Australia	2015/11/21	Sponsorship Agreement with Save the Children Australia for Early Childhood Care and Development project through Myanmar Education Consortium	-	126,622,912
		Fauna and Flora International	UK	2015/12/31	Capacity building for Coastal Biodiversity Understanding, Mawdin Coast Partnership, Myanmar Phase I	-	221,598,050
Transp n	oortatio					-	4,792,665,160
		N/C	N/C	N/C	Management	-	486,602,360
		N/C	N/C	N/C	KBK OFFICE Running Costs	-	477,985,209
		N/C	N/C	N/C	Public health	-	484,458,154
		N/C	N/C	N/C	Community development and communication	-	162,211,811
		N/C	N/C	N/C	Education	-	213,887,189
	Moatta ma	N/C	N/C	N/C	Agriculture	-	136,496,223
	Gas	N/C	N/C	N/C	Veterinary	-	211,043,098
1	Trans	N/C	N/C	N/C	Infrastructure	-	360,694,737
	portati on	N/C	N/C	N/C	Tannitharyi Natural Reserve	-	39,949,733
	Comp any	N/C	N/C	N/C	CSR Yangon orphanages program & Yadanar Foster Home	-	517,230,175
		N/C	N/C	N/C	Blindness prevention program in central Myanmar	-	367,072,587
		N/C	N/C	N/C	HIV/AIDS program in Mandalay + Pakokku	-	795,323,938
		N/C	N/C	N/C	Other Support Programs + Stakeholder Engagement + Program Outcomes & Impact Assessment Survey (CDA Collaborative Learning Projects)	-	386,876,300
2	South -East Asia Gas Pipeli ne Co	N/C	N/C	N/C	N/C	N/C	152,833,646
Gems &Jad e						-	71,864,000
	Kachin	4,646	Maw Mau Layang Buga Hkalup Hpung	31.8.2016	N/C	-	200,000
1	Nation al	16	Hpakan	4.1.2015	N/C		600,000
	Devel	N/C	Maw Mau	29.1.2016	N/C		3,350,000
		· •					2,000,000

No.	Com pany	Beneficiary Identity	Beneficiary Location	date	Description of the projects (activities undertaken, beneficiaries, objectives)	Cash Paymen	ts (In MMK)
	opmen	N/C	Maw Mau (1)	29.1.2016	N/C	-	3,000,000
	t	3,972	Maw Mau Layang Buga Hkalup Hpung	29.1.2016	N/C	-	50,000,000
		N/C	Sawt Jar Road	28.1.2016	N/C	-	500,000
		25	Maw Wan	15.2.2016	N/C	-	200,000
		N/C	Maw Mau	15.2.2016	N/C	-	100,000
		N/C	Maw Mau Layang	3.9.2015	N/C	-	2,500,000
		N/C	Maw Mau	17.3.2016	N/C	-	700,000
		N/C	Phakan	2,016	N/C	-	300,000
		N/C	maw Mau	31.3.2016	N/C	-	500,000
		N/C	Chin State	13.9.2016	N/C	-	100,000
		N/C	Ka Li Chaung	5.5.2015	N/C	-	200,000
		N/C	Maw Mau	26.5.2016	N/C	-	500,000
		N/C	Ka La Kha	8.3.2016	N/C	-	300,000
		N/C	Pague	6.6.2016	N/C	-	2,000,000
		N/C	Seng Kywal Pre School	13.7.2016	N/C	-	239,000
2	Khun Pa-Oh Gems & Jewell ery	N/C	N/C	N/C	N/C	-	6,575,000
Other Minera						334,355,000	2,814,778,549
1	Ngwe Yi Pale Mining Co., Ltd	N/C	N/C	N/C	N/C	-	50,389,980
2	Myan mar Golde n Point Family Co.,Lt d	N/C	N/C	N/C	N/C	-	155,849,036
3	Than Taw	Local People	Civil Hospital Kyaukse District		The expansion of corrider road in the compound of	-	17,500,000

No.	Com pany	Beneficiary Identity	Beneficiary Location	date	Description of the projects (activities undertaken, beneficiaries, objectives)	Cash Payments (In MMK)
	Myat	People of mandalay	Nyaung Oo Township, Ngazun Tow Sinkku Township,	nship,	civil hospital(Portland cement 25 tons offering). (1.4.2015) Offering of rice for victims of	_	3,400,000
		region Kyaukse elephant festival for	mandalay Region		the flood disaster. (9.8.2015)		
		the year of 1377 Myanmar era	Kyaukse Township Yit kan village, myinttha	15.10.2015	N/C	-	5,000,000
		Local People	township, Kyaukse districts, Mandalay region	1.3.2016	Electricity installation Project (16.1.2016)	-	13,080,000
		N/C	Bawapin (Dawei)	30.04.2015		-	200,000
		N/C	Bawapin (Dawei)	31.05.2015		-	200,000
		N/C	Bawapin (Dawei)	30.06.2015		-	200,000
	Easter n 4 Mining	N/C	Bawapin (Dawei)	31.07.2015		-	200,000
		N/C	Bawapin (Dawei)	31.08.2015		-	200,000
4		N/C	Bawapin (Dawei)	30.09.2015	4 person teachers and 1 person doctor per 30,000 kyats and donate to Bawapin monestry 50,000	-	200,000
-	Co.,Lt	N/C	Bawapin (Dawei)	31.10.2015	kyats per month	-	200,000
	d	N/C	Bawapin (Dawei)	30.11.2015		-	200,000
		N/C	Bawapin (Dawei)	31.12.2015		-	200,000
		N/C	Bawapin (Dawei)	31.01.2016		-	200,000
		N/C	Bawapin (Dawei)	29.02.2016		-	200,000
		N/C	Bawapin (Dawei)	31.03.2016		-	200,000
		1	Yamethin Township	2/17/2016	Donation for small Concrete Bridge at Dama Parla Village	-	6,300,000
	Nation al	2	Yamethin Township	8/26/2015 2/16/2015,12/	Donation for small Concrete Bridge at Kan Yoe Gyi Village	-	2,500,000
5	Prosp erity Gold	3	Moedi Moemi Region	31/2015 3/22/2016,3/3 1/2016	Donation for Concrete Road at Shwe Mine Village	-	81,289,236
	Group	4	Pyin Ma Taw Village	10/7/2015, 1/14/2016	Donation for Pyin Ma Taw Village School Donation for Outstanding	-	2,000,000
		5	Yamethin Township	5/4/2015	Students at Yamenthin Township	-	500,000
		6	War Phyu Taung Village Group	5/7/2015	Donation for (5) Primary schools at War Phyu Taung Village Group	-	10,000,000

NO	Com pany	Beneficiary Identity	Beneficiary Location	date	Description of the projects (activities undertaken, beneficiaries, objectives)	Cash Payments	(In MMK)
	7	7	The Whole Myanmar	12/17/2015,12 /24/2015, 12/28/2015,1/ 1/2016, 1/5/2016,2/1/2 016 etc.	Donation for Ma Haw Thadar Philantrophic High School at Hle Guu Township Yangon	-	983,300,000
	8	8	Shwe Mine Village	30/11/2015,1/ 24/2016	Donation for Teachers at Shwe Mine Village Primary School	-	11,167,000
	ç	9	The Whole Myanmar	3/18/2016,2/1 7/2016	Donation for Mining Vocational Training School at Pyin Ma Taw Village	-	23,057,700
	1	10	Yay Tar Shay Township	3/18/2016	Donation for Education at Yay Tar Shay Township	-	5,000,000
	1	11	Kan Oo Village	3/26/2016 4/15/15,6/24/2	Donation for Education at Kan Oo Village.	-	1,000,000
	1	12	Shwe Mine Village	015, 7/28/2015,8/2 8/2015,1/11/2 016	Donation for Supply of Medical Equipments and Medicines at Shwe Mine Village Clinic	-	28,279,684
	1	13	Ngar Tae Su Village	6/26/2015	Donation for the Ngar Tae Su Village Administrative Office Construction	-	1,000,000
	1	14	The Whole Myanmar	4/24/2015,5/1 8/2015,5/25/2 015 6/30/2015 etc 5/18/2015,6/3	Donation for Jade Buddha Image Stupa at Myit Kyi Nar Township	-	185,000,000
	1	15	Myit Kyi Nar Township	0/2015,6/15/2 015 9/1/2015,2/11/ 2016	Donation for Two storey Dining Building at Moat Khoe Taung Manastery at Myit Kyi Nar Township	-	425,000,000
	1	16	Yamethin Township	6/17/2015	Donation for Dhamma School Training at Yamethin Township	-	12,000,000
	1	17	Ngar Tae Su Village	6/26/2015	Donation for Dhamma House at Ngar Tae Su Village	-	500,000
	1	18	Myaung Mya Township	7/28/2015	Donation for the world largest Bell Construction at Myaung Mya Township	-	250,000,000
	1	19	The Whole Myanmar	8/14/2015	Donation to Shwe Taung Gyi Buddha Association	-	100,000,000
	2	20	Wun Tho Township	04/03/2015,4/ 8/2015	Donation to Lawka Mar Ra Sein Pagoda at Wun Tho Township	-	26,020,500
	2	21	Sama Taung Monastery	7/3/2016	Donation to Sama Taung Monastery	-	3,500,000
	2	22	Pan Ta Pwint Taung Monastery	7/29/15	Donation to Pan ta Pwint Taung Monastery	-	2,000,000
	2	23	Shwe Mine Village	8/26/2015,10/ 112015 10/31/2015	Donation to Moedi Moemi Nga Gar Yone Pagoda at Shwe Mine Village	-	3,303,000

No.	Com pany	Beneficiary Identity	Beneficiary Location	date	Description of the projects (activities undertaken, beneficiaries, objectives)	Cash Payme	nts (In MMK)
		24	Pwint Phyu Township	5/8/2105	Donation for Flood Victims at Pwint Phyu Township	-	1,500,000
		25	Mandalay Region	7/6/2015	Donation to Mandalay Regional Government for Flood Victims	-	70,000,000
		26	Mandalay Region	2/24/2016	Donation for Food for Flood animals	-	2,500,000
	Ohuur	Education	WaPhu Taung , Kyaung Kone,Chaung Phyar Village , Yamethin Township	2015-2016	N/C	27,000,000	-
0	Shwe Moe	Health Care	·		N/C	9,600,000	-
6	YanCo	Road construction			N/C	29,910,000	-
	., Ltd.	Religious			N/C	5,890,000	-
		Social Expenditure		(2011 to 2016'March)	N/C	261,955,000	-
7	Eterna I	NIC		,	N/O		000 700 540
7	Mining Co., Ltd	N/C	N/C	N/C	N/C	-	266,783,513
	Myan mar						
8	Pongp ipat Co.,L td	N/C	N/C	N/C	N/C	-	43,658,900
9	Ye Htut Kyaw Mining Co.,Lt d		Mawchi & Loikaw	2015-2016	N/C	-	20,000,000
Total						334,355,000	14,619,524,193

Appendix 16: Extractive Revenues 2015-2016 disaggregated by revenue streams

Appendix 17: Extractive Revenues 2015-2016 disaggregated by company

Appendix 18: Reconciliation sheets by company

See excel sheets

Sr.	Operator	Block	Signing Date	Period	Remarks	
1	Nippon Oil	Share partner of Yetagun Project (PCML)				
2	Jubilant Oil and Gas	PSC I	28-5-2012	Initial	Share	
				Exploration	transferred to	
				Period	Parami	
					Energy	
3	Asia Orient	PSC E	14-6-2012	Initial	9-12-2017	
	International Co., Ltd			Exploration	Termination	
				Period	process	
4	Petro Vietnam	M 2	2-10-2008	Initial	Relinquished	
				Exploration	(30-9-2017)	
				Period		
5	Tap Oil	M 7	26-8-2015	Study Period	29-11-2017	
					Termination	
					process	
6	Reliance Industries	M 17 / M	31-3-2015	Study Period	Relinquished	
	Ltd	18			(31-1-2017)	
7	CFG	M 15	30-3-2015	Study Period	-	
8	Oil India Limited	M4 / YEB	4-12-2014	Study Period	Termination	
					(2-3-2017)	

Appendix 19: Situtaion of the Oil and Gas companies that did not submit Reporting Templates

Appendix 20: Bid criteria for the award of the Oil and Gas blocks

See excel sheets

Appendix 21: Participation of ME2 in the mining Joint Ventures

See excel sheets

Appendix 22: Gold in-kind debts of the Other Minerals companies due to ME2 as at 31 March 2016

No	Company Name	State/Region	Liabiltiy to Pay In-Kind(Gold) as at 31 March 2016 (in Tical)
1	A May Kyay Zuu	Kachin State	42.13
2	Thway Mi Thar Su	Kachin State	574.87
3	Shwe Chit Thu	Kachin State	16.81
4	Shin Bwe Yan Development	Kachin State	102.34
5	Wai Myint San Thar	Kachin State	64.34
6	Hein Naing Soe	Kachin State	81.81
7	Shwe Aung Mai	Kachin State	69.91
8	Shwe Tar Pain	Kachin State	160.26
9	Aung Thit Lwin	Kachin State	30.63
10	Shwe Win Htet	Kachin State	58.63
11	Yarnone Pyae	Kachin State	494.38
12	Khin Yadanar Aung	Kachin State	235.69
13	Pan Myat Marlar	Kachin State	8.00
14	Khant Nyar	Kachin State	48.00
15	Kan Kaung Thaw Padonmar	Kachin State	28.50
16	Htun Htun Aung	Kachin State	28.13
17	Shwe Htoo	Kachin State	26.81
18	Shwe Yadanar Soe	Kachin State	20.56
19	Shwe Pinlae Nat Tha Mee	Kachin State	25.31
20	Jar Shar Gaung	Kachin State	22.75
21	Swe Yadanar	Kachin State	80.81
22	Aung Hein Shain Phyo	Kachin State	74.88
23	Myanmar Shwe Yadanar	Kachin State	103.00
24	Lay Kyun Aung Lan	Kachin State	57.75
25	Latt Shawe Sin	Kachin State	45.88
26	A Sane Yaung Nal Myay	Kachin State	39.75
27	Shwe Tha Pyay Aung	Kachin State	10.44
28	Tain Nagar Na Kaung	Kachin State	28.13
29	Lab Moe Lyan	Kachin State	9.63
30	Shwe Lin Mar	Kachin State	10.28
31	Kayu Ainn	Kachin State	46.50
32	Chan Myay	Kachin State	23.25
33	So Pyay Aung	Kachin State	24.63
34	Htet Wai Phyo	Kachin State	32.81
35	Myaut Paing Thaya Pyu	Kachin State	5.75
36	Noah Thin Star	Kachin State	33.28
37	Sane Myat Mon	Kachin State	15.94
38	Yadanar Lal Myay	Kachin State	7.50
39	Shwe Win War	Kachin State	7.50
40	Shwe Mya Nandar	Kachin State	12.39
41	Thein Than Thu	Kachin State	22.75
42	Aung Myint San	Kachin State	44.31
43	Sun Lin	Kachin State	266.77
44	Mya Koe Thwel	Kachin State	24.00
45	Shwe Pyi Satkyar	Kachin State	7.00
46	Kyut Sane Kabar	Kachin State	4.00
47	Yadanar Sone Matt	Kachin State	14.00
48	Ayr Lat Yone	Kachin State	32.00

No	Company Name	State/Region	Liabiltiy to Pay In-Kind(Gold) as
49	Kabar Chay Lun	Kachin State	76.00
50	Shwe Kho Wyne	Kachin State	8.00
51	Aung Miun Thu	Kachin State	4.00
52	Kaung Myat Pyae Sone	Kachin State	13.38
53	Shwe Thite San	Kachin State	14.00
54	Moe Thut Kyal Min	Kachin State	8.44
55	Shwe Zabu	Kachin State	1.88
56	Shwe Kawar	Kachin State	14.00
57	Aung Nyal Oo	Kachin State	14.00
58	Thamotetayar Natthamee	Kachin State	95.63
59	Thahtut Sane	Kachin State	73.13
60	Thein Htat Hlan	Kachin State	103.50
61	Aung Pyal Won	Kachin State	55.25
62	Htat Kaung Kyaw	Kachin State	186.75
63	Htin Pawl Kyaw Kyar	Kachin State	219.44
64	Jade Lin	Kachin State	182.81
65	Twal San	Kachin State	29.31
66	Phyo Wai Thiri	Kachin State	79.13
67	Myanmar Nwel Win	Kachin State	34.94
68	Myanmar Aung Moe Hein	Kachin State	15.00
69	Myanmar Moe Thut Kyal	Kachin State	8.09
70	Myanmar Shwe Yadanar Hein	Kachin State	9.38
71	Myanmar San Taw Won	Kachin State	48.00
72	Ma Naw Yadanar	Kachin State	34.69
73	Shwe Yadanar Shwe	Kachin State	33.06
74	Myanmar Swanpakar	Kachin State	62.00
75	Shwe Moe Thun Aung	Kachin State	42.00
	Kachin-Total		4,690.60
1	Yadanar Chin Twin	Sagaing Region	375.22
2	Sein Htat Win	Sagaing Region	24.30
3	Mu Myit Phyar	Sagaing Region	62.72
4	Shwe Sin Kabar	Sagaing Region	20.72
5	Shwe Yaung Kaung Thaw	Sagaing Region	201.84
6	Ant Phal Kabar	Sagaing Region	115.86
7	Shwe Sin Hein	Sagaing Region	64.53
8	Myanmar Thaigi	Sagaing Region	28.32
9	Mandalay Mining	Sagaing Region	304.98
10	Shwe Mya Nandar	Sagaing Region	67.29
11	Moe Hein Htun	Sagaing Region	47.07
12	Shan Katoee	Sagaing Region	404.16
13	Htay Win Htun	Sagaing Region	268.27
14	Moe Kyo Lion	Sagaing Region	94.31
15	Kan Kaung chin Htar Wa Ya Ahar Man	Sagaing Region	64.63
16	Thalar Shwe Sin	Sagaing Region	190.20
17	Ka Nya Na Da wei	Sagaing Region	60.55
18	Sein Shwe War Na Di	Sagaing Region	250.91
19	Htar Nay Aung	Sagaing Region	142.56
20	Phyu War Yaung Shwe	Sagaing Region	89.47
21	Shwe Wa Ti	Sagaing Region	686.83
22	Shwe Zay Ti Sate	Sagaing Region	262.76
23	Shwe Nant Thar Aung	Sagaing Region	141.78
24	Shwe Lat Pan Thar	Sagaing Region	172.44
		0 0 0.0	

No	Company Name	State/Region	Liabiltiy to Pay In-Kind(Gold) as
25	Shwe Tat Hein	Sagaing Region	106.35
26	Yadanar Lal Myay	Sagaing Region	108.84
27	Lin Lei Sein	Sagaing Region	152.61
28	Win War Shwe Sin	Sagaing Region	176.75
29	Win Ayarwadi	Sagaing Region	207.81
30	Wine Myint Myat	Sagaing Region	35.00
31	That Htu Sein	Sagaing Region	130.93
32	Theingi Shwe Sin	Sagaing Region	36.23
33	Thar Lon	Sagaing Region	31.93
34	Hein Naing Soe	Sagaing Region	109.03
35	Shwe Pwar	Sagaing Region	105.49
36	Aung Zay Ya Tin Tun	Sagaing Region	23.93
37	Hein Yar Zar	Sagaing Region	110.05
38	Ah Kaung Sone Shwe	Sagaing Region	9.38
39	Tun Yan Naing	Sagaing Region	35.64
40	Hnin Yaung Myay	Sagaing Region	17.94
41	Shwe Win Tun Aung	Sagaing Region	193.23
42	Shwe Chin Twin	Sagaing Region	105.71
43	Shwe Tha Pyay Moe	Sagaing Region	26.92
44	Shwe Toe Tat Aung	Sagaing Region	19.16
45	Shwe Swe Tun	Sagaing Region	49.06
46	Shwe Tar Pain	Sagaing Region	41.98
40	Shwe Vint War Aung	Sagaing Region	31.17
47	Win and Pyae Phyo		188.97
40	Min and Fyae Filyo Min Win Soe	Sagaing Region	39.60
49 50		Sagaing Region	54.59
50	Shwe Ngu War Shwe	Sagaing Region	119.45
51	Shwe Sein Mya	Sagaing Region	
	Shwe Than Taung (North) Shwe Nwet Khan	Sagaing Region	81.72
53		Sagaing Region	13.44
54	Aung Myin San	Sagaing Region	129.49
55	Aung Thu Kha	Sagaing Region	53.40
56	Myanmar See Pwar Sat	Sagaing Region	20.62
57	Ayarwadi Myint Phyar	Sagaing Region	107.16
58	Shwe Pyae Shan	Sagaing Region	37.29
59	Shwe Pyae San Aung	Sagaing Region	12.44
	Sagaing-Total		6,865.03
1	Shwe Mya Nandar	Tha Pate Kyin Township	24.55
2	Sein Htee Nan	Tha Pate Kyin Township	65.13
3	Haung Tar	Tha Pate Kyin Township	18.59
4	Wai Yan Oo	Tha Pate Kyin Township	22.50
5	Aung Shwe Ngar	Tha Pate Kyin Township	13.13
6	Pyae Phyo Lin Khing	Tha Pate Kyin Township	26.00
7	Sein War Lin	Tha Pate Kyin Township	21.57
8	Shwe Thiha Myanmar	Tha Pate Kyin Township	10.39
	Tha Pate Kyin Tsp- Total		201.86
1	Nilar Hninse	Sint Kuu Township	202.50
2	San Win Mi Thar Su	Sint Kuu Township	45.00
3	Taw Naw Htoo	Sint Kuu Township	54.00
4	Yar Thet San	Sint Kuu Township	45.00
5	Theingi Aung	Sint Kuu Township	34.00
6	Aung Nan Tha Ya Phu	Sint Kuu Township	17.93
7	Sein Htay Shwe	Sint Kuu Township	45.00

No	Company Name	State/Region	Liabiltiy to Pay In-Kind(Gold) as
8	Shwe Sit The	Sint Kuu Township	10.30
9	Yadanar Myay	Sint Kuu Township	346.92
10	Silver Wave	Sint Kuu Township	29.98
	Sint Kuu Tsp -Total	· · ·	830.63
1	Yangon Kyal Ni	Shan State	32.00
2	Sein Myay Ah Pyi Pyi Sai Yar	Shan State	4.00
3	Aung Naing	Shan State	123.75
4	Seven Century	Shan State	23.13
5	Aung Sit Thway	Shan State	23.13
6	Shwe Kywal	Shan State	86.25
7	Htet Kaung Kyaw	Shan State	23.13
	Shan State- Total		315.39
	Sun Lin	Thar Si Township	26.88
	Thar Si Tsp- Total	•	26.88
1	Kaung Sat Mhu Lat Mhu	Ya Me Thin Township	68.85
2	July Moe	Ya Me Thin Township	40.43
3	Suu San Lay Lar	Ya Me Thin Township	44.63
4	Sein Htee Nan	Ya Me Thin Township	22.88
5	Taw Win Da Na	Ya Me Thin Township	74.72
6	Pan Myat Yarzar	Ya Me Thin Township	90.50
7	Pan Pwint	Ya Me Thin Township	86.94
8	Shwe Yaung Kaung Kin	Ya Me Thin Township	53.13
9	Shwe Ya Aung Pyae	Ya Me Thin Township	49.31
10	Win Myine	Ya Me Thin Township	25.88
11	Haung Ta Yaw Aung Myay	Ya Me Thin Township	8.93
12	Ya Ma Nya International	Ya Me Thin Township	60.47
13	Aye Nyein Mon	Ya Me Thin Township	92.34
14	Ah Myae Mhan	Ya Me Thin Township	29.55
14	Ya Me Thin Tsp - Total		748.56
1	Moe Lwin	Mon State	21.77
2	Pan Pwint	Mon State	22.50
3	Myanmar Htet Wai Yan	Mon State	35.98
4	Aye Mya Pyae Sone	Mon State	180.00
-	Mon State- Total		260.25
1	Chit Lin Myine	Kayin State	58.00
2	U Dan Thit	Kayin State	310.00
3	Mya Htay Kyawl Lin	Kayin State	38.00
4	Myat Ein Da Yay	Kayin State	1,276.14
5	Kyaw Hwal Moe	Kayin State	402.50
0	Kayin State - Total		2,084.64
1	Za Byu Yit	Bago Region	159.61
2	Khaing Shwe Nyine Aye	Bago Region	58.12
2	Yoe Ma Thit	Bago Region	39.77
4	Soe Yadanar Lin	Bago Region	52.50
5	Myanmar Bo Bo	Bago Region	9.38
6	Shwe Kyun Kyi	Bago Region	99.38
7	Shwe Kyin Thar	Bago Region	364.18
8	Khan War	Bago Region	102.01
9	Myat Ein Da Yay	Bago Region	331.88
9 10	Aung Myin Chan Thar	Bago Region	65.63
11	Mya Sein Yaung Kyun	Bago Region	8.75
11	Bago Division- Total		1,291.21
	Bayo Division- 10tal		1,291.21

No	Company Name	State/Region	Liabiltiy to Pay In-Kind(Gold) as
1	Shwe Phone Thit	Tanintharyi Region	48.83
2	Shwe Sin Taung	Tanintharyi Region	15.83
	Tanintharyi Division-Total		64.66
	Grand Total		17,379.71

Appendix 23: Persons contacted or involved in the 2015-2016 MEITI reconciliation

Persons involved

Moore Stephens LLP		
Tim Woodward	Partner	
Ben Toorabally	Head of Office / Mission Director	
Karim Lourimi	Senior Manager/Head of Mission	
Elyes Kooli	Audit Supervisor	
Sami Sakka	Audit Senior	
Hamdi Tayaa	Audit Senior	
Lisa Saw	Audit Senior	
Sub-contractors -		
Daw Cho Cho Toe	Local Consultant (sub-contractor)	
Daw Tin Myo Thu Zar	Local Consultant (sub-contractor)	

Persons contacted

MEITI National Coordintion Office (NCS) / MEITI Office (MoPF)		
U Soe Win	National Coordinator	
U Aung Khine	Deputy National Coordinator	
Daw Zin Mar Myaing	Programme Manager	
Daw Tar Yar Maung	Technical advisor	

Ministry of Electricity and Energy (MOEE)		
U Myo Myint Oo	Managing Director, MOGE	
U Than Htay Aung	MEITI-MSG Alternate / Expert (MoGE)	
Daw Kyi Kyi Pyone	Deputy Director, Finance	
Daw Nu Nu Yi	Deputy General Manager (Onshore Department)	
U Nay Aung	Manager (Offshore Department)	
Daw Myint Myint Khaing	Assistant Manager (Offshore Department)	
Daw Win Win Kyu	Deputy Director, Oil and Gas Planning Department	
Daw Su Su Soe	Assistant Director, Oil and Gas Planning Department	

Ministry of Natural Resource and Environmental Conservation (MONREC)		
U Win Htein	Deputy Chair of MEITI-MSG/Experts, Department of Mines	
U Khin Latt Gyi	Director General, Department of Mine	
U Kyaw Thet	MEITI-MSG / Deputy Director General, Department of Mines	
U Tun Tun Lwin	Director, Mining Enterprise 1	
Daw Ma Kyawt	Staff officer, Mining Enterprise 1	
U Aye Zaw	Director, Mining Enterprise 2	
U Ye Myo Min	Senior Engineer, Mining Enterprise 2	
Dr Ye Myint Swe	Director General, Department of Geological Survey and Mineral Explorer	
Dr. Zaw Linn Aung	Director, DGSE	
U Thein Tun	Assistant Director, Department of Mines	
Daw Soe Sandar Maung	Staff officer, Department of Mines	
U Myo Naing	Director, Myanmar Gems Enterprise	
U Minn Thu	Deputy Director, Myanmar Gems Enterprise	
U Hla Aung	Assistant Director, Myanmar Gems Enterprise	
Daw Kyu Kyu Win	Assistant Deputy Director, Myanmar Gem Enterprise	

Ministry of Natural Resource and Environmental Conservation (MONREC)		
U Htun Htun Zaw	Assistant Deputy Director, Myanmar Gem Enterprise	
U Myint Thu	General Manager, Myanmar Pearl Enterprise	
U Tay Zar Linn	Deputy General Manager, Myanmar Pearl Enterprise	
U Tin Htun	Director, Planning and Statistic Division, Forest Department	
U Win Naing	Deputy Director, Planning and Statistic Division, Forest Department	
Daw Aye Aye Nyein	Deputy Director, Finance Division, Forest Department	

Ministry of Planning and Fina	
U Maung Maung Win	Deputy Minister
DICA, Ministry of Planning an	nd Finance
U Aung Naing Oo	Director General, DICA
U San Myint	Deputy Director General, DICA
Central Statistic Organization	n, Ministry of Planning and Finance
Dr Wah Wah Maung	Acting Director General, Central Statistic Organization
Daw Khin Aye Mu	Deputy Director, Planning Department
Budget Department, Ministry	of Planning and Finance
U Aung Myat Kyaw	Director (SEE, Budget Department)
Daw Yee Yee Win	Deputy Director (SEE,Budget Department)
Daw Lwin Lwin Khaing	Deputy Director (MEITI office, Budget Department)
MEITI office, Budget Departm	ent, Ministry of Planning and Finance
Daw Khin Khin Lwin	Director (MEITI office, Budget Department)
U Sann Win	Deputy Director (MEITI office, Budget Department)
Daw Hnin Wai Aung	Assistant Director (MEITI office, Budget Department)
Daw Khin Pa Pa Khaing	Assistant Director (MEITI office, Budget Department)
Daw Thin Thin Aung	Staff Officer (MEITI office, Budget Department)
Daw Shwe Yee Win	Staff Officer (MEITI office, Budget Department)
Internal Revenue Department	t, Ministry of Planning and Finance
Daw Mya Mya Oo	Deputy Director General, IRD
U Nay Linn Soe	Director, IRD
Ma Ei Ni Tar	Staff Officer, IRD
Daw Min Min Khaing	Assistant Director, IRD
Treasury Department, MoPF	
Daw Ye Ye Khaing	Director (Treasury Department)
Daw Lwin Lwin Khaing	Deputy Director (Treasury

Customs Department, Ministry of Planning and Finance		
U Kyaw Htin	Director General, Custom Department	
U Maung Maung Htwe Swe	Director, Custom Department	
U Than Swe Tint	Assistant Director, Custom Department	
U Zaw Zaw	Staff Officer, Custom Department	

Auditor General Office	
Daw Naing Thet Oo	Director General
Daw San San Win	Deputy Director General
Daw Khaing Khaing Ag	Deputy Director General
Daw Htar Yee	Director
Daw Si Si Chain	Director
Daw Kyi Khin May	Deputy Director (Oil and Gas)
Daw Hla Than	Deputy Director (Natural Resources)
Daw Mary	Assistant Director
Daw Kywat Kywat Htun	Asssitant Director